

# CHVote System Specification

Version 2.1

Rolf Haenni, Reto E. Koenig, Philipp Locher, Eric Dubuis  
{rolf.haenni,reto.koenig,philipp.locher,eric.dubuis}@bfh.ch

January 31, 2019

Bern University of Applied Sciences  
CH-2501 Biel, Switzerland



Berner Fachhochschule  
Haute école spécialisée bernoise  
Bern University of Applied Sciences



# Revision History

<b>Revision</b>	<b>Date</b>	<b>Author(s)</b>	<b>Description</b>
0.1	14.07.2016	Rolf Haenni	Initial Draft.
0.2	11.10.2016	Rolf Haenni	Draft to present at meeting.
0.3	17.10.2016	Rolf Haenni, Reto E. Koenig	Vote casting and confirmation algorithms finished.
0.4	24.10.2016	Rolf Haenni, Reto E. Koenig	Update of vote casting and confirmation algorithms.
0.5	18.11.2016	Rolf Haenni, Philipp Locher	Mixing process finished.
0.6	25.11.2016	Rolf Haenni	String conversion introduced, tallying finished.
0.7	07.12.2016	Rolf Haenni	Section 5 finished.
0.8	17.12.2016	Rolf Haenni	Hashing algorithms and cryptographic parameters added.
0.9	10.01.2017	Rolf Haenni	Section 8 finished.
0.10	06.02.2017	Rolf Haenni	Security parameters finished.
0.11	21.02.2017	Rolf Haenni	Section 6 finished, reorganization of Section 7.
0.11	14.03.2017	Rolf Haenni	Section 7 finished.
0.12	21.03.2017	Rolf Haenni	Section 8 finished.
0.13	30.03.2017	Rolf Haenni	Minor corrections, Section 1 finished.
1.0	12.04.2017	Rolf Haenni	Minor corrections, Section 2 finished.
1.1	19.04.2017	Rolf Haenni	Conclusion added.
1.1.1	24.05.2017	Rolf Haenni	Parameter changes.
1.2	14.07.2017	Rolf Haenni	Major protocol revision, full sender privacy added to oblivious transfer.
1.2.1	14.09.2017	Rolf Haenni	Various minor corrections.
1.3	28.09.2017	Rolf Haenni	Description and algorithms for channel security added.
1.3.1	29.11.2017	Rolf Haenni	Optimization in Alg. 7.25.
1.3.2	6.12.2017	Rolf Haenni	Adjusted ballot proof generation and verification.
1.4	26.3.2018	Rolf Haenni	Proposals for improved usability in Section 9.2.
1.4.1	12.4.2018	Rolf Haenni	Recapitulation added to 9.2.
1.4.2	29.6.2018	Rolf Haenni	Two minor errors corrected.
2.0	31.8.2018	Rolf Haenni	Recommendations by external reviewers implemented.
2.1	31.1.2018	Rolf Haenni, Philipp Locher	Support for write-ins added.

# Contents

<b>Contents</b>	<b>3</b>
<b>I. Project Context</b>	<b>9</b>
<b>1. Introduction</b>	<b>10</b>
1.1. Principal Requirements . . . . .	11
1.2. Goal and Content of Document . . . . .	12
<b>2. Election Context</b>	<b>14</b>
2.1. General Election Procedure . . . . .	14
2.2. Election Use Cases . . . . .	16
2.2.1. Electorate . . . . .	16
2.2.2. Restricted Eligibility . . . . .	17
2.2.3. Type of Elections . . . . .	19
<b>II. Theoretical Background</b>	<b>22</b>
<b>3. Mathematical Preliminaries</b>	<b>23</b>
3.1. Notational Conventions . . . . .	23
3.2. Mathematical Groups . . . . .	24
3.2.1. The Multiplicative Group of Integers Modulo $p$ . . . . .	25
3.2.2. The Field of Integers Modulo $p$ . . . . .	25
<b>4. Type Conversion and Hash Algorithms</b>	<b>27</b>
4.1. Byte Arrays . . . . .	27
4.1.1. Converting Integers to Byte Arrays . . . . .	27
4.1.2. Converting Byte Arrays to Integers . . . . .	28
4.1.3. Converting UCS Strings to Byte Arrays . . . . .	29

4.2. Strings . . . . .	30
4.2.1. Converting Integers to Strings . . . . .	30
4.2.2. Converting Strings to Integers . . . . .	30
4.2.3. Converting Byte Arrays to Strings . . . . .	31
4.3. Hash Algorithms . . . . .	32
4.3.1. Hash Values of Integers and Strings . . . . .	32
4.3.2. Hash Values of Multiple Inputs . . . . .	32
<b>5. Cryptographic Primitives</b>	<b>35</b>
5.1. ElGamal Encryption . . . . .	35
5.1.1. Using a Single Key Pair . . . . .	35
5.1.2. Using a Shared Key Pair . . . . .	36
5.1.3. Using Multiple Key Pairs . . . . .	36
5.2. Pedersen Commitment . . . . .	37
5.3. Oblivious Transfer . . . . .	38
5.3.1. OT-Scheme by Chu and Tzeng . . . . .	38
5.3.2. Full Sender Privacy in the OT-Scheme by Chu and Tzeng . . . . .	39
5.3.3. Simultaneous Oblivious Transfers . . . . .	41
5.3.4. Oblivious Transfer of Long Messages . . . . .	42
5.4. Non-Interactive Preimage Proofs . . . . .	43
5.4.1. AND-Compositions . . . . .	44
5.4.2. OR-Compositions . . . . .	45
5.4.3. Combining AND- and OR-Compositions . . . . .	46
5.5. Wikström’s Shuffle Proof . . . . .	47
5.5.1. Preparatory Work . . . . .	48
5.5.2. Preimage Proof . . . . .	50
5.6. Schnorr Signatures . . . . .	51
5.7. Hybrid Encryption and Key-Encapsulation . . . . .	51
<b>III. Protocol Specification</b>	<b>53</b>
<b>6. General Protocol Design</b>	<b>54</b>
6.1. Parties and Communication Channels . . . . .	54

6.2.	Adversary Model and Trust Assumptions . . . . .	56
6.3.	System Parameters . . . . .	57
6.3.1.	Security Parameters . . . . .	57
6.3.2.	Election Parameters . . . . .	62
6.4.	Technical Preliminaries . . . . .	64
6.4.1.	Encoding of Votes and Counting Circles . . . . .	64
6.4.2.	Linking OT Queries to ElGamal Encryptions . . . . .	64
6.4.3.	Validity of Encrypted Votes . . . . .	65
6.4.4.	Voter Identification . . . . .	66
6.5.	Election Outcome . . . . .	67
<b>7.</b>	<b>Protocol Description</b>	<b>69</b>
7.1.	Pre-Election Phase . . . . .	70
7.1.1.	Election Preparation . . . . .	70
7.1.2.	Printing of Code Sheets . . . . .	70
7.1.3.	Key Generation . . . . .	71
7.2.	Election Phase . . . . .	73
7.2.1.	Candidate Selection . . . . .	73
7.2.2.	Vote Casting . . . . .	74
7.2.3.	Vote Confirmation . . . . .	74
7.3.	Post-Election Phase . . . . .	77
7.3.1.	Mixing . . . . .	77
7.3.2.	Decryption . . . . .	78
7.3.3.	Tallying . . . . .	79
7.4.	Channel Security . . . . .	80
<b>8.</b>	<b>Pseudo-Code Algorithms</b>	<b>83</b>
8.1.	General Algorithms . . . . .	84
8.2.	Pre-Election Phase . . . . .	87
8.3.	Election Phase . . . . .	96
8.4.	Post-Election Phase . . . . .	107
8.5.	Channel Security . . . . .	117

<b>9. Write-Ins</b>	<b>120</b>
9.1. General Protocol Design . . . . .	120
9.1.1. System Parameters . . . . .	121
9.1.2. Technical Preliminaries . . . . .	122
9.1.3. Election Outcome . . . . .	127
9.2. Protocol Description . . . . .	129
9.3. Pseudo-Code Algorithms . . . . .	130
9.3.1. General Algorithms . . . . .	131
9.3.2. Pre-Election Phase . . . . .	133
9.3.3. Election Phase . . . . .	136
9.3.4. Post-Election Phase . . . . .	145
<b>IV. System Specification</b>	<b>156</b>
<b>10. Security Levels and Parameters</b>	<b>157</b>
10.1. Recommended Length Parameters . . . . .	157
10.2. Recommended Group and Field Parameters . . . . .	158
10.2.1. Level 0 (Testing Only) . . . . .	159
10.2.2. Level 1 . . . . .	160
10.2.3. Level 2 . . . . .	161
10.2.4. Level 3 . . . . .	163
<b>11. Usability</b>	<b>165</b>
11.1. Alphabets and Code Lengths . . . . .	165
11.1.1. Voting and Confirmation Codes . . . . .	166
11.1.2. Verification and Finalization Codes . . . . .	167
11.2. Proposals for Improved Usability . . . . .	168
11.2.1. Approach 1: Using Bilinear Mappings . . . . .	169
11.2.2. Approach 2: Extending the Printing Authority . . . . .	171
11.2.3. Comparison of Methods . . . . .	173

<b>V. Conclusion</b>	<b>177</b>
<b>12. Conclusion</b>	<b>178</b>
12.1. Recapitulation of Achievements . . . . .	178
12.2. Open Problems and Future Work . . . . .	179
<b>Appendices</b>	<b>181</b>
<b>A. Major Protocol Changes</b>	<b>182</b>
A.1. From Version 1.4.2 to Version 2.0 . . . . .	182
A.2. From Version 2.0 to Version 2.1 . . . . .	186
<b>List of Symbols</b>	<b>191</b>
<b>List of Tables</b>	<b>196</b>
<b>List of Protocols</b>	<b>197</b>
<b>List of Algorithms</b>	<b>199</b>
<b>Bibliography</b>	<b>203</b>

## Special Thanks

Numerous people contributed to the creation of this document in different ways. In particular, we want to thank those who made the effort of looking closely at the technical details of this document and reported minor or major errors and problems. We list them here in alphabetical order:

- David Bernhard (Department of Computer Science, University of Bristol, UK)
- Guillaume Bozon (République et Canton de Genève, Switzerland)
- Véronique Cortier (LORIA, Vandœuvre lès Nancy, France)
- Yannick Denzer (Bern University of Applied Sciences, Switzerland)
- Benjamin Fankhauser (Bern University of Applied Sciences, Switzerland)
- Pierrick Gaudry (LORIA, Vandœuvre lès Nancy, France)
- Kevin Häni (Bern University of Applied Sciences, Switzerland)
- Thomas Haines (Polyas GmbH, Berlin, Germany)
- Thomas Hofer (République et Canton de Genève, Switzerland)
- Pascal Junod (Snap Inc., Switzerland)
- Marx Stampfli (Bern University of Applied Sciences, Switzerland)
- Tomasz Truderung (Polyas GmbH, Berlin, Germany)
- Mathieu Turuani (LORIA, Vandœuvre lès Nancy, France)
- Christophe Vigouroux (République et Canton de Genève, Switzerland)
- Bogdan Warinschi (Department of Computer Science, University of Bristol, UK)
- Christian Wenger (Bern University of Applied Sciences, Switzerland)

Part I.  
Project Context

# 1. Introduction

The State of Geneva is one of the worldwide pioneers in offering Internet elections to their citizens. The project, which was initiated in 2001, was one of first and most ambitious attempts in the world of developing an electronic voting procedure that allows the submission of votes over the Internet in referendums and elections. For this, a large number of technical, legal, and administrative problems had to be solved. Despite the complexity of these problems and the difficulties of finding appropriate solutions, first legally binding referendums had been conducted in 2003 in two suburbs of the City of Geneva. Referendums on cantonal and national levels followed in 2004 and 2005. In a popular referendum in 2009, a new constitutional provision on Internet voting had been approved by a 70.2% majority. At more or less the same time, Geneva started to host referendums and elections for other Swiss cantons. The main purpose of these collaborations was—and still is—to provide Internet voting to Swiss citizens living abroad.

While the Geneva Internet voting project continued to expand, concerns about possible vulnerabilities had been raised by security experts and scientists. There were two main points of criticism: the lack of transparency and verifiability and the *insecure platform problem* [50]. The concept of *verifiable elections* has been known in the scientific literature for quite some time [14], but the Geneva e-voting system—like most other e-voting systems in the world at that time—remained completely unverifiable. The awareness of the insecure platform problem was given from the beginning of the project [49], but so-called *code voting* approaches and other possible solutions were rejected due to usability concerns and legal problems [47].

In the cryptographic literature on remote electronic voting, a large amount of solutions have been proposed for both problems. One of the most interesting approaches, which solves the insecure platform problem by adding a verification step to the vote casting procedure, was implemented in the Norwegian Internet voting system and tested in legally binding municipal and county council elections in 2011 and 2013 [8, 28, 29, 53]. The Norwegian project was one of the first in the world that tried to achieve a maximum degree of transparency and verifiability from the very beginning of the project. Despite the fact that the project has been stopped in 2014 (mainly due to the lack of increase in turnout), it still serves as a model for future projects and second-generation systems.

As a response to the third report on *Vote électronique* by the Swiss Federal Council and the new requirements of the Swiss Federal Chancellery [46, 5], the State of Geneva decided to introduce a radical strategic change towards maximum transparency and full verifiability. For this, they invited leading scientific researchers and security experts to contribute to the development of their second-generation system, in particular by designing a cryptographic voting protocol that satisfies the requirements to the best possible degree. In this context, a collaboration contract between the State of Geneva and the Bern University of Applied

Sciences was signed in 2016. The goal of this collaboration is to lay the foundation for an entirely new system, which will be implemented from scratch.

As a first significant outcome of this collaboration, a scientific publication with a proposal for a cryptographic voting protocol was published in 2016 at the *12th International Joint Conference on Electronic Voting* [31]. The proposed approach is the basis for the specification presented in this document. Compared to the protocol as presented in the publication, the level of technical details in this document is considerably higher. By providing more background information and a broader coverage of relevant aspects, this text is also more self-contained and comprehensive than its predecessor.

The core of this document is a set of approximately 80 algorithms in pseudo-code, which are executed by the protocol parties during the election process. The presentation of these algorithms is sufficiently detailed for an experienced software developer to implement the protocol in a modern programming language.<sup>1</sup> Cryptographic libraries are only required for standard primitives such as hash algorithms, pseudo-random generators, and computations with large integers. For one important sub-task of the protocol—the mixing of the encrypted votes—a second scientific publication was published in 2017 at the *21th International Conference on Financial Cryptography* [32]. By facilitating the implementation of a complex cryptographic primitive by non-specialists, this paper created a useful link between the theory of cryptographic research and the practice of implementing cryptographic systems. The comprehensive specification of this document, which encompasses all technical details of a fully-featured cryptographic voting protocol, provides a similar, but much broader link between theory and practice.

## 1.1. Principal Requirements

In 2013, the introduction of the new legal ordinance by the Swiss Federal Chancellery, *Ordinance on Electronic Voting* (VEleS), created a new situation for the developers and providers of Internet voting systems in Switzerland [4, 5]. Several additional security requirements have been introduced, in particular requirements related to the aforementioned concept of verifiable elections. The legal ordinance proposes a two-step procedure for expanding the electorate allowed of using the electronic channel. A system that meets the requirements of the first expansion stage may serve up to 50% of the cantonal and 30% of the federal electorate, whereas a system that meets the requirements of the second (full) expansion stage may serve up to 100% of both the cantonal and the federal electorate. Current systems may serve up to 30% of the cantonal and 10% of the federal electorate [5, 6].

The cryptographic protocol presented in this document is designed to meet the security requirements of the full expansion stage. From a conceptual point of view, the most important requirements are the following:

- *End-to-End Encryption*: The voter’s intention is protected by strong encryption along the path from the voting client to the tally. To guarantee vote privacy even after decrypting the votes, a cryptographically secure anonymization method must be part of the post-election process.

---

<sup>1</sup>See <https://github.com/republique-et-canton-de-geneve/chvote-protocol-poc> for a complete proof of concept implementation in Java by a developer of the CHVote project.

- *Individual Verifiability*: After submitting an encrypted vote, the voter receives conclusive evidence that the vote has been cast and recorded as intended. This evidence enables the voter to exclude with high probability the possibility that the vote has been manipulated by a compromised voting client. According to [4, Paragraph 4.2.4], this is the proposed countermeasure against the insecure platform problem. The probability of detecting a compromised vote must be 99.9% or higher.
- *Universal Verifiability*: The correctness of the election result can be tested by independent verifiers. The verification includes checks that only votes cast by eligible voters have been tallied, that every eligible voter has voted at most once, and that every vote cast by an eligible voter has been tallied as recorded.
- *Distribution of Trust*: Several independent *control components* participate in the election process, for example by sharing the private decryption key or by performing individual anonymization steps. While single control components are not fully trusted, it is assumed that they are trustworthy as a group, i.e., that at least one of them will prevent or detect any type of attack or failure. The general goal of distributing trust in this way is to prevent single points of failures.

In this document, we call the control components *election authorities* (see Section 6.1). They are jointly responsible for generating the necessary elements of the implemented cast-as-intended mechanism. They also generate the public encryption key and use corresponding shares of the private key for the decryption. Finally, they are responsible for the anonymization process consisting of a series of cryptographic shuffles. By publishing corresponding cryptographic proofs, they demonstrate that the shuffle and decryption process has been conducted correctly. Checking these proof is part of the universal verification.

While verifiability and distributed trust are mandatory security measures at the full expansion stage, measures related to some other security aspects are not explicitly requested by the legal ordinance. For example, regarding the problem of vote buying and coercion, the legal ordinance only states that the risk must not be significantly higher compared to voting by postal mail [4, Paragraph 4.2.2]. Other problems of lower significance in the legal ordinance are the possibility of privacy attacks by malware on the voting client, the lack of long-term security of today’s cryptographic standards, or the difficulty of printing highly confidential information and sending them securely to the voters. We adopt corresponding assumptions in this document without questioning them.

## 1.2. Goal and Content of Document

The goal of this document is to provide a self-contained, comprehensive, and fully-detailed specification of a new cryptographic voting protocol for the future system of the State of Geneva. The document should therefore describe every relevant aspect and every necessary technical detail of the computations and communications performed by the participants during the protocol execution. To support the general understanding of the cryptographic protocol, the document should also accommodate the necessary mathematical and cryptographic background information. By providing this information to the maximal possible extent, we see this document as the ultimate companion for the developers in charge of implementing the future Internet voting system of the State of Geneva. It may also serve as

a manual for developers trying to implement an independent election verification software. The decision of making this document public will even enable implementations by third parties, for example by students trying to develop a clone of the Geneva system for scientific evaluations or to implement protocol extensions to achieve additional security properties. In any case, the target audience of this document are system designers, software developers, and cryptographic experts.

What is currently entirely missing in this document are proper definitions of the security properties and corresponding formal proofs that these properties hold in this protocol. An informal discussion of such properties is included in the predecessor document [31], but this is not sufficient from a cryptographic point of view. However, the development of proper security proofs, which is an explicit requirement of the legal ordinance, has been delegated to a separate project conducted by a group of internationally well-recognized cryptographers and e-voting researchers from the LORIA research center in Nancy (France) and from the University of Bristol (United Kingdom). The report of this sister project has been delivered to the State of Geneva on June 13, 2018 [15]. They also conducted a review of the specification and provided some recommendations for improvements. Their recommendations have been taken into account in Version 2.0 of this document. A detailed summary of the protocol changes from Version 1.4.2 to Version 2.0 is given in Section A.1

This document is divided into five parts. In Part I, we describe the general project context, the goal of this work and the purpose of this document (Chapter 1). We also give a first outline of the election procedure, an overview of the supported election types, and a discussion of the expected electorate size (Chapter 2). In Part II, we first introduce notational conventions and some basic mathematical concepts (Chapter 4). We also describe conversion methods for some basic data types and propose a general method for computing hash values of composed mathematical objects (Chapter 3). Finally, we summarize the cryptographic primitives used in the protocol (Chapter 5). In Part III, we first provide a comprehensive protocol description with detailed discussions of many relevant aspects (Chapter 6). This description is the core and the major contribution of this document. Further details about the necessary computations during a protocol execution are given in form of an exhaustive list of pseudo-code algorithms (Chapter 8). Looking at these algorithms is not mandatory for understanding the protocol and the general concepts of our approach, but for developers, they provide a useful link from the theory towards an actual implementation. The support of so-called write-ins requires some changes to the protocol and to some algorithms. This aspect of the topic is discussed separately (Chapter 9). In Part IV, we propose three security levels and corresponding system parameters, which we recommend to use in an actual implementation of the protocol (Chapter 10). Finally, in Part V, we summarize the main achievements and conclusions of this work and discuss some open problem and future work.

## 2. Election Context

The election context, for which the protocol presented in this document has been designed, is limited to the particular case of the direct democracy as implemented and practices in Switzerland. Up to four times a year, multiple referendums or multiple elections are held simultaneously on a single election day, sometimes on up to four different political levels (federal, cantonal, municipal, pastoral). In this document, we use “election” as a general term for referendums and elections and *election event* for an arbitrary combinations of such elections taking place simultaneously. Responsible for conducting an election event are the cantons, but the election results are published for each municipality. Note that two residents of the same municipality do not necessarily have the same rights to vote in a given election event. For example, some canton or municipalities accept votes from residents without a Swiss citizenship, provided that they have been living there long enough. Swiss citizens living abroad are not residents in a municipality, but they are still allowed to vote in federal or cantonal issues.

Since voting has a long tradition in Switzerland and is practiced by its citizens very often, providing efficient voting channels has always been an important consideration for election organizers to increase turnout and to reduce costs. For this reason, some cantons started to accept votes by postal mail in 1978, and later in 1994, postal voting for federal issues was introduced in all cantons. Today, voting by postal mail is the dominant voting channel, which is used by approximately 90% of the voters. Given the stability of the political system in Switzerland and the high reliability of most governmental authorities, concerns about manipulations when voting from a remote place are relatively low. Therefore, with the broad acceptance and availability of information and communications technologies today, moving towards an electronic voting channel seems to be the natural next step. This is one of the principal reasons for the Swiss government to support the introduction of Internet voting. The relatively slow pace of the introduction is a strategic decision to limit the security risks.

### 2.1. General Election Procedure

In the general setting of the CHVote system, voters submit their electronic vote using a regular web browser on their own computer. To circumvent the problem of malware attacks on these machines, some approaches suggest using an out-of-band channel as a trust anchor, over which additional information is transmitted securely to the voters. In the particular setting considered in this document, each voter receives a *voting card* from the election authorities by postal mail. Each voting card contains different *verification codes* for every voting option and a single *finalization code*. These codes are different for every voting card. An example of such a voting card is shown in Figure 2.1. As we will discuss below, the voting card also contains two authentication codes, which the voter must enter during vote

casting. Note that the length of all codes must be chosen carefully to meet the system’s security requirements (see Section 6.3.1).

Voting Card Nr. 3587			
<b>Question 1:</b> Etiam dictum sem pulvinar elit con vallis vehicula. Duis vitae purus ac tortor volut pat iaculis at sed mauris at tempor quam?	<b>Yes</b> A34C	<b>No</b> 18F5	<b>Blank</b> 76BC
<b>Question 2:</b> Donec at consectetur ex. Quisque fermentum ipsum sed est pharetra molestie. Sed at nisl malesuada ex mollis consequat?	<b>Yes</b> 91F3	<b>No</b> 71BD	<b>Blank</b> 034A
<b>Question 3:</b> Mauris rutrum tellus et lorem vehicula, quis ornare tortor vestibulum. In tempor, quam sit amet sodales sagittis, nib quam placerat?	<b>Yes</b> 774C	<b>No</b> CB4A	<b>Blank</b> 76F2
<b>Voting code:</b> eZ54-gr4B-3pAQ-Zh8q	<b>Confirmation code:</b> uw4M-QL91-jZ9N-nXA2	<b>Finalization code:</b> 87483172	

Figure 2.1.: Example of a voting card for an election event consisting of three referendums. Verification codes are printed as 4-digit numbers in hexadecimal notation, whereas the finalization code is printed as an 8-digit decimal number. The two authentication codes are printed as alphanumeric strings.

After submitting the ballot, verification codes for the chosen voting options are displayed by the voting application and voters are instructed to check if the displayed codes match with the codes printed on the voting card. Matching codes imply with high probability that a correct ballot has been submitted. This step—called *cast-as-intended verification*—is the proposed counter-measure against integrity attacks by malware on the voter’s insecure platform, but it obviously does not prevent privacy attacks. Nevertheless, as long as integrity attacks by malware are detectable with probability higher than 99.9%, the Swiss Federal Chancellery has approved this approach as a sufficient solution for conducting elections over the Internet [5, Paragraph 4.2.4]. To provide a guideline to system designers, a description of an example voting procedure based on verification codes is given in [3, Appendix 7]. The procedure proposed in this document follows the given guideline to a considerable degree.

In addition to the verification and finalization codes, voter’s are also supplied with two authentication codes called *voting code* and *confirmation code*. In the context of this document, we consider the case where authentication, verification, and finalization codes are all printed on the same voting card, but we do not rule out the possibility that some codes are printed on a separate paper. In addition to these codes, a voting card has a unique identifier. If  $N_E$  denotes the size of the electorate, the unique voting card identifier will simply be an integer  $i \in \{1, \dots, N_E\}$ , the same number that we will use to identify voters in the electorate (see Section 6.1).

In the Swiss context, since any form of vote updating is prohibited by election laws, voters cannot re-submit the ballot from a different platform in case of non-matching verification codes. From the voter’s perspective, the voting process is therefore an *all-or-nothing* procedure, which terminates with either a successfully submitted valid vote (success case) or an

abort (failure case). The procedure in the success case consists of five steps:

1. The voter selects the allowed number of voting options and enters the voting code.
2. The voting system<sup>1</sup> checks the voting code and returns the verification codes of the selected voting options for inspection.
3. The voter checks the correctness of the verification codes and enters the confirmation code.
4. The voting system checks the confirmation code and returns the finalization code for inspection.
5. The voter checks the correctness of the finalization code.

From the perspective of the voting system, votes are accepted after receiving the voter's confirmation in Step 4. From the voter's perspective, vote casting was successful after receiving correct verification codes in Step 3 and a correct finalization code in Step 5. In case of an incorrect or missing finalization code, the voter is instructed to trigger an investigation by contacting the election hotline. In any other failure case, voters are instructed to abort the process immediately and use postal mail as a backup voting channel.

## 2.2. Election Use Cases

The voting protocol presented in this document is designed to support election events consisting of  $t \geq 1$  simultaneous elections. Every election  $j \in \{1, \dots, t\}$  is modeled as an independent  $k_j$ -out-of- $n_j$  election with  $n_j \geq 2$  candidates, of which (exactly)  $0 < k_j < n_j$  can be selected by the voters. Note that we use *candidate* as a general term for all types of voting options, in a similar way as using *election* for various types of elections and referendums. Over all  $t$  elections,  $n = \sum_{j=1}^t n_j$  denotes the total number of candidates, whereas  $k = \sum_{j=1}^t k_j$  denotes the total number of candidates for voters to select, provided that they are eligible in every election of the election event. Furthermore,  $\mathbf{k} = (k_1, \dots, k_t)$  and  $\mathbf{n} = (n_1, \dots, n_t)$  denote corresponding vectors of values. Note that the constraints  $0 < k_j < n_j$  and  $t \geq 1$  imply  $0 < k < n$ , i.e., we explicitly exclude elections and election events in which voters are allowed to select zero or all candidates (at least  $k_j = n_j = 1$  and therefore  $k = n = t$  seems to be a plausible scenario, in which voters can only approve some given candidates, but this scenario is not relevant in the Swiss context). A single selected candidate is denoted by a value  $s \in \{1, \dots, n\}$ .

### 2.2.1. Electorate

In the political system in Switzerland, all votes submitted in an election event are tallied in so-called *counting circles*. In smaller municipalities, the counting circle is identical to the municipality itself, but larger cities may consist of multiple counting circles. For statistical reasons, the results of each counting circle must be published separately for elections on all four political levels, i.e., the final election results on federal, cantonal, communal, or pastoral

---

<sup>1</sup>Here we use *voting system* as a general term for all server-sider parties involved in the election phase of the protocol.

issues are obtained by summing of the results of all involved counting circles. Counting circles will typically consist of several hundred or several thousand eligible voters. Even in the largest counting circle, we expect not more than 100'000 voters. The total number of voters over all counting circles is denoted by  $N_E$ . This number will correspond to the number of eligible voters in a given canton, i.e., up to approximately 1'000'000 voters in the case of the largest canton of Zürich.

To comply with this setting, every submitted ballot will need to be assigned to a counting circle. Let  $w \geq 1$  denote the total number of counting circles in an election event, and  $w_i \in \{1, \dots, w\}$  the counting circle of voter  $i \in \{1, \dots, N_E\}$ , i.e.,  $w_i$  is the number that needs to be attached to a ballot submitted by voter  $i$ . All such values form a vector  $\mathbf{w} = (w_1, \dots, w_{N_E})$  of length  $N_E$ . By including the information about each voter's counting circle into the protocol specification, a single protocol instance will be sufficient to run all sorts of mixed election events on the level of the cantons, which by law are in charge of organizing and conducting elections in Switzerland. Regarding the number of counting circles in a canton, we expect an upper bound of  $w \leq 380$ . As we will see in Section 11.1.2, we limit the total number of candidates in an election event to  $n \leq 1678$ , which should be sufficient to cover all practically relevant combinations of simultaneous elections on all four political levels and for all municipalities of a given canton. Running a single protocol instance with exactly the same election parameters is also a desirable property from an organizational point of view, since it greatly facilitates the system setup in such a canton.

### 2.2.2. Restricted Eligibility

As stated earlier, we also have to take into account that voters may not be eligible in all  $t$  elections of an election event. Usually, voters from the same counting circle have the same voting rights, but voters from different counting circles may have very different voting rights. For example, if  $t_j \leq t$  elections belong to a municipality, which itself corresponds to a counting circle  $j \in \{1, \dots, w\}$ , then citizens not belonging to this municipality are not eligible in those  $t_j$  elections. Even within a counting circle, some citizen may have restricted voting rights in some exceptional cases, for example in municipalities in which immigrants are granted the right to vote on local issues, but not on cantonal or federal issues.

To take this into account, we set  $e_{ij} = 1$  if voter  $i \in \{1, \dots, N_E\}$  is eligible in election  $j \in \{1, \dots, t\}$  and  $e_{ij} = 0$  otherwise. These values define a Boolean matrix with  $N_E$  rows and  $t$  columns, the so-called *eligibility matrix*  $\mathbf{E} = (e_{ij})_{N_E \times t}$ , which must be specified prior to every election event by the election administrator. For voter  $i$ , the product  $k'_{ij} = e_{ij}k_j \in \{0, k_j\}$  denotes the number of allowed selections in election  $j$ , and  $k'_i = \sum_{j=1}^t k'_{ij}$  denotes the total number of allowed selections over all  $t$  elections of the given election event. The vector of all such values is denoted by  $\mathbf{k}' = (k'_1, \dots, k'_{N_E})$  and their maximum  $k_{\max} = \max_{i=1}^{N_E} k'_i$  is called *maximal ballot size*.

To illustrate this general situation, consider the following example with  $N_E = 8$  eligible voters,  $w = 2$  counting circles, and  $t = 9$  different 1-out-of-2 elections (which implies  $k = 9$  and  $n = 18$ ). Furthermore, assume that the first five voters belong to the first and the remaining three voters to the second counting circle. Election 1 and Election 2 are open for both counting circles, whereas Elections 3, 4, 5, and 6 are restricted to the first and Elections 7, 8, and 9 to the second counting circle. There are only three exceptions to this

general rule: Voter 1 and Voter 4 have no right to vote in Election 1 and Voter 7 has no voting right in Election 8. The situation in this example leads to the following values:

$$\mathbf{k} = \begin{pmatrix} 1 \\ 1 \\ 1 \\ 1 \\ 1 \\ 1 \\ 1 \\ 1 \\ 1 \end{pmatrix}, \mathbf{n} = \begin{pmatrix} 2 \\ 2 \\ 2 \\ 2 \\ 2 \\ 2 \\ 2 \\ 2 \\ 2 \end{pmatrix}, \mathbf{w} = \begin{pmatrix} 1 \\ 1 \\ 1 \\ 1 \\ 2 \\ 2 \\ 2 \\ 2 \\ 2 \end{pmatrix}, \mathbf{E} = \begin{pmatrix} 0 & 1 & 1 & 1 & 1 & 1 & 0 & 0 & 0 \\ 1 & 1 & 1 & 1 & 1 & 1 & 0 & 0 & 0 \\ 1 & 1 & 1 & 1 & 1 & 1 & 0 & 0 & 0 \\ 0 & 1 & 1 & 1 & 1 & 1 & 0 & 0 & 0 \\ 1 & 1 & 1 & 1 & 1 & 1 & 0 & 0 & 0 \\ 1 & 1 & 0 & 0 & 0 & 0 & 1 & 1 & 1 \\ 1 & 1 & 0 & 0 & 0 & 0 & 1 & 0 & 1 \\ 1 & 1 & 0 & 0 & 0 & 0 & 1 & 1 & 1 \end{pmatrix}, \mathbf{k}' = \begin{pmatrix} 5 \\ 6 \\ 6 \\ 5 \\ 6 \\ 5 \\ 4 \\ 5 \end{pmatrix}, k_{\max} = 6.$$

In the design of the protocol, we took into account that the members of a given counting circle have almost always identical voting rights and that the voting rights differ from voting circle to voting circle. This helps making the protocol sufficiently efficient even in the case of a large number of counting circles, all with their own local elections. In a nutshell, the optimization is about exploiting the sparseness of the eligibility matrix in such cases. As an approximation, we can use  $\sigma = k_{\max}/k$  as an indicator of the sparseness of  $\mathbf{E}$ . This value directly determines the running times of several critical algorithms in the protocol. In the example above, it is interesting to observe that already in a simple case with only two counting circles and  $k_i = 1$  in all elections, we get  $\sigma = 0.667$ . As a consequence, all affected algorithms will run approximately 30% faster by implementing corresponding optimizations.

In the case of a voter with a restricted eligibility within a counting circle (such as Voters 1, 4 and 7 in the example above), a privacy problem may occur during tallying if the voter's individual pattern of the eligibility matrix remains visible in the list of decrypted votes (see recommendation in [15, Section 10.6]). To diminish the magnitude of this problem, we propose to extend the ballots of such voters to the size of the ballots of the remaining voters from counting circle  $w_i$  with unrestricted voting rights. For this, we infer from  $\mathbf{w}$  and  $\mathbf{E}$  the *default eligibility matrix*  $\mathbf{E}^* = (e_{cj}^*)_{w \times t}$ . Each of its values  $e_{cj}^* \in \mathbb{B}$  represents the default eligibility of the members of counting circle  $c \in \{1, \dots, w\}$  in election  $j \in \{1, \dots, t\}$ . They can be computed by

$$e_{cj}^* = 1 - \prod_{i \in I_c} (1 - e_{ij}),$$

where  $I_c = \{i \in \{1, \dots, N_E\} : w_i = c\}$  denotes the set of indices of voters from the same counting circle. Note that this computation is equivalent to applying the logical-or operator to the values  $e_{ij}$  of all voters in  $I_c$ .

From  $\mathbf{E}^*$  we can infer the *default ballot size*  $k_c^* = \sum_{j=1}^t e_{cj}^* k_j$  of each counting circle  $c$ , which defines a vector  $\mathbf{k}^* = (k_1^*, \dots, k_w^*)$  of size  $w$ . In the example above with  $w = 2$ ,  $t = 9$ , and  $k_j = 1$ , we get

$$\mathbf{E}^* = \begin{pmatrix} 1 & 1 & 1 & 1 & 1 & 1 & 0 & 0 & 0 \\ 1 & 1 & 0 & 0 & 0 & 0 & 1 & 1 & 1 \end{pmatrix} \text{ and } \mathbf{k}^* = \begin{pmatrix} 6 \\ 5 \end{pmatrix}.$$

For voter  $i \in \{1, \dots, N_E\}$  with restricted eligibility, the default ballot size of the voter's counting circle  $w_i$  can be reached by adding  $k_{w_i}^* - k_i'$  *default votes* to the voter's ballot.

Therefore, computing the matrix  $\mathbf{E}^*$  will be necessary at some point in the protocol to determine the elections for which a given voter’s eligibility deviates from the default eligibility of the voter’s counting circle  $w_i$ . When this happens, we get  $e_{ij} = 0$  and  $e_{w_i,j}^* = 1$ , i.e., such cases can be detected by checking  $e_{ij} < e_{w_i,j}^*$  for all elections  $j \in \{1, \dots, t\}$ . This is the test that we use in Alg. 8.45 for toggling the inclusion of default votes. At tallying, the corresponding total amount of default votes needs to be subtracted from the final result. From a technical point of view, any of the  $n_j$  candidates of election  $j$  could serve as a *default candidate* in a default vote, but for solving the above-mentioned privacy problem, it is important to ensure that default candidates are unlikely to obtain zero votes from regular voters.<sup>2</sup> We assume that a Boolean vector  $\mathbf{u} = (u_1, \dots, u_n)$ ,  $u_j \in \mathbb{B}$ , specifying suitable default candidates is known to everyone. In Section 6.3.2 and section 6.5, we will give more details on how default candidates are defined and used in the protocol.

### 2.2.3. Type of Elections

In the elections that we consider, eligible voters must always select exactly  $k$  different candidates from a list of  $n$  candidates.<sup>3</sup> At first glance, such  $k$ -out-of- $n$  elections may seem too restrictive to cover all necessary election use cases in the given context, but they are actually flexible enough to support more general election types, for example elections with the option of submitting blank votes. In general, it is possible to substitute any  $(k_{\min}, k_{\max})$ -out-of- $n$  election, in which voters are allowed to select between  $k_{\min}$  and  $k_{\max}$  different candidates from the candidate list, by an equivalent  $k'$ -out-of- $n'$  election for  $k' = k_{\max}$  and  $n' = n + b$ , where  $b = k_{\max} - k_{\min}$  denotes the number of artificial *blank candidates*, which need to be added to the candidate list. An important special case of this augmented setting arises for  $k_{\min} = 0$ , in which a completely blank ballot is possible by selecting all  $b = k_{\max}$  blank candidates.

In another generalization of basic  $k$ -out-of- $n$  elections, voters are allowed to give up to  $c \leq k$  votes to the same candidate. This is called *cumulation*. In the most flexible case of cumulation, the  $k$  votes can be distributed among the  $n$  candidates in an arbitrary manner. This case can be handled by increasing the size of the candidate list from  $n$  to  $n' = cn$ , i.e., each candidate obtains  $c$  distinct entries in the extended candidate list. This leads to an equivalent  $k$ -out-of- $n'$  election, in which voters may select the same candidate up to  $c$  times by selecting all its entries in the extended list. At the end of the election, an additional accumulation step is necessary to determine the exact number of votes of a given candidate from the final tally. By combining this technique of handling cumulations with the above way of handling blank votes, we obtain  $k'$ -out-of- $n'$  elections with  $k' = k_{\max}$  and  $n' = cn + b$ .

In Table 2.1 we give a non-exhaustive list of some common election types with corresponding election parameters to handle blank votes and cumulations as explained above. In this list, we assume that blank votes are always allowed up to the maximal possible number (which implies  $k' = k$ ). The last two entries in the list, which describe the case of party-list elections, are thought to cover elections of the Swiss National Council. This particular election type can be understood as two independent elections in parallel, one 1-out-of- $n_p$  party election and one cumulative  $k$ -out-of- $n_c$  candidate election, where  $n_p$  and  $n_c$  denote the number of

<sup>2</sup>In Section 9.1.1, we exclude write-in candidates from serving as default candidates.

<sup>3</sup>In this subsection, we ignore the question of counting circles and voters with restricted eligibility.

parties and candidates, respectively. Cumulation is usually restricted to maximal  $c = 2$  votes per candidate. Blank votes are allowed for both the party and the candidate election.

In a special case of such a party-list elections, a completely blank candidate ballot is prohibited together with a (non-blank) party vote. This case can be handled by introducing two *blank parties* instead of one, one for a blank party vote with at least one non-blank candidate vote and one for an entirely blank vote, and by reducing the number of blank candidates from  $b = k$  to  $b = k - 1$ . If an entirely blank vote is selected, candidate votes are discarded in the final tally. In this way, all possible combinations of selected parties and candidates lead to a valid vote.

Election Type	$k = k'$	$n$	$b$	$c$	$n'$
Referendum, popular initiative, direct counter-proposal	1	2	1	1	3
Deciding question	1	2	1	1	3
Single non-transferable vote	1	$n$	1	1	$n + 1$
Multiple non-transferable vote	$k$	$n$	$k$	1	$n + k$
Approval voting	$n$	$n$	$n$	1	$2n$
Cumulative voting	$k$	$n$	$k$	$c$	$cn + k$
Party-list election	$(1, k)$	$(n_p, n_c)$	$(1, k)$	$(1, 2)$	$(n_p + 1, 2n_c + k)$
Special party-list election	$(1, k)$	$(n_p, n_c)$	$(2, k - 1)$	$(1, 2)$	$(n_p + 2, 2n_c + k - 1)$

Table 2.1.: Election parameters for common types of elections. Party-list elections (second last line) and party-list elections with a special rule (last line) are modeled as two independent elections in parallel, one for the parties and one for the candidates.

An additional complication arises by allowing a distinction between vote abstentions and voting for blank candidates. For  $k = 1$ , the problem is solved by introducing an additional *abstention candidate* to the list of candidates. For  $k > 1$ , we see the following two simple solutions (which degenerate into each other for  $k = 1$ ):

- One additional abstention candidate: if one of the selections is the abstention candidate, then the whole ballot is considered as an abstention vote, i.e., all other selections are discarded.
- $k$  additional abstention candidates: if all abstention candidates are selected, then the whole ballot is considered as an abstention vote, otherwise votes for abstention candidates are counted as blank votes.

For keeping  $n'$  as small as possible, we generally recommend the first of the two proposals with a single additional abstention candidate. Note that in the case of party-list elections, adding a single *abstention party* to the list of parties is sufficient. If selected, votes for candidates will be discarded in the tally.

Even in the largest possible use case in the context of elections in Switzerland, we expect  $k$  to be less than 100 and  $n'$  to be less than 1000 for a single election. Since multiple complex elections are rarely combined in a single election event, we expect the accumulations of these values over all elections to be less than 150 for  $k = \sum_{j=1}^t k_j$  and less than 1500 for

$n' = \sum_{j=1}^t n'_j$ . This estimation of the largest possible list of candidates is consistent with the supported number of candidates  $n_{\max} = 1678$  (see Section 11.1.2).

Part II.

## Theoretical Background

## 3. Mathematical Preliminaries

### 3.1. Notational Conventions

As a general rule, we use upper-case Latin or Greek letters for sets and lower-case Latin or Greek letters for their elements, for example  $X = \{x_1, \dots, x_n\}$ . For composed sets or subsets of composed sets, we use calligraphic upper-case Latin letters, for example  $\mathcal{X} \subseteq X \times Y \times Z$  for the set or a subset of triples  $(x, y, z)$ .  $|X|$  denotes the cardinality of a finite set  $X$ . For general tuples, we use lower-case Latin or Greek letters in normal font, for example  $t = (x, y, z)$  for triples from  $X \times Y \times Z$ .

For sequences (arrays, lists, strings), we use upper-case Latin letters and indices starting from 0, for example  $S = \langle s_0, \dots, s_{n-1} \rangle \in A^*$  for a string of characters  $s_i \in A$ , where  $A$  is a given alphabet. We write  $|S| = n$  for the length of  $S$  and use standard array notation  $S[i] = s_i$  for selecting the element at index  $i \in \{0, \dots, n-1\}$ .  $S_1 \parallel S_2$  denotes the concatenation of two sequences. For truncating a sequence  $S$  of length  $n$  to the first  $m \leq n$  elements, and for skipping the first  $m$  elements from  $S$ , we write

$$\begin{aligned} \text{Truncate}(S, m) &= \langle S[0], \dots, S[m-1] \rangle, \\ \text{Skip}(S, m) &= \langle S[m], \dots, S[n-1] \rangle, \end{aligned}$$

respectively. Clearly,  $S = \text{Truncate}(S, m) \parallel \text{Skip}(S, m)$  holds for all  $0 \leq m \leq n$ .

For vectors, we use lower-case Latin letters in bold font, for example  $\mathbf{x} = (x_1, \dots, x_n) \in X^n$  for a vector of length  $n = |\mathbf{x}|$ . If  $I = \{i_1, \dots, i_k\}$  is a set of indices  $1 \leq i_1 < \dots < i_k \leq n$  in ascending order, then we write  $\mathbf{x}_I = (x_{i_1}, \dots, x_{i_k})$  for the vector of length  $k$  that results from selecting the values  $x_{i_j}$  from  $\mathbf{x}$  with an index  $i_j \in I$ . Clearly, the size  $k = |\mathbf{x}_I|$  of the resulting vector is smaller than or equal to  $n = |\mathbf{x}|$ .

For two-dimensional (or higher-dimensional) matrices, we use upper-case Latin letters in bold font, for example

$$\mathbf{X} = \begin{pmatrix} x_{1,1} & \cdots & x_{1,n} \\ \vdots & \ddots & \vdots \\ x_{m,1} & \cdots & x_{m,n} \end{pmatrix} \in X^{m \times n}$$

for an  $m$ -by- $n$  matrix of values  $x_{ij} \in X$ . We use  $\mathbf{X} = (x_{ij})_{m \times n} \in X^{mn}$  as a shortcut notation. Similarly,  $\mathbf{X} = (x_{ijk})_{m \times n \times r} \in X^{m \times n \times r}$  is a shortcut notation for a three-dimensional  $m$ -by- $n$ -by- $r$  matrix of values  $x_{ijk} \in X$ . For a two-dimensional vector  $\mathbf{X} = (x_{ij})_{m \times n}$ , we write  $\mathbf{x}_i \leftarrow \text{GetRow}(\mathbf{X}, i)$  for selecting the  $i$ -th row vector  $\mathbf{x}_i = (x_{i,1}, \dots, x_{i,n})$  and  $\mathbf{x}_j \leftarrow \text{GetCol}(\mathbf{X}, j)$  for selecting the  $j$ -th column vector  $\mathbf{x}_j = (x_{1,j}, \dots, x_{m,j})$  of  $\mathbf{X}$ . Similarly, for a three-dimensional vector  $\mathbf{X} = (x_{ijk})_{m \times n \times r}$ , we write  $\mathbf{X}_i \leftarrow \text{GetRow}(\mathbf{X}, i)$  for selecting the  $i$ -th row matrix,  $\mathbf{X}_j \leftarrow \text{GetCol}(\mathbf{X}, j)$  for selecting the  $j$ -th column matrix, and  $\mathbf{X}_k \leftarrow \text{GetPlane}(\mathbf{X}, k)$  for selecting the  $k$ -th plane matrix of  $\mathbf{X}$ .

The set of integers is denoted by  $\mathbb{Z} = \{\dots, -2, -1, 0, 1, 2, \dots\}$ , the set of natural numbers by  $\mathbb{N} = \{0, 1, 2, \dots\}$ , and the set of positive natural numbers by  $\mathbb{N}^+ = \{1, 2, \dots\}$ . The set of the  $n$  smallest natural numbers is denoted by  $\mathbb{Z}_n = \{0, \dots, n-1\}$ , where  $\mathbb{B} = \{0, 1\} = \mathbb{Z}_2$  denotes the special case of the Boolean domain. The set of all prime numbers is denoted by  $\mathbb{P}$ . A prime number  $p = 2q + 1 \in \mathbb{P}$  is called *safe prime*, if  $q \in \mathbb{P}$ , and the set of all safe primes is denoted by  $\mathbb{S}$ .

For an integer  $x \in \mathbb{Z}$ , we write  $\text{abs}(x)$  for the absolute value of  $x$  and  $\|x\| = \lfloor \log_2(\text{abs}(x)) \rfloor + 1$  for the *bit length* of  $x \neq 0$  (let  $\|0\| = 0$  by definition). The set of all natural numbers of a given bit length  $l \geq 1$  is denoted by  $\mathbb{Z}_{[l]} = \{x \in \mathbb{N} : \|x\| = l\} = \mathbb{Z}_{2^l} \setminus \mathbb{Z}_{2^{l-1}}$  and the cardinality of this set is  $|\mathbb{Z}_{[l]}| = 2^{l-1}$ . For example,  $\mathbb{Z}_{[3]} = \{4, 5, 6, 7\}$  has cardinality  $2^{3-1} = 4$ . Similarly, we write  $\mathbb{P}_{[l]} = \mathbb{P} \cap \mathbb{Z}_{[l]}$  and  $\mathbb{S}_{[l]} = \mathbb{S} \cap \mathbb{Z}_{[l]}$  for corresponding sets of prime numbers and safe primes, respectively.

To denote mathematical functions, we generally use one italic or multiple non-italic lower-case Latin letters, for example  $f(x)$  or  $\text{gcd}(x, y)$ . For algorithms, we use single or multiple words starting with an upper-case letter in sans-serif font, for example `Euclid(x, y)` or `ExtendedEuclid(x, y)`. Algorithms can be deterministic or randomized, and some algorithms may return an error symbol  $\perp$ , if an exceptional state is reached during their execution. We use  $\leftarrow$  for assigning the return value of an algorithm call to a variable, for example  $z \leftarrow \text{Euclid}(x, y)$ . Picking a value uniformly at random from a finite set  $X$  is denoted by  $x \in_R X$ .

## 3.2. Mathematical Groups

In mathematics, a *group*  $\mathcal{G} = (G, \circ, \text{inv}, e)$  is an algebraic structure consisting of a set  $G$  of elements, a (binary) operation  $\circ : G \times G \rightarrow G$ , a (unary) operation  $\text{inv} : G \rightarrow G$ , and a neutral element  $e \in G$ . The following properties must be satisfied for  $\mathcal{G}$  to qualify as a group:

- $x \circ y \in G$  (closure),
- $x \circ (y \circ z) = (x \circ y) \circ z$  (associativity),
- $e \circ x = x \circ e = x$  (identity element),
- $x \circ \text{inv}(x) = e$  (inverse element),

for all  $x, y, z \in G$ .

Usually, groups are written either additively as  $\mathcal{G} = (G, +, -, 0)$  or multiplicatively as  $\mathcal{G} = (G, \times, ^{-1}, 1)$ , but this is just a matter of convention. We write  $k \cdot x$  in an additive group and  $x^k$  in a multiplicative group for applying the group operator  $k - 1$  times to  $x$ . We define  $0 \cdot x = 0$  and  $x^0 = 1$  and handle negative values as  $-k \cdot x = k \cdot (-x) = -(k \cdot x)$  and  $x^{-k} = (x^{-1})^k = (x^k)^{-1}$ , respectively. A fundamental law of group theory states that if  $q = |G|$  is the *group order* of a finite group, then  $q \cdot x = 0$  and  $x^q = 1$ , which implies  $k \cdot x = (k \bmod q) \cdot x$  and  $x^k = x^{k \bmod q}$ . In other words, scalars or exponents such as  $k$  can be restricted to elements of the additive group  $\mathbb{Z}_q$ , in which additions are computed modulo  $q$  (see below). Often, the term group is used for both the algebraic structure  $\mathcal{G}$  and its set of elements  $G$ .

### 3.2.1. The Multiplicative Group of Integers Modulo $p$

With  $\mathbb{Z}_p^* = \{1, \dots, p-1\}$  we denote the multiplicative group of integers modulo a prime  $p \in \mathbb{P}$ , in which multiplications are computed modulo  $p$ . The group order is  $|\mathbb{Z}_p^*| = p-1$ , i.e., operations on the exponents can be computed modulo  $p-1$ . An element  $g \in \mathbb{Z}_p^*$  is called *generator* of  $\mathbb{Z}_p^*$ , if  $\{g^1, \dots, g^{p-1}\} = \mathbb{Z}_p^*$ . Such generators always exist for  $\mathbb{Z}_p^*$  if  $p$  is prime. Generally, groups for which generators exist are called *cyclic*.

Let  $g$  be a generator of  $\mathbb{Z}_p^*$  and  $x \in \mathbb{Z}_p^*$  an arbitrary group element. The problem of finding a value  $k \geq 0$  such that  $x = g^k$  is believed to be hard. The smallest such value  $k = \log_g x$  is called *discrete logarithm* of  $x$  to base  $g$  and the problem of finding  $k$  is called *discrete logarithm problem* (DL). It is widely believed that DL is hard in  $\mathbb{Z}_p^*$ . A related problem, called *decisional Diffie-Hellman problem* (DDH), consists in distinguishing two triples  $(g^a, g^b, g^{ab})$  and  $(g^a, g^b, g^c)$  for random exponents  $a, b, c$ . While DDH is known to be easy in  $\mathbb{Z}_p^*$ , it is believed that DDH is hard in large subgroups of  $\mathbb{Z}_p^*$ .

A subset  $\mathbb{G}_q \subset \mathbb{Z}_p^*$  forms a *subgroup* of  $\mathbb{Z}_p^*$ , if  $(\mathbb{G}_q, \times, ^{-1}, 1)$  satisfies the above properties of a group. An important theorem of group theory states that the order  $q = |\mathbb{G}_q|$  of every such subgroup divides the order of  $\mathbb{Z}_p^*$ , i.e.,  $q|p-1$ . If  $q$  is a large prime factor of  $p-1$ , then it is believed that DL in  $\mathbb{G}_q$  is as hard as in  $\mathbb{Z}_p^*$ . In fact, even DDH seems to be hard in a large subgroup  $\mathbb{G}_q$ , which is not the case in  $\mathbb{Z}_p^*$ .

A particular case arises when  $p = 2q + 1 \in \mathbb{S}$  is a safe prime. In this case,  $\mathbb{G}_q$  is equivalent to the group of so-called *quadratic residues* modulo  $p$ , which we obtain by squaring all elements of  $\mathbb{Z}_p^*$ . Since  $q$  is prime, it follows that every  $x \in \mathbb{G}_q \setminus \{1\}$  is a generator of  $\mathbb{G}_q$ , i.e., generators of  $\mathbb{G}_q$  can be found easily by squaring arbitrary elements of  $\mathbb{Z}_p^* \setminus \{1, p-1\}$ .

### 3.2.2. The Field of Integers Modulo $p$

With  $\mathbb{Z}_q = \{0, \dots, q-1\}$  we denote the additive group of integers, in which additions are computed modulo  $q$ . This group as such is not interesting for cryptographic purposes (no hard problems are known), but for  $q = p-1$ , it serves as the natural additive group when working with exponents in applications of  $\mathbb{Z}_p^*$ . The same holds for groups of prime order  $q$ , for example for subgroups  $\mathbb{G}_q \subset \mathbb{Z}_p^*$ .

Generally, when  $\mathbb{Z}_p$  is an additive group modulo a prime  $p \in \mathbb{P}$ , then  $(\mathbb{Z}_p, +, \times, -, ^{-1}, 0, 1)$  is a *prime-order field* with two binary operations  $+$  and  $\times$ . This particular field combines the additive group  $(\mathbb{Z}_p, +, -, 0)$  and the multiplicative group  $(\mathbb{Z}_p^*, \times, ^{-1}, 1)$  in one algebraic structure with an additional property:

- $x \times (y + z) = (x \times y) + (x \times z)$ , for all  $x, y, z \in \mathbb{Z}_p$  (distributivity of multiplication over addition).

To emphasize its field structure,  $\mathbb{Z}_p$  is often denoted by  $\mathbb{F}_p$ . For a given prime-order field  $\mathbb{F}_p$ , it is possible to define univariate polynomials

$$A(X) = \sum_{i=0}^d a_i X^i \in \mathbb{F}_p[X]$$

of degree  $d \geq 0$  and with coefficients  $a_i \in \mathbb{F}_p$  (degree  $d$  means  $a_d \neq 0$ ). Clearly, such polynomials are fully determined by the list  $\mathbf{a} = (a_0, \dots, a_d)$  of all coefficients. Another representation results from picking distinct points  $p_i = (x_i, y_i)$ ,  $y_i = A(x_i)$ , from the polynomial. Using Lagrange's interpolation method, the coefficients can then be reconstructed if at least  $d + 1$  such points are available. Reconstructing the coefficient  $a_0 = A(0)$  is of particular interest in many applications. For given points  $\mathbf{p} = (p_1, \dots, p_d)$ ,  $p_i \in (x_i, y_i) \in \mathbb{F}_p^2$ , we obtain

$$a_0 = \sum_{i=0}^d y_i \cdot \left[ \prod_{\substack{0 \leq j \leq d \\ j \neq i}} \frac{x_j}{x_j - x_i} \right].$$

by applying Lagrange's general method to  $X = 0$ .

## 4. Type Conversion and Hash Algorithms

### 4.1. Byte Arrays

Let  $B = \langle b_0, \dots, b_{n-1} \rangle$  denote an array of bytes  $b_i \in \mathcal{B}$ , where  $\mathcal{B} = \mathbb{B}^8$  denotes the set of all 256 bytes. We identify individual bytes as integers  $b_i \in \mathbb{Z}_{256}$  and use hexadecimal or binary notation to denote them. For example,  $B = \langle 0A, 23, EF \rangle$  denotes a byte array containing three bytes  $B[0] = 0x0A = 00001010_2$ ,  $B[1] = 0x23 = 001000011_2$ , and  $B[2] = 0xEF = 11101111_2$ .

For two byte arrays  $B_1$  and  $B_2$  of equal length  $n = |B_1| = |B_2|$ , we write  $B_1 \oplus B_2$  for the results of applying the XOR operator  $\oplus$  bit-wise to  $B_1$  and  $B_2$ . Another basic byte array operation is needed for generating unique verification codes on every voting card (see Section 6.3.1 and Algs. 8.16 and 8.34). The goal of this operation is similar to a digital watermark, which we use here for making verification codes unique on each voting card. Below we define an algorithm  $\text{MarkByteArray}(B, m, m_{\max})$ , which adds an integer watermark  $m$ ,  $0 \leq m \leq m_{\max}$ , to the bits of a byte array  $B$ .

**Algorithm:**  $\text{MarkByteArray}(B, m, m_{\max})$

**Input:** Byte arrays  $B \in \mathcal{B}^*$

Watermark  $m$ ,  $0 \leq m \leq m_{\max}$

Maximal watermark  $m_{\max}$ ,  $\|m_{\max}\| \leq 8 \cdot |B|$

$l \leftarrow \|m_{\max}\|$

$s \leftarrow \frac{8 \cdot |B|}{l}$

**for**  $i = 0, \dots, l - 1$  **do**

$B \leftarrow \text{SetBit}(B, [i \cdot s], m \bmod 2)$

// see Alg. 4.2

$m \leftarrow \lfloor m/2 \rfloor$

**return**  $B$

//  $B \in \mathcal{B}^*$

Algorithm 4.1: Adds an integer watermark  $m$  to the bits of a given byte array. The bits of the watermark are spread equally across the bits of the byte array.

#### 4.1.1. Converting Integers to Byte Arrays

Let  $x \in \mathbb{N}$  be a non-negative integer. We use  $B \leftarrow \text{ToByteArray}(x, n)$  to denote the algorithm which returns the byte array  $B \in \mathcal{B}^n$  obtained from truncating the  $n \geq \frac{\|x\|}{8}$  least significant bytes from the (infinitely long) binary representation of  $x$  in big-endian order:

$$B = \langle b_0, \dots, b_{n-1} \rangle, \text{ where } b_i = \left\lfloor \frac{x}{256^{n-i-1}} \right\rfloor \bmod 256.$$



**Algorithm:** ToByteArray( $x$ )

**Input:** Non-negative integer  $x \in \mathbb{N}$

$n_{min} \leftarrow \lceil \frac{\|x\|}{8} \rceil$

$B \leftarrow \text{ToByteArray}(x, n_{min})$

// see Alg. 4.4

**return**  $B$

//  $B \in \mathcal{B}^*$

Algorithm 4.3: Computes the shortest byte array representation in big-endian byte order of a given non-negative integer  $x \in \mathbb{N}$ .

**Algorithm:** ToByteArray( $x, n$ )

**Input:** Non-negative integer  $x \in \mathbb{N}$

Length of byte array  $n \geq \frac{\|x\|}{8}$

**for**  $i = 1, \dots, n$  **do**

$b_{n-i} \leftarrow x \bmod 256$

$x \leftarrow \lfloor \frac{x}{256} \rfloor$

$B \leftarrow \langle b_0, \dots, b_{n-1} \rangle$

**return**  $B$

//  $B \in \mathcal{B}^n$

Algorithm 4.4: Computes the byte array representation in big-endian byte order of a given non-negative integer  $x \in \mathbb{N}$ . The given length  $n \geq \frac{\|x\|}{8}$  of the output byte array  $B$  implies that the first  $n - \lceil \frac{\|x\|}{8} \rceil$  bytes of  $B$  are zeros.

non-interactive zero-knowledge proofs to generate integer challenges from Fiat-Shamir hash values (see Alg. 8.4 and Alg. 8.5). Note that  $x \leftarrow \text{ToInteger}(\text{ToByteArray}(x))$  holds for all  $x \in \mathbb{N}$ , but  $B \leftarrow \text{ToByteArray}(\text{ToInteger}(B))$  only holds for byte arrays without any leading zeros (i.e., only when  $B[0] \neq 0$ ). On the other hand,  $B \leftarrow \text{ToByteArray}(\text{ToInteger}(B), n)$  holds for all byte arrays  $B \in \mathcal{B}^n$  of length  $n$ .

**Algorithm:** ToInteger( $B$ )

**Input:** Byte array  $B \in \mathcal{B}^*$

$x \leftarrow 0$

**for**  $i = 0, \dots, |B| - 1$  **do**

$x \leftarrow 256 \cdot x + B[i]$

**return**  $x$

//  $x \in \mathbb{N}$

Algorithm 4.5: Computes a non-negative integer from a given byte array  $B$ . Leading zeros of  $B$  are ignored.

### 4.1.3. Converting UCS Strings to Byte Arrays

Let  $A_{\text{ucs}}$  denote the *Universal Character Set* (UCS) as defined by ISO/IEC 10646, which contains about 128,000 abstract characters. A sequence  $S = \langle s_0, \dots, s_{n-1} \rangle \in A_{\text{ucs}}^*$  of char-

acters  $s_i \in A_{\text{UCS}}$  is called *UCS string* of length  $n$ .  $A_{\text{UCS}}^*$  denotes the set of all UCS strings, including the empty string. Concrete string instances are written in the usual string notation, for example "" (empty string), "x" (string consisting of a single character 'x'), or "Hello".

To encode a string  $S \in A_{\text{UCS}}^*$  as byte array, we use the UTF-8 character encoding as defined in ISO/IEC 10646 (Annex D). Let  $B \leftarrow \text{UTF8}(S)$  denote an algorithm that computes corresponding byte arrays  $B \in \mathcal{B}^*$ , in which characters use 1, 2, 3, or 4 bytes of space depending on the type of character. For example,  $\langle 48, 65, 6C, 6C, 6F \rangle \leftarrow \text{UTF8}(\text{"Hello"})$  is a byte array of length 5, because it only consists of Basic Latin characters, whereas  $\langle 56, 6F, 69, 6C, C3, A0 \rangle \leftarrow \text{UTF8}(\text{"Voil\~a"})$  contains 6 bytes due to the Latin-1 Supplement character 'à' translating into two bytes.

UTF-8 is the only character encoding used in this document for general UCS strings. In Section 4.3, we use it for computing cryptographic hash values of given input strings, and in Section 8.5, we use it for encrypting and decrypting messages with a symmetric key. The latter application requires applying the UTF-8 encoding in both directions. We write  $S \leftarrow \text{UTF8}^{-1}(B)$  for converting  $B \in \mathcal{B}^*$  back into a UCS string  $S \in A_{\text{UCS}}^*$ . Since implementations of the UTF-8 character encoding are widely available, we do not provide an explicit pseudo-code algorithm.

## 4.2. Strings

Let  $A = \{c_1, \dots, c_N\}$  be an alphabet of size  $N \geq 2$ . The characters in  $A$  are totally ordered, let's say as  $c_1 < \dots < c_N$ , which we express by defining a ranking function  $\text{rank}_A(c_i) = i - 1$  together with its inverse  $\text{rank}_A^{-1}(i) = c_{i+1}$ . A string  $S \in A^*$  is a sequence  $S = \langle s_0, \dots, s_{k-1} \rangle$  of characters  $s_i \in A$ .

### 4.2.1. Converting Integers to Strings

Let  $x \in \mathbb{N}$  be a non-negative integer. We use  $S \leftarrow \text{ToString}(x, k, A)$  to denote an algorithm that returns the following string of length  $k \geq \log_N x$  in big-endian order:

$$S = \langle s_0, \dots, s_{k-1} \rangle, \text{ where } s_i = \text{rank}_A^{-1}\left(\left\lfloor \frac{x}{N^{k-i-1}} \right\rfloor \bmod N\right).$$

We will use this conversion in Alg. 8.16 to print long integers in a more compact form. Note that the following algorithm is almost identical to Alg. 4.4 given in Section 4.1.1 to obtain byte arrays from integers.

### 4.2.2. Converting Strings to Integers

In Algs. 8.24 and 8.36, string representations  $S \leftarrow \text{ToString}(x, k, A)$  of length  $k$  must be reconverted into their original integers  $x \in \mathbb{N}$ . In a similar way as in Section 4.1.2, we obtain the inverse of  $\text{ToString}(x, k, A)$  by

$$x = \sum_{i=0}^{k-1} \text{rank}_A(S[i]) \cdot N^{k-i-1} < N^k,$$

```

Algorithm: ToString( $x, k, A$ )
Input: Integer  $x \in \mathbb{N}$ 
          String length  $k \geq \log_N x$ 
          Alphabet  $A = \{c_1, \dots, c_N\}$ 
 $S \leftarrow \langle \rangle$ 
for  $i = 1, \dots, k$  do
   $c \leftarrow \text{rank}_A^{-1}(x \bmod N)$ 
   $S \leftarrow \langle c \rangle \| S$ 
   $x \leftarrow \lfloor \frac{x}{N} \rfloor$ 
return  $S$  //  $S \in A^k$ 

```

Algorithm 4.6: Computes a string representation of length  $k$  in big-endian order of a given non-negative integer  $x \in \mathbb{N}$  and relative to some alphabet  $A$ .

in which leading characters with rank 0 are ignored. The following algorithm is an adaptation of Alg. 4.5.

```

Algorithm: TolInteger( $S, A$ )
Input: String  $S \in A^*$ 
          Alphabet  $A = \{c_1, \dots, c_N\}$ 
 $x \leftarrow 0$ 
for  $i = 0, \dots, |S| - 1$  do
   $x \leftarrow N \cdot x + \text{rank}_A(S[i])$ 
return  $x$  //  $x \in \mathbb{N}$ 

```

Algorithm 4.7: Computes a non-negative integer from a given string  $S$ .

### 4.2.3. Converting Byte Arrays to Strings

Let  $B \in \mathcal{B}^n$  be a byte array of length  $n$ . The goal is to represent  $B$  by a unique string  $S \in A^k$  of length  $k$ , such that  $k$  is as small as possible. We will use this conversion in Algs. 8.16, 8.34 and 8.42 to print and display byte arrays in human-readable form. Since there are  $|\mathcal{B}^n| = 256^n = 2^{8n}$  byte arrays of length  $n$  and  $|A^k| = N^k$  strings of length  $k$ , we derive  $k = \lceil \frac{8n}{\log_2 N} \rceil$  from the inequality  $2^{8n} \leq N^k$ . To obtain an optimal string representation of  $B$ , let  $x_B \leftarrow \text{TolInteger}(B) < 2^{8n}$  be the representation of  $B$  as a non-negative integer. This leads to the following length-optimal mapping from  $\mathcal{B}^n$  to  $A^k$ .

<b>Algorithm:</b> ToString( $B, A$ )	
<b>Input:</b> Byte array $B \in \mathcal{B}^n$	
Alphabet $A = \{c_1, \dots, c_N\}$	
$x_B \leftarrow \text{ToInteger}(B)$	// see Alg. 4.5
$k \leftarrow \left\lceil \frac{8n}{\log_2 N} \right\rceil$	
$S \leftarrow \text{ToString}(x_B, k, A)$	// see Alg. 4.6
<b>return</b> $S$	// $S \in A^*$

Algorithm 4.8: Computes the shortest string representation of a given byte array  $B$  relative to some alphabet  $A$ .

### 4.3. Hash Algorithms

A cryptographic hash algorithm defines a mapping  $h : \mathbb{B}^* \rightarrow \mathbb{B}^\ell$ , which transforms an input bit array  $B \in \mathbb{B}^*$  of arbitrary length into an output bit array  $h(B) \in \mathbb{B}^\ell$  of length  $\ell$ , called the *hash value* of  $B$ . In practice, hash algorithms such as SHA-1 or SHA-256 operate on byte arrays rather than bit arrays, which implies that the length of the input and output bit arrays is a multiple of 8. We denote such practical algorithms by  $H \leftarrow \text{Hash}_L(B)$ , where  $B \in \mathcal{B}^*$  and  $H \in \mathcal{B}^L$  are byte arrays of length  $L = \frac{\ell}{8}$ . Throughout this document, we do not specify which of the available practical hash algorithms that is compatible with the output bit length  $\ell$  is used. For this we refer to the technical specification in Chapter 10.

#### 4.3.1. Hash Values of Integers and Strings

To compute the hash value of a non-negative integer  $x \in \mathbb{N}$ , it is first encoded as a byte array  $B \leftarrow \text{ToByteArray}(x)$  using Alg. 4.3 and then hashed into  $\text{Hash}_L(B)$ . The whole process defines a mapping  $h : \mathbb{N} \rightarrow \mathcal{B}^L$ . Similarly, for an input string  $S \in A_{\text{ucs}}^*$ , we compute the hash value  $\text{Hash}_L(B)$  of the byte array  $B \leftarrow \text{UTF8}(S)$  using UTF-8 character encoding (see Section 4.1.3). In this case, we obtain a mapping  $h : A_{\text{ucs}}^* \rightarrow \mathcal{B}^L$ . Both cases are included as special cases in Alg. 4.9.

#### 4.3.2. Hash Values of Multiple Inputs

Let  $\mathbf{b} = (B_1, \dots, B_k)$  be a vector of multiple input byte arrays  $B_i \in \mathcal{B}^*$  of arbitrary length. The hash value of  $\mathbf{b}$  can be defined recursively by

$$h(\mathbf{b}) = \begin{cases} h(\diamond), & \text{if } k = 0, \\ h(B_1), & \text{if } k = 1, \\ h(h(B_1) \parallel \dots \parallel h(B_k)), & \text{if } k > 1. \end{cases}$$

We distinguish the special case of  $k = 1$  to avoid computing  $h(h(B_1))$  for a single input and to be able to use  $h(B_1, \dots, B_k)$  as a consistent alternative notation for  $h(\mathbf{b})$ .

This definition can be generalized to multiple input values of various types. Let  $(v_1, \dots, v_k)$  be such a tuple of general input values, where  $v_i$  is either a byte array, an integer, a string, or another tuple of general input values. As above, we define the hash value recursively as

$$h(v_1, \dots, v_k) = \begin{cases} h(\langle \rangle), & \text{if } k = 0, \\ h(v_1), & \text{if } k = 1, \\ h(h(v_1) \parallel \dots \parallel h(v_k)), & \text{if } k > 1. \end{cases}$$

Note that an arbitrary tree containing byte arrays, integers, or strings in its leaves can be hashed in this way. Calling such a general hash algorithm is denoted by

$$H \leftarrow \text{RecHash}_L(v_1, \dots, v_k),$$

where subscript  $L$  indicates that the algorithm is instantiated with a cryptographic hash algorithm of output length  $L$ . The details of the recursion are given in Alg. 4.9. Note that the special case  $k = 0$  is included in the general case  $k \neq 1$ . Another special case is the hashing of the special symbol  $\emptyset$  (the value “null”), which is used in some algorithms to indicate non-assigned values. In both special cases, the algorithm returns the hash of the empty byte array.<sup>1</sup> Alg. 4.9 also specifies a row-wise recursion for hashing two-dimensional matrices.

---

<sup>1</sup>As a consequence, identical hash values are obtained from  $\text{RecHash}_L()$ ,  $\text{RecHash}_L(\langle \rangle)$ ,  $\text{RecHash}_L(\emptyset)$ ,  $\text{RecHash}_L("")$ , and  $\text{RecHash}_L(() )$ , where  $()$  represent a vector of length 0 or a 0-by-0 matrix. According to the definition of a cryptographic hash function, different inputs with equal hash values create a *collision*. Another collision arises from hashing a single value  $x$  and a vector of length 1 containing  $x$ , i.e., from  $\text{RecHash}_L(x)$  and  $\text{RecHash}_L((x))$ . Negative consequences from these collisions can be avoided by strictly checking the types of the values included in the input to the hash algorithm.

```

Algorithm: RecHash $_L(v_1, \dots, v_k)$ 
Input: Input values  $v_i \in V_i$ ,  $V_i$  unspecified,  $k \geq 0$ 
if  $k = 1$  then
   $w \leftarrow v_1$ 
  if  $w = \emptyset$  then
     $\perp$  return Hash $_L(\diamond)$ 
  if  $w \in \mathcal{B}^*$  then
     $\perp$  return Hash $_L(w)$ 
  if  $w \in \mathbb{N}$  then
     $\perp$  return Hash $_L(\text{ToByteArray}(w))$  // see Alg. 4.3
  if  $w \in A_{\text{ucs}}^*$  then
     $\perp$  return Hash $_L(\text{UTF8}(w))$  // see Section 4.1.3
  if  $w = (w_1, \dots, w_n)$  then
     $\perp$  return RecHash $_L(w_1, \dots, w_n)$ 
  if  $w = (w_{ij})_{n \times m}$  then
    for  $i = 1, \dots, n$  do
       $\perp$   $\mathbf{w}_i \leftarrow \text{GetRow}(w, i)$ 
     $\perp$  return RecHash $_L(\mathbf{w}_1, \dots, \mathbf{w}_n)$ 
   $\perp$  return  $\perp$  // type of  $w$  not supported
else
   $B \leftarrow \parallel_{i=1}^k \text{RecHash}_L(v_i)$ 
   $\perp$  return Hash $_L(B)$ 

```

Algorithm 4.9: Computes the hash value  $h(v_1, \dots, v_k) \in \mathcal{B}^L$  of multiple inputs  $v_1, \dots, v_k$  in a recursive manner.

# 5. Cryptographic Primitives

## 5.1. ElGamal Encryption

An *ElGamal encryption scheme* is a triple  $(\text{KeyGen}, \text{Enc}, \text{Dec})$  of algorithms, which operate on a cyclic group for which the DDH problem is believed to be hard [24]. The most common choice for such a group is the subgroup of quadratic residues  $\mathbb{G}_q \subset \mathbb{Z}_p^*$  of prime order  $q$ , where  $p = 2q + 1$  is a *safe prime* large enough to resist index calculus and other methods for solving the discrete logarithm problem. The public parameters of an ElGamal encryption scheme are thus  $p$ ,  $q$ , and a generator  $g \in \mathbb{G}_q \setminus \{1\}$ .

### 5.1.1. Using a Single Key Pair

An ElGamal key pair is a tuple  $(sk, pk) \leftarrow \text{KeyGen}()$ , where  $sk \in_R \mathbb{Z}_q$  is the randomly chosen private decryption key and  $pk = g^{sk} \in \mathbb{G}_q$  the corresponding public encryption key. If  $m \in \mathbb{G}_q$  denotes the plaintext to encrypt, then

$$\text{Enc}_{pk}(m, r) = (m \cdot pk^r, g^r) \in \mathbb{G}_q \times \mathbb{G}_q$$

denotes the ElGamal encryption of  $m$  with randomization  $r \in_R \mathbb{Z}_q$ . Note that the bit length of an encryption  $e \leftarrow \text{Enc}_{pk}(m, r)$  is twice the bit length of  $p$ . For a given encryption  $e = (a, b)$ , the plaintext  $m$  can be recovered by using the private decryption key  $sk$  to compute

$$m \leftarrow \text{Dec}_{sk}(e) = a \cdot b^{-sk}.$$

For any given key pair  $(sk, pk) \leftarrow \text{KeyGen}()$ , it is easy to show that  $\text{Dec}_{sk}(\text{Enc}_{pk}(m, r)) = m$  holds for all  $m \in \mathbb{G}_q$  and  $r \in \mathbb{Z}_q$ .

The ElGamal encryption scheme is provably IND-CPA secure under the DDH assumption and homomorphic with respect to multiplication. Therefore, component-wise multiplication of two ciphertexts yields an encryption of the product of respective plaintexts:

$$\text{Enc}_{pk}(m_1, r_1) \cdot \text{Enc}_{pk}(m_2, r_2) = \text{Enc}_{pk}(m_1 m_2, r_1 + r_2).$$

In a homomorphic encryption scheme like ElGamal, a given encryption  $e \leftarrow \text{Enc}_{pk}(m, r)$  can be *re-encrypted* by multiplying  $e$  with an encryption of the neutral element 1. The resulting re-encryption,

$$\text{ReEnc}_{pk}(e, \tilde{r}) = e \cdot \text{Enc}_{pk}(1, \tilde{r}) = \text{Enc}_{pk}(m, r + \tilde{r}),$$

is clearly an encryption of  $m$  with a fresh randomization  $r + \tilde{r}$ .

### 5.1.2. Using a Shared Key Pair

If multiple parties generate ElGamal key pairs as described above, let's say  $(sk_j, pk_j) \leftarrow \text{KeyGen}()$  for parties  $j \in \{1, \dots, s\}$ , then it is possible to aggregate the public encryption keys into a common public key  $pk = \prod_{j=1}^s pk_j$ , which can be used to encrypt messages as described above. The corresponding private keys  $sk_j$  can then be regarded as *key shares* of the private key  $sk = \sum_{j=1}^s sk_j$ , which is not known to anyone. This means that an encryption  $e = \text{enc}_{pk}(m, r)$  can only be decrypted if all parties collaborate. This idea can be generalized such that only a threshold number  $t \leq s$  of parties is required to decrypt a message, but this property is not needed in this document.

In the setting where  $s$  parties hold shares of a common key pair  $(sk, pk)$ , the decryption of  $e \leftarrow \text{Enc}_{pk}(m, r)$  can be conducted without revealing the key shares  $sk_j$ :

$$\text{Dec}_{sk}(e) = a \cdot b^{-sk} = a \cdot b^{-\sum_{j=1}^s sk_j} = a \cdot \left( \prod_{j=1}^s b^{sk_j} \right)^{-1} = a \cdot \left( \prod_{j=1}^s c_j \right)^{-1},$$

where each *partial decryption*  $c_j = b^{sk_j}$  can be computed individually by the respective holder of the key share  $sk_j$ .

Applying this technique in a cryptographic protocol requires some additional care. It is important to ensure that all parties generate their key pairs independently of the public keys published by the others. Otherwise, a dishonest party  $d \in \{1, \dots, s\}$  could publish  $pk'_d = pk_d / \prod_{j \neq d} pk_j$  instead of  $pk_d$ . This would then lead to  $pk = pk_d$ , which means that knowing  $sk_d$  is sufficient for decrypting messages encrypted with  $pk$ . To avoid this attack, all parties publishing a public key must prove knowledge of the corresponding private key. This can be achieved by publish a non-interactive zero-knowledge proof  $\pi_j = \text{NIZKP}[(sk_j) : pk_j = g^{sk_j}]$  along with  $pk_j$ . More details of how to generate and verify such proofs are given in Section 5.4.

### 5.1.3. Using Multiple Key Pairs

Let  $\mathbf{pk} = \{pk_1, \dots, pk_s\}$  be the ElGamal public keys of  $s$  different parties. To encrypt individual messages  $\mathbf{m} = (m_1, \dots, m_s)$ , one for each of the  $s$  parties, applying the standard ElGamal encryption scheme individually to all  $s$  messages requires  $s$  different randomizations and therefore  $2s$  exponentiations. Using the so-called *multi-recipient ElGamal (MR-ElGamal) encryption scheme*, the total encryption cost can be reduced to  $s + 1$  modular exponentiations by re-using the same randomization  $r \in \mathbb{Z}_q$  for each message:

$$\text{Enc}_{\mathbf{pk}}(\mathbf{m}, r) = ((m_1 \cdot pk_1^r, \dots, m_s \cdot pk_s^r), g^r) \in \mathbb{G}_q^s \times \mathbb{G}_q.$$

If such an extended encryption  $e = ((a_1, \dots, a_s), b)$  is broadcast to all  $s$  parties, each of them can use its private key  $sk_i$  to decrypt  $(a_i, b)$  into  $m_i \leftarrow \text{Dec}_{sk_i}(a_i, b)$  using the standard ElGamal decryption algorithm. It has been shown that the resulting multi-recipient encryption scheme offers IND-CPA security under the DDH assumption [12, 13, 42].

Instead of applying the MR-ElGamal encryption scheme in a context with multiple recipients, it is also possible to use it for encrypting multiple messages for a single recipient holding multiple key pairs. The benefit compared to encrypting each message individually

using standard ElGamal encryption is the reduced computational costs of  $s + 1$  exponentiations only. In such a context,  $\mathbf{pk} = \{pk_1, \dots, pk_s\}$  is the recipient's public key and  $\mathbf{sk} = \{sk_1, \dots, sk_s\}$  the recipient's private key. The expanded key sizes and the increased complexity of the key generation algorithm define a trade-off in favor or against using this technique.

## 5.2. Pedersen Commitment

The (extended) *Pedersen commitment scheme* is based on a cyclic group for which the DL problem is believed to be hard. In this document, we use the same  $q$ -order subgroup  $\mathbb{G}_q \subset \mathbb{Z}_p^*$  of integers modulo  $p = 2q + 1$  as in the ElGamal encryption scheme. Let  $g, h_1, \dots, h_n \in \mathbb{G}_q \setminus \{1\}$  be independent generators of  $\mathbb{G}_q$ , which means that their relative logarithms are provably not known to anyone. For a deterministic algorithm that generates an arbitrary number of independent generators, we refer to the NIST standard FIPS PUB 186-4 [2, Appendix A.2.3]. Note that the deterministic nature of this algorithm enables the verification of the generators by the public.

The Pedersen commitment scheme consists of two deterministic algorithms, one for computing a commitment

$$\text{Com}(\mathbf{m}, r) = g^r h_1^{m_1} \dots h_n^{m_n} \in \mathbb{G}_q$$

to  $n$  messages  $\mathbf{m} = (m_1, \dots, m_n) \in \mathbb{Z}_q^n$  with randomization  $r \in_R \mathbb{Z}_q$ , and one for checking the validity of  $c \leftarrow \text{Com}(\mathbf{m}, r)$  when  $\mathbf{m}$  and  $r$  are revealed. In the special case of a single message  $m$ , we write  $\text{Com}(m, r) = g^r h^m$  using a second generator  $h$  independent from  $g$ . The Pedersen commitment scheme is perfectly hiding and computationally binding under the DL assumption.

In this document, we will also require commitments to permutations  $\psi : \{1, \dots, n\} \rightarrow \{1, \dots, n\}$ . Let  $\mathbf{B}_\psi = (b_{ij})_{n \times n}$  be the *permutation matrix* of  $\psi$ , which consists of bits

$$b_{ij} = \begin{cases} 1, & \text{if } \psi(i) = j, \\ 0, & \text{otherwise.} \end{cases}$$

Note that each row and each column in  $\mathbf{B}_\psi$  has exactly one 1-bit. If  $\mathbf{b}_j = (b_{1,j}, \dots, b_{n,j})$  denotes the  $j$ -th column of  $\mathbf{B}_\psi$ , then

$$\text{Com}(\mathbf{b}_j, r_j) = g^{r_j} \prod_{i=1}^n h_i^{b_{ij}} = g^{r_j} h_i, \text{ for } i = \psi^{-1}(j),$$

is a commitment to  $\mathbf{b}_j$  with randomization  $r_j$ . By computing such commitments to all columns,

$$\text{Com}(\psi, \mathbf{r}) = (\text{Com}(\mathbf{b}_1, r_1), \dots, \text{Com}(\mathbf{b}_n, r_n)),$$

we obtain a commitment to  $\psi$  with randomizations  $\mathbf{r} = (r_1, \dots, r_n)$ . Note that the size of such a *permutation commitment*  $\mathbf{c} \leftarrow \text{Com}(\psi, \mathbf{r})$  is  $O(n)$ .

### 5.3. Oblivious Transfer

An oblivious transfer results from the execution of a protocol between two parties called *sender* and *receiver*. In a  $k$ -out-of- $n$  oblivious transfer, denoted by  $\text{OT}_n^k$ , the sender holds a list  $\mathbf{m} = (M_1, \dots, M_n)$  of messages  $M_i \in \mathbb{B}^\ell$  (bit strings of length  $\ell$ ), of which  $k \leq n$  can be selected by the receiver. The selected messages are transferred to the receiver such that the sender remains oblivious about the receiver's selections and that the receiver remains oblivious about the  $n - k$  other messages. We write  $\mathbf{s} = (s_1, \dots, s_k)$  for the  $k$  selections  $s_j \in \{1, \dots, n\}$  of the receiver and  $\mathbf{m}_{\mathbf{s}} = (M_{s_1}, \dots, M_{s_k})$  for the  $k$  messages to transfer.

In the simplest possible case of a two-round protocol, the receiver sends a randomized query  $\alpha \leftarrow \text{Query}(\mathbf{s}, \mathbf{r})$  to the sender, the sender replies with  $\beta \leftarrow \text{Reply}(\alpha, \mathbf{m})$ , and the receiver obtains  $\mathbf{m}_{\mathbf{s}} \leftarrow \text{Open}(\beta, \mathbf{s}, \mathbf{r})$  by removing the randomization  $\mathbf{r}$  from  $\beta$ . For the correctness of the protocol,  $\text{Open}(\text{Reply}(\text{Query}(\mathbf{s}, \mathbf{r}), \mathbf{m}), \mathbf{s}, \mathbf{r}) = \mathbf{m}_{\mathbf{s}}$  must hold for all possible values of  $\mathbf{m}$ ,  $\mathbf{s}$ , and  $\mathbf{r}$ . A triple of algorithms  $(\text{Query}, \text{Reply}, \text{Open})$  satisfying this property is called (two-round)  $\text{OT}_n^k$ -*scheme*.

An  $\text{OT}_n^k$ -scheme is called *secure*, if the three algorithms guarantee both *receiver privacy* and *sender privacy*. Receiver privacy is defined in terms of indistinguishable selections  $\mathbf{s}_1$  and  $\mathbf{s}_2$  relative to corresponding queries  $q_1$  and  $q_2$ , whereas sender privacy is defined in terms of indistinguishable transcripts obtained from executing the real protocol and a simulation of the ideal protocol in the presence of a malicious receiver. In the ideal protocol,  $\mathbf{s}$  and  $\mathbf{m}$  are sent to an incorruptible trusted third party, which forwards  $\mathbf{m}_{\mathbf{s}}$  to the simulator. In the literature, there is a subtle but important distinction between *sender privacy* and *weak sender privacy* [43]. In the latter case, by selecting out-of-bounds indices, the receiver may still learn up to  $k$  messages.

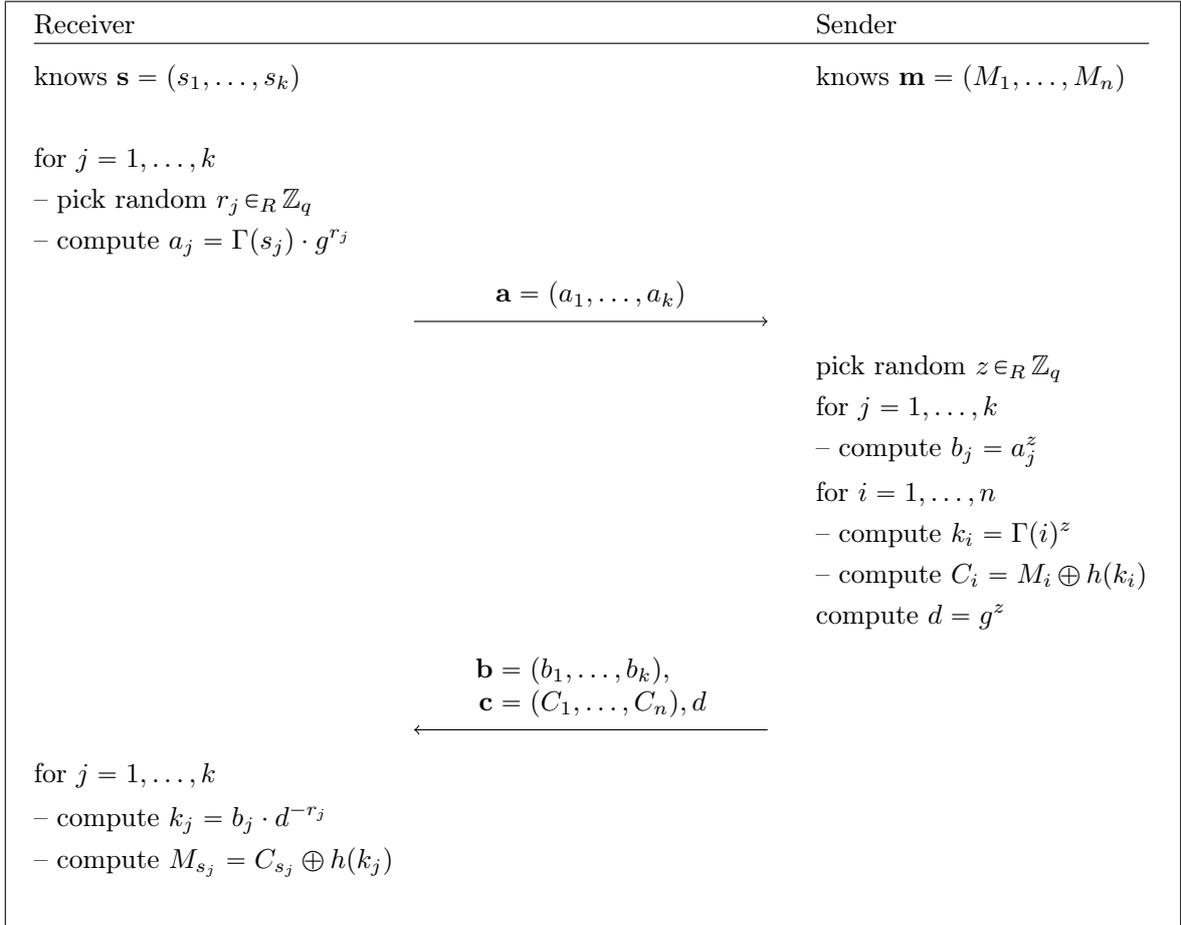
#### 5.3.1. OT-Scheme by Chu and Tzeng

There are many general ways of constructing  $\text{OT}_n^k$  schemes, for example on the basis of a less complex  $\text{OT}_n^1$ - or  $\text{OT}_2^1$ -scheme, but such general constructions are usually not very efficient. In this document, we use the second  $\text{OT}_n^k$ -scheme presented in [20].<sup>1</sup> We instantiate the protocol to the same  $q$ -order subgroup  $\mathbb{G}_q \subset \mathbb{Z}_p^*$  of integers modulo  $p = 2q + 1$  as in the ElGamal encryption scheme. Besides the description of this group, there are several public parameters: a generator  $g \in \mathbb{G}_q \setminus \{1\}$ , an encoding  $\Gamma : \{1, \dots, n\} \rightarrow \mathbb{G}_q$  of the possible selections into  $\mathbb{G}_q$ , and a collision-resistant hash function  $h : \mathbb{B}^* \rightarrow \mathbb{B}^\ell$  with output length  $\ell$ . In Prot. 5.1, we provide a detailed formal description of the protocol. The query is a vector  $\mathbf{a} \in \mathbb{G}_q^k$  of length  $k$  and the response is a tuple  $(\mathbf{b}, \mathbf{c}, d)$  consisting of a vector  $\mathbf{b} \in \mathbb{G}_q^k$  of length  $k$ , a vector  $\mathbf{c} \in (\mathbb{B}^\ell)^n$  of length  $n$ , and a single value  $d \in \mathbb{G}_q$ , i.e.,

$$\begin{aligned} \mathbf{a} &\leftarrow \text{Query}(\mathbf{s}, \mathbf{r}), \\ (\mathbf{b}, \mathbf{c}, d) &\leftarrow \text{Reply}(\mathbf{a}, \mathbf{m}, z), \\ \mathbf{m}_{\mathbf{s}} &\leftarrow \text{Open}(\mathbf{b}, \mathbf{c}, d, \mathbf{s}, \mathbf{r}), \end{aligned}$$

where  $\mathbf{r} = (r_1, \dots, r_k) \in_R \mathbb{Z}_q^k$  is the randomization vector used for computing the query and  $z \in_R \mathbb{Z}_q$  an additional randomization used for computing the response.

<sup>1</sup>The modified protocol as presented in [21] is slightly more efficient, but fits less into the particular context of this document.



Protocol 5.1: Two-round  $\text{OT}_n^k$ -scheme with weak sender privacy, where  $g \in \mathbb{G}_q \setminus \{1\}$  is a generator of  $\mathbb{G}_q \subset \mathbb{Z}_p^*$ ,  $\Gamma : \{1, \dots, n\} \rightarrow \mathbb{G}_q$  an encoding of the selections into  $\mathbb{G}_q$ , and  $h : \mathbb{B}^* \rightarrow \mathbb{B}^\ell$  a collision-resistant hash function with output length  $\ell$ .

Executing **Query** and **Open** requires  $k$  fixed-base exponentiations in  $\mathbb{G}_q$  each, whereas **Reply** requires  $n + k + 1$  fixed-exponent exponentiations in  $\mathbb{G}_q$ . Note that among the  $2k$  exponentiations of the receiver,  $k$  can be precomputed, and among the  $n + k + 1$  exponentiations of the sender,  $n + 1$  can be precomputed. Therefore, only  $k$  online exponentiations remain for both the receiver and the sender, i.e., the protocol is very efficient in terms of computation and communication costs. In the random oracle model, the scheme is provably secure against a malicious receiver and a semi-honest sender. Receiver privacy is unconditional and weak sender privacy is computational under the *chosen-target computational Diffie-Hellman* (CT-CDH) assumption. Note that the CT-CDH assumption is weaker than standard CDH [17].

### 5.3.2. Full Sender Privacy in the OT-Scheme by Chu and Tzeng

As discussed above, the two major properties of an OT-scheme—receiver privacy and weak sender privacy—are given under reasonable assumptions in Chu and Tzeng’s scheme. However, full sender privacy, which guarantees that by submitting  $t \leq k$  invalid queries  $a_j \notin$

$\{\Gamma(i) \cdot g^r : 1 \leq i \leq n, r \in \mathbb{Z}_q\}$ , the receiver learns only up to  $k - t$  messages, is not provided. For example, by submitting an invalid query  $a_j = \Gamma(s_j)^z g^{r_j}$  for  $z > 1$ , the scheme by Chu and Tzeng allows the receiver to obtain a correct message  $M_{s_j} = C_{s_j} \oplus h((b_i \cdot d^{-r_j})^{-z})$ , i.e., Chu and Tzeng's scheme is clearly not fully sender-private. Various similar deviations from the protocol exist for obtaining correct messages. While such deviations are not a problem for many OT applications, they can lead to severe vote integrity attacks in the e-voting application context of this document.<sup>2</sup>

In Prot. 5.2 we present an extension of Chu and Tzeng's scheme that provides full sender privacy. The main difference to the basic scheme is the size of the reply to a query, which consists now of a matrix  $\mathbf{C} \in (\mathbb{B}^\ell)^{nk}$  of size  $nk$  instead of a vector  $\mathbf{c} \in (\mathbb{B}^\ell)^n$  of size  $n$ . There are also more random values involved in the computation of the reply. The signatures of the three algorithms are as follows:

$$\begin{aligned} \mathbf{a} &\leftarrow \text{Query}(\mathbf{s}, \mathbf{r}), \\ (\mathbf{b}, \mathbf{C}, d) &\leftarrow \text{Reply}(\mathbf{a}, \mathbf{m}, z_1, z_2, \beta_1, \dots, \beta_k), \\ \mathbf{m}_s &\leftarrow \text{Open}(\mathbf{b}, \mathbf{C}, d, \mathbf{s}, \mathbf{r}). \end{aligned}$$

Another important difference of the extended scheme is the shape of the queries  $a_j = (\Gamma(s_j) \cdot g_1^{r_j}, g_2^{r_j})$ , which correspond to ElGamal encryptions for a public key  $g_1 = g_2^x$ . As a consequence, receiver privacy depends now on the decisional Diffie-Hellman assumption, i.e., it is no longer unconditional. However, the close connection between OT queries and ElGamal encryptions is a key property that we use for submitting ballots (see Section 6.4.2).

The performance of the extended scheme is slightly inferior compared to the basic scheme. On the receiver's side, executing **Query** requires  $2k$  fixed-base exponentiations in  $\mathbb{G}_q$  (which can all be precomputed), and **Open** requires  $k$  fixed-base exponentiations in  $\mathbb{G}_q$ . On the sender's side, **Reply** requires  $n + 2k + 2$  fixed-exponent exponentiations in  $\mathbb{G}_q$  (of which  $n + 2$  are precomputable). Therefore,  $k$  online exponentiations remain for the receiver and  $2k$  for the sender. Note that due to the size of the resulting matrix  $\mathbf{C}$ , the overall asymptotic running time for the sender is  $O(nk)$ .

---

<sup>2</sup>The existence of such attacks against the protocol presented in an earlier version of this document have been discovered by Tomasz Truderung [55, Appendix B].

Receiver	Sender
knows $\mathbf{s} = (s_1, \dots, s_k)$	knows $\mathbf{m} = (M_1, \dots, M_n)$
for $j = 1, \dots, k$ <ul style="list-style-type: none"> <li>- pick random <math>r_j \in_R \mathbb{Z}_q</math></li> <li>- compute <math>a_{j,1} = \Gamma(s_j) \cdot g_1^{r_j}</math></li> <li>- compute <math>a_{j,2} = g_2^{r_j}</math></li> <li>- let <math>a_j = (a_{j,1}, a_{j,2})</math></li> </ul>	pick random $z_1, z_2 \in_R \mathbb{Z}_q$
$\mathbf{a} = (a_1, \dots, a_k)$ $\xrightarrow{\hspace{10em}}$	for $j = 1, \dots, k$ <ul style="list-style-type: none"> <li>- pick random <math>\beta_j \in_R \mathbb{G}_q</math></li> <li>- compute <math>b_j = a_{j,1}^{z_1} a_{j,2}^{z_2} \beta_j</math></li> </ul>
	for $i = 1, \dots, n$ <ul style="list-style-type: none"> <li>- compute <math>k_i = \Gamma(i)^{z_1}</math></li> <li>- for <math>j = 1, \dots, k</math> <ul style="list-style-type: none"> <li>- compute <math>k_{ij} = k_i \beta_j</math></li> <li>- compute <math>C_{ij} = M_i \oplus h(k_{ij})</math></li> </ul> </li> </ul>
	compute $d = g_1^{z_1} g_2^{z_2}$
	$\mathbf{b} = (b_1, \dots, b_k),$ $\mathbf{C} = (C_{ij})_{n \times k}, d$ $\xleftarrow{\hspace{10em}}$
for $j = 1, \dots, k$ <ul style="list-style-type: none"> <li>- compute <math>k_j = b_j \cdot d^{-r_j}</math></li> <li>- compute <math>M_{s_j} = C_{s_j, j} \oplus h(k_j)</math></li> </ul>	

Protocol 5.2: Two-round  $\text{OT}_n^k$ -scheme with sender privacy receiver, where  $g_1, g_2 \in \mathbb{G}_q \setminus \{1\}$  are independent generators of  $\mathbb{G}_q \subset \mathbb{Z}_p^*$ ,  $\Gamma : \{1, \dots, n\} \rightarrow \mathbb{G}_q$  an encoding of the selections into  $\mathbb{G}_q$ , and  $h : \mathbb{B}^* \rightarrow \mathbb{B}^\ell$  a collision-resistant hash function with output length  $\ell$ .

### 5.3.3. Simultaneous Oblivious Transfers

The  $\text{OT}_n^k$ -scheme from the previous subsection can be extended to the case of a sender holding multiple lists  $\mathbf{m}_l$  of length  $n_l$ , from which the receiver selects  $k_l \leq n_l$  in each case. If  $t$  is the total number of such lists, then  $n = \sum_{l=1}^t n_l$  is the total number of available messages and  $k = \sum_{l=1}^t k_l$  the total number of selections. A simultaneous oblivious transfer of this kind is denoted by  $\text{OT}_{\mathbf{n}}^{\mathbf{k}}$  for vectors  $\mathbf{n} = (n_1, \dots, n_t)$  and  $\mathbf{k} = (k_1, \dots, k_t)$ . It can be realized in two ways, either by conducting  $t$  such  $k_l$ -out-of- $n_l$  oblivious transfers in parallel, for example using the scheme from the previous subsection, or by conducting a single  $k$ -out-of- $n$  oblivious transfer relative to  $\mathbf{m} = \mathbf{m}_1 \parallel \dots \parallel \mathbf{m}_t = (M_1, \dots, M_n)$  with some additional constraints relative to the choice of  $\mathbf{s} = (s_1, \dots, s_k)$ .

To define these constraints, let  $k'_l = \sum_{i=1}^{l-1} k_i$  and  $n'_l = \sum_{i=1}^{l-1} n_i$  for  $1 \leq l \leq t+1$ . This determines for each  $j \in \{1, \dots, k\}$  a unique index  $l \in \{1, \dots, t\}$  satisfying  $k'_l < j \leq k'_{l+1}$ , which we can use to define a constraint

$$n'_l < s_j \leq n'_{l+1} \quad (5.1)$$

for every selection  $s_j$  in  $\mathbf{s}$ . This guarantees that the first  $k_1$  messages are selected from  $\mathbf{m}_1$ , the next  $k_2$  messages from  $\mathbf{m}_2$ , and so on.

Starting from Prot. 5.2, the sender's algorithm **Reply** can be generalized in a natural way by introducing an additional outer loop over  $1 \leq l \leq t$  and by iterating the inner loops from  $n'_l + 1$  to  $n'_l + n_l$  and from  $k'_l + 1$  to  $k'_l + k_l$ , respectively, as shown in Prot. 5.3. Note that the receiver's algorithms **Query** and **Open** are not affected by this change. It is easy to demonstrate that this generalization of the  $\text{OT}_n^k$ -scheme of the previous subsection is equivalent to performing  $t$  individual oblivious transfers in parallel. Note that the total number of exponentiations in  $\mathbb{G}_q$  remains the same for all three algorithms.

In this extended version of the protocol, the resulting matrix  $\mathbf{C} = (C_{ij})_{n \times k}$  of ciphertexts contains only  $\sum_{l=1}^t k_l n_l$  relevant entries, which can be considerably less than its full size  $kn$ . As an example, consider the case of  $t = 3$  simultaneous oblivious transfers with  $\mathbf{k} = (2, 3, 1)$  and  $\mathbf{n} = (3, 4, 2)$ . The resulting 9-by-6 matrix  $\mathbf{C}$  will then look as follows:

$$\mathbf{C} = \begin{pmatrix} C_{1,1} & C_{1,2} & \emptyset & \emptyset & \emptyset & \emptyset \\ C_{2,1} & C_{2,2} & \emptyset & \emptyset & \emptyset & \emptyset \\ C_{3,1} & C_{3,2} & \emptyset & \emptyset & \emptyset & \emptyset \\ \emptyset & \emptyset & C_{4,3} & C_{4,4} & C_{4,5} & \emptyset \\ \emptyset & \emptyset & C_{5,3} & C_{5,4} & C_{5,5} & \emptyset \\ \emptyset & \emptyset & C_{6,3} & C_{6,4} & C_{6,5} & \emptyset \\ \emptyset & \emptyset & C_{7,3} & C_{7,4} & C_{7,5} & \emptyset \\ \emptyset & \emptyset & \emptyset & \emptyset & \emptyset & C_{8,6} \\ \emptyset & \emptyset & \emptyset & \emptyset & \emptyset & C_{9,6} \end{pmatrix}$$

In this particular case, the matrix contains  $2 \cdot 3 + 3 \cdot 4 + 1 \cdot 2 = 20$  regular entries  $C_{ij}$  and 34 empty entries, which we denote by  $\emptyset$ .

#### 5.3.4. Oblivious Transfer of Long Messages

If the output length  $\ell$  of the available hash function  $h : \mathbb{B}^* \rightarrow \mathbb{B}^\ell$  is shorter than the messages  $M_i$  known to the sender, the methods of the previous subsections can not be applied directly. The problem is the computation of the values  $C_i = M_i \oplus h(k_i)$  by the sender, for which equally long hash values  $h(k_i)$  are needed. In general, for messages  $M_i \in \mathbb{B}^{\ell_m}$  of length  $\ell_m > \ell$ , we can circumvent this problem by applying the counter mode of operation (CTR) from block ciphers. If we suppose that  $\ell_m = r\ell$  is a multiple of  $\ell$ , we can split each message  $M_i$  into  $r$  blocks  $M_{ij} \in \mathbb{B}^\ell$  of length  $\ell$  and process them individually using hash values  $h(k_i, j)$ . Here, the index  $j \in \{1, \dots, k\}$  plays the role of the counter. This is identical to applying a single concatenated hash value  $h(k_i, 1) \parallel \dots \parallel h(k_i, k)$  of length  $\ell_m$  to  $M_i$ . If  $\ell_m$  is not an exact multiple of  $\ell$ , we do the same for  $r = \lceil \ell_m / \ell \rceil$  block, but then truncate the first  $\ell_m$  bits from the resulting concatenated hash value value to obtain the desired length.

Receiver	Sender
knows $\mathbf{s} = (s_1, \dots, s_k)$	knows $\mathbf{m} = (M_1, \dots, M_n)$
for $j = 1, \dots, k$ <ul style="list-style-type: none"> <li>– pick random <math>r_j \in_R \mathbb{Z}_q</math></li> <li>– compute <math>a_{j,1} = \Gamma(s_j) \cdot g_1^{r_j}</math></li> <li>– compute <math>a_{j,2} = g_2^{r_j}</math></li> <li>– let <math>a_j = (a_{j,1}, a_{j,2})</math></li> </ul>	pick random $z_1, z_2 \in_R \mathbb{Z}_q$ <ul style="list-style-type: none"> <li>for <math>j = 1, \dots, k</math> <ul style="list-style-type: none"> <li>– pick random <math>\beta_j \in_R \mathbb{G}_q</math></li> <li>– compute <math>b_j = a_{j,1}^{z_1} a_{j,2}^{z_2} \beta_j</math></li> </ul> </li> <li>for <math>l = 1, \dots, t</math> <ul style="list-style-type: none"> <li>– for <math>i = n'_l + 1, \dots, n'_l + n_l</math> <ul style="list-style-type: none"> <li>– compute <math>k_i = \Gamma(i)^{z_1}</math></li> <li>– for <math>j = k'_l + 1, \dots, k'_l + k_l</math> <ul style="list-style-type: none"> <li>– compute <math>k_{ij} = k_i \beta_j</math></li> <li>– compute <math>C_{ij} = M_i \oplus h(k_{ij})</math></li> </ul> </li> </ul> </li> </ul> </li> <li>compute <math>d = g_1^{z_1} g_2^{z_2}</math></li> </ul>
	$\mathbf{a} = (a_1, \dots, a_k)$ $\xrightarrow{\hspace{10em}}$
	$\mathbf{b} = (b_1, \dots, b_k),$ $\mathbf{C} = (C_{ij})_{n \times k}, d$ $\xleftarrow{\hspace{10em}}$
for $j = 1, \dots, k$ <ul style="list-style-type: none"> <li>– compute <math>k_j = b_j \cdot d^{-r_j}</math></li> <li>– compute <math>M_{s_j} = C_{s_j, j} \oplus h(k_j)</math></li> </ul>	

Protocol 5.3: Two-round  $\text{OT}_{\mathbf{n}}^k$ -scheme with sender privacy, where  $g_1, g_2 \in \mathbb{G}_q \setminus \{1\}$  are independent generators of  $\mathbb{G}_q \subset \mathbb{Z}_p^*$ ,  $\Gamma : \{1, \dots, n\} \rightarrow \mathbb{G}_q$  an encoding of the selections into  $\mathbb{G}_q$ , and  $h : \mathbb{B}^* \rightarrow \mathbb{B}^\ell$  a collision-resistant hash function with output length  $\ell$ .

## 5.4. Non-Interactive Preimage Proofs

Non-interactive zero-knowledge proofs of knowledge are important building blocks in cryptographic protocol design. In a non-interactive *preimage proof*

$$\text{NIZKP}[(x) : y = \phi(x)]$$

for a one-way group homomorphism  $\phi : X \rightarrow Y$ , the prover proves knowledge of a secret preimage  $x = \phi^{-1}(y) \in X$  for a public value  $y \in Y$  [45]. The most common construction of a non-interactive preimage proof results from combining the  $\Sigma$ -protocol with the Fiat-Shamir heuristic [25]. Proofs constructed in this way are perfect zero-knowledge in the

random oracle model. In practical implementations, the random oracle is approximated with a collision-resistant hash function  $h$ .

Generating a preimage proof  $(t, s) \leftarrow \text{GenProof}_\phi(x, y)$  for  $\phi$  consists of picking a random value  $w \in_R X$  and computing a commitment  $t = \phi(w) \in Y$ , a challenge  $c = h(y, t)$ , and a response  $s = w - c \cdot x \in X$ . Verifying a proof includes computing  $c = h(y, t)$  and checking  $t = y^c \cdot \phi(s)$ . For a given proof  $\pi = (t, s)$ , this process is denoted by  $b \leftarrow \text{CheckProof}_\phi(\pi, y)$  for  $b \in \mathbb{B}$ . Clearly, we have

$$\text{CheckProof}_\phi(\text{GenProof}_\phi(x, y), y) = 1$$

for all  $x \in X$  and  $y = \phi(x) \in Y$ .

**Example 1: Schnorr Identification.** In a Schnorr identification scheme, the holder of a private credential  $x \in X$  proves knowledge of  $x = \phi^{-1}(y) = \log_g y$ , where  $g$  is a generator in a suitable group  $Y$  in which the DL assumption holds [52, 33]. This leads to one of the simplest and most fundamental instantiation of the above preimage proof,

$$\text{NIZKP}[(x) : y = g^x],$$

where  $\phi(x) = g^x$  is the exponential function to base  $g$ . For  $w \in_R X$ , the prover computes  $t = g^w$ ,  $c = h(t, y)$ , and  $s = w - c \cdot x$ , and the verifier checks  $\pi = (t, s)$  by  $t = y^c \cdot g^s$ . We will use this proof to demonstrate that voters are in possession of valid voting and confirmation credentials (see Section 6.4.4).

### 5.4.1. AND-Compositions

Preimage proofs for  $n$  different one-way homomorphisms  $\phi_i : X_i \rightarrow Y_i$ ,  $1 \leq i \leq n$ , can be reduced to a single preimage proof for a composed function  $\phi : X \rightarrow Y$  for  $X = X_1 \times \cdots \times X_n$  and  $Y = Y_1 \times \cdots \times Y_n$ , which is defined by  $\mathbf{y} = \phi(\mathbf{x}) = (\phi_1(x_1), \dots, \phi_n(x_n))$ , i.e.,  $\mathbf{x} = (x_1, \dots, x_n) \in X$  and  $\mathbf{y} = (y_1, \dots, y_n) \in Y$  are  $n$ -tuples. Therefore,  $\mathbf{w} = (w_1, \dots, w_n) \in X$ ,  $\mathbf{t} = (t_1, \dots, t_n) \in Y$ , and  $\mathbf{s} = (s_1, \dots, s_n) \in X$  are also  $n$ -tuples, whereas  $c$  remains a single value. This way of combining multiple preimage proofs into a single preimage proof is sometimes called *AND-composition*. The following two notations are therefore equivalent and can be used interchangeably:

$$\text{NIZKP}[(x_1, \dots, x_n) : \bigwedge_{i=1}^n y_i = \phi_i(x_i)] = \text{NIZKP}[(\mathbf{x}) : \mathbf{y} = \phi(\mathbf{x})].$$

An important special case of an AND-composition arises when all  $\phi_i : X \rightarrow Y_i$  have a common domain  $X$  and when all  $y_i = \phi_i(x)$  have the same preimage  $x \in X$ . The corresponding proof,

$$\text{NIZKP}[(x) : \bigwedge_{i=1}^n y_i = \phi_i(x)] = \text{NIZKP}[(x) : \mathbf{y} = \phi(x)],$$

is called *preimage equality proof*. In the special case of two exponential functions  $\phi_1(x) = g^x$  and  $\phi_2(x) = h^x$ , this demonstrates the equality of two discrete logarithms without revealing them [19].

As shown by the following list of examples, AND-compositions in general and preimage equality proofs in particular appear frequently in many different applications. Each example will be used at some point in this document.

**Example 2: Proof of Knowledge of Plaintext.** An AND-composition of two preimage proofs results from the ElGamal encryption scheme. The goal is to prove knowledge of the plaintext  $m$  and the randomization  $r$  for a given ElGamal ciphertext  $(a, b) \leftarrow \text{Enc}_{pk}(m, r)$ , which we can denote as

$$\text{NIZKP}[(m, r) : e = \text{Enc}_{pk}(m, r)] = \text{NIZKP}[(m, r) : (a, b) = (g^r, m \cdot pk^r)].$$

Since  $\text{Enc}_{pk}$  defines a homomorphism from  $\mathbb{G}_q \times \mathbb{Z}_q$  to  $\mathbb{G}_q \times \mathbb{G}_q$ , both the commitment  $t = (t_1, t_2) \in \mathbb{G}_q \times \mathbb{G}_q$  and the response  $s = (s_1, s_2) \in \mathbb{G}_q \times \mathbb{Z}_q$  are pairs of values. Generating the proof requires two and verifying the proof four exponentiations in  $\mathbb{G}_q$ . We will use it to prove that ballots have been encrypted with a fresh randomization (see Section 7.2).

**Example 3: Proof of Correct Decryption.** The decryption  $m \leftarrow \text{Dec}_{sk}(e)$  of an ElGamal ciphertext  $e = (a, b)$  defines a mapping from  $\mathbb{G}_q \times \mathbb{G}_q$  to  $\mathbb{G}_q$ , but this mapping is not homomorphic. The desired *proof of correct decryption*,

$$\text{NIZKP}[(sk) : m = \text{pk} = g^{sk} \wedge \text{Dec}_{sk}(e)] = \text{NIZKP}[(sk) : (m, pk) = (g^{sk}, a \cdot b^{-sk})],$$

which demonstrates that the correct decryption key  $sk$  has been used, can therefore not be treated directly as an application of a preimage proof. However, since  $m = a \cdot b^{-sk}$  can be rewritten as  $a/m = b^{sk}$ , we can achieve the same goal by

$$\text{NIZKP}[(sk) : (pk, a/m) = (g^{sk}, b^{sk})].$$

Note that this proof is a standard proof of equality of discrete logarithms. We will use it to prove the correctness of a partial decryption  $c_j = b^{sk_j}$ , where  $sk_j$  is a share of the private key  $sk$  (see Section 5.1.2).

**Example 4: Proof of Encrypted Plaintext.** For a given ElGamal ciphertext  $e = (a, b)$ , it is possible to prove that  $e$  contains a specific message  $m \in \mathbb{G}_q$  without revealing the encryption randomization. The desired *proof of encrypted plaintext*

$$\text{NIZKP}[(r) : e = \text{Enc}_{pk}(m, r)] = \text{NIZKP}[(r) : (a, b) = (m \cdot pk^r, g^r)]$$

can be transformed into

$$\text{NIZKP}[(r) : (a/m, b) = (pk^r, g^r)],$$

which again corresponds to a standard proof of equality of discrete logarithms. We will use it in the context of write-ins for proving that the voter selected a write-in candidate. If no write-in candidate has been selected, it is also used for proving that the write-in encryption is an encryption of 1 (see Chapter 9).

## 5.4.2. OR-Compositions

Consider  $n$  one-way homomorphisms  $\phi_i : X \rightarrow Y_i$ ,  $1 \leq i \leq n$ , with a common domain  $X$ . A disjunctive proof of knowing at least one of the  $n$  preimages,

$$\text{NIZKP}[(x) : \bigvee_{i=1}^n y_i = \phi_i(x)],$$

of values  $\mathbf{y} = (y_1, \dots, y_n)$  can not be reduced to a single preimage proof like in the case of an AND-composition. However, by simulating transcripts for the cases where no preimage is known, an *OR*-composition can be still be established for the general case.

Suppose that  $j \in \{1, \dots, n\}$  denotes the index of the value  $y_j = \phi_j(x)$ , for which the preimage  $x \in X$  is known, i.e., transcripts  $\pi_i = (t_i, c_i, s_i)$  are simulated for all  $i \neq j$  and a real transcript  $\pi_j = (t_j, c_j, s_j)$  is generated for  $y_j$ . The simulated transcripts and the real transcript are connected over a common challenge  $c = h(\mathbf{y}, \mathbf{t}) = \sum_{i=1}^n c_i$ , where  $\mathbf{t} = (t_1, \dots, t_n)$  denotes the vector of all  $n$  commitments  $t_i$ . In the simulated transcripts,  $s_i$  and  $c_i$  are selected at random and  $t_i = y_i^{c_i} \cdot \phi_i(s_i)$  is computed deterministically. In the real transcript,  $\omega_j$  is selected at random, whereas  $t_j = \phi_j(\omega_j)$ ,  $c_j = c - \sum_{i \neq j} c_i$ , and  $s_j = \omega_j - c_j \cdot x$  are computed deterministically. The full transcript  $\pi = (\mathbf{t}, \mathbf{c}, \mathbf{s})$  of such an *OR*-composition consists of the vectors  $\mathbf{t}$ ,  $\mathbf{c} = (c_1, \dots, c_n)$ , and  $\mathbf{s} = (s_1, \dots, s_n)$ .

**Example 5: Disjunctive Proof of Encrypted Plaintext.** Using an *OR*-composition, it is possible to prove that a given ElGamal ciphertext  $e = (a, b)$  contains one of several specific messages  $\{m_1, \dots, m_n\} \subseteq \mathbb{G}_q$  without revealing the encryption randomization. The desired *disjunctive proof of encrypted plaintext*

$$\begin{aligned} & NIZKP[(r) : e = \text{Enc}_{pk}(m, r) \wedge m \in \{m_1, \dots, m_n\}] \\ &= NIZKP[(r) : \bigvee_{i=1}^n e = \text{Enc}_{pk}(m_i, r)] = NIZKP[(r) : \bigvee_{i=1}^n (a/m_i, b) = (pk^r, g^r)] \end{aligned}$$

consists of  $n$  standard proofs of equality of discrete logarithms. We will use it in the context of write-ins to prove that the voter selected one of several write-in candidates (see Chapter 9).

### 5.4.3. Combining AND- and OR-Compositions

In the example of the previous subsection, we observe that  $(a/m_i, b) = (pk^r, g^r)$  can be written as a conjunction  $(a/m_i = pk^r) \wedge (b = g^r)$ , which implies that the *OR*-composition is actually an *OR/AND*-composition of  $2n$  single preimage proofs. By placing  $b = g^r$  outside the brackets, the proof can also be transformed into an *AND/OR*-composition  $NIZKP[(r) : (b = g^r) \wedge \bigvee_{i=1}^n (a/m_i = pk^r)]$  of  $n + 1$  preimage proofs, which leads to a more compact transcript and therefore makes the proof generation and verification more efficient. This example shows that arbitrary combinations of *AND*- and *OR*-compositions may be of interest to cover many more applications.

The general principle when combining *AND*- and *OR*-compositions into arbitrary monotone Boolean formulae (no negations) remains the same [10]: branches of an *AND*-composition use the same challenge  $c$ , whereas branches in an *OR*-composition use different challenges, such that all of them except one can be chosen freely. As a consequence, the corresponding *AND/OR*-tree needs to be traversed twice. In the first traversal round, commitments are computed for branches with known preimages, whereas transcripts are simulated for branches with unknown preimages. All commitments together are then used to compute the top-level commitment, which is used in the second traversal round to compute the remaining challenges and responses. Note that a single tree traversal is sufficient to verify such proofs.

**Example 6. CNF-Composition.** Consider the following toy example of a combined composition of four individual preimage proofs,

$$\text{NIZKP}[(x_1, x_2) : (y_{11} = \phi_{11}(x_1) \vee y_{12} = \phi_{12}(x_1)) \wedge (y_{21} = \phi_{21}(x_2) \vee y_{22} = \phi_{22}(x_2))],$$

in which  $x_1$  is the known preimage of  $y_{12}$  and  $x_2$  is the known preimage of  $y_{22}$ . Therefore, transcripts for  $y_{11}$  and  $y_{21}$  need to be simulated in the first round of traversing the tree. For this, values  $c_{11}$ ,  $s_{11}$ ,  $c_{21}$ , and  $s_{21}$  are picked at random, and simulated commitments  $t_{11} = y_{11}^{c_{11}} \cdot \phi_{11}(s_{11})$  and  $t_{21} = y_{21}^{c_{21}} \cdot \phi_{21}(s_{21})$  are computed deterministically. The real commitments  $t_{12} = \phi_{12}(\omega_1)$  and  $t_{22} = \phi_{22}(\omega_2)$  are computed based on random values  $\omega_1$  and  $\omega_2$ . This leads to a combined commitment  $\mathbf{t} = ((t_{11}, t_{12}), (t_{21}, t_{22}))$ , which has the same structure as the public input  $\mathbf{y} = ((y_{11}, y_{12}), (y_{21}, y_{22}))$ . By computing the top-level challenge  $c = h(\mathbf{y}, \mathbf{t})$ , the second traversal round can be started. This involves the computation of sub-challenges  $c_{12} = c - c_{11}$  and  $c_{22} = c - c_{21}$  and corresponding responses  $s_{12} = \omega_1 - c_{12}x_1$  and  $s_{22} = \omega_2 - c_{22}x_2$ . Together with  $\mathbf{t}$ , the resulting tuples  $\mathbf{c} = ((c_{11}, c_{12}), (c_{21}, c_{22}))$  and  $\mathbf{s} = ((s_{11}, s_{12}), (s_{21}, s_{22}))$  form the top-level proof transcript  $\pi = (\mathbf{t}, \mathbf{c}, \mathbf{s})$ . Verifying  $\pi$  requires computing the top-level challenge  $c = h(\mathbf{y}, \mathbf{t})$ , verifying the consistency of the sub-challenges  $c = c_{11} + c_{12} = c_{21} + c_{22}$ , and finally checking  $t_{ij} = y_{ij}^{c_{ij}} \cdot \phi_{ij}(s_{ij})$  for all  $i, j \in \{1, 2\}$ .

## 5.5. Wikström's Shuffle Proof

A *cryptographic shuffle* of a list  $\mathbf{e} = (e_1, \dots, e_N)$  of ElGamal encryptions  $e_i \leftarrow \text{Enc}_{pk}(m_i, r_i)$  is another list of ElGamal encryptions  $\tilde{\mathbf{e}} = (\tilde{e}_1, \dots, \tilde{e}_N)$ , which contains the same plaintexts  $m_1, \dots, m_N$  in permuted order. Such a shuffle can be generated by selecting a random permutation  $\psi : \{1, \dots, N\} \rightarrow \{1, \dots, N\}$  from the set  $\Psi_N$  of all such permutations (e.g., using Knuth's shuffle algorithm [38]) and by computing re-encryptions  $\tilde{e}_i \leftarrow \text{ReEnc}_{pk}(e_j, \tilde{r}_j)$  for  $j = \psi(i)$ . We write

$$\tilde{\mathbf{e}} \leftarrow \text{Shuffle}_{pk}(\mathbf{e}, \tilde{\mathbf{r}}, \psi)$$

for an algorithm performing this task, where  $\tilde{\mathbf{r}} = (\tilde{r}_1, \dots, \tilde{r}_N)$  denotes the randomization used to re-encrypt the input ciphertexts. Multiple parties performing a sequence of cryptographic shuffles is called *mix-net*.

Proving the correctness of a cryptographic shuffle can be realized by proving knowledge of  $\psi$  and  $\tilde{\mathbf{r}}$ , which generate  $\tilde{\mathbf{e}}$  from  $\mathbf{e}$  in a cryptographic shuffle:

$$\text{NIZKP}[(\psi, \tilde{\mathbf{r}}) : \tilde{\mathbf{e}} = \text{Shuffle}_{pk}(\mathbf{e}, \tilde{\mathbf{r}}, \psi)].$$

Unfortunately, since  $\text{Shuffle}_{pk}$  does not define a group homomorphism, we can not apply the standard technique for preimage proofs. Therefore, the strategy of what follows is to find an equivalent formulation using a homomorphism.

The shuffle proof according to Wikström and Terelius consists of two parts, an offline and an online proof. In the offline proof, the prover computes a commitment  $c \leftarrow \text{Com}(\psi, \mathbf{r})$  and proves that  $c$  is a commitment to a permutation matrix. In the online proof, the prover demonstrates that the committed permutation matrix has been used in the shuffle to obtain  $\tilde{\mathbf{e}}$  from  $\mathbf{e}$ . The two proofs can be kept separate, but combining them into a single proof

results in a slightly more efficient method. Here, we only present the combined version of the two proofs and we restrict ourselves to the case of shuffling ElGamal ciphertexts.

From a top-down perspective, Wikström's shuffle proof can be seen as a two-layer proof consisting of a top layer responsible for preparatory work such as computing the commitment  $\mathbf{c} \leftarrow \text{Com}(\psi, \mathbf{r})$  and a bottom layer computing a standard preimage proof.

### 5.5.1. Preparatory Work

There are two fundamental ideas behind Wikström's shuffle proof. The first idea is based on a simple theorem that states that if  $\mathbf{B}_\psi = (b_{ij})_{N \times N}$  is an  $N$ -by- $N$  matrix over  $\mathbb{Z}_q$  and  $(x_1, \dots, x_N)$  a vector of  $N$  independent variables, then  $\mathbf{B}_\psi$  is a permutation matrix if and only if  $\sum_{j=1}^N b_{ij} = 1$ , for all  $i \in \{1, \dots, N\}$ , and  $\prod_{i=1}^N \sum_{j=1}^N b_{ij} x_j = \prod_{i=1}^N x_i$ . The first condition means that the elements of each row of  $\mathbf{B}_\psi$  must sum up to one, while the second condition requires that  $\mathbf{B}_\psi$  has exactly one non-zero element in each row.

Based on this theorem, the general proof strategy is to compute a permutation commitment  $\mathbf{c} \leftarrow \text{Com}(\psi, \mathbf{r})$  and to construct a zero-knowledge argument that the two conditions of the theorem hold for  $\mathbf{B}_\psi$ . This implies then that  $\mathbf{c}$  is a commitment to a permutation matrix without revealing anything about  $\psi$  or  $\mathbf{B}_\psi$ .

For  $\mathbf{c} = (c_1, \dots, c_N)$ ,  $\mathbf{r} = (r_1, \dots, r_N)$ , and  $\bar{r} = \sum_{j=1}^N r_j$ , the first condition leads to the following equality:

$$\prod_{j=1}^N c_j = \prod_{j=1}^N g^{r_j} \prod_{i=1}^N h_i^{b_{ij}} = g^{\sum_{j=1}^N r_j} \prod_{i=1}^N h_i^{\sum_{j=1}^N b_{ij}} = g^{\bar{r}} \prod_{i=1}^N h_i = \text{Com}(\mathbf{1}, \bar{r}). \quad (5.2)$$

Similarly, for arbitrary values  $\mathbf{u} = (u_1, \dots, u_N) \in \mathbb{Z}_q^N$ ,  $\tilde{\mathbf{u}} = (\tilde{u}_1, \dots, \tilde{u}_N) \in \mathbb{Z}_q^N$ , with  $\tilde{u}_i = \sum_{j=1}^N b_{ij} u_j = u_j$  for  $j = \psi(i)$ , and  $r = \sum_{j=1}^N r_j u_j$ , the second condition leads to two equalities:

$$\prod_{i=1}^N \tilde{u}_i = \prod_{j=1}^N u_j, \quad (5.3)$$

$$\begin{aligned} \prod_{j=1}^N c_j^{u_j} &= \prod_{j=1}^N (g^{r_j} \prod_{i=1}^N h_i^{b_{ij}})^{u_j} = g^{\sum_{j=1}^N r_j u_j} \prod_{i=1}^N h_i^{\sum_{j=1}^N b_{ij} u_j} = g^r \prod_{i=1}^N h_i^{\tilde{u}_i} \\ &= \text{Com}(\tilde{\mathbf{u}}, r), \end{aligned} \quad (5.4)$$

By proving that (5.2), (5.3), and (5.4) hold, and from the independence of the generators, it follows that both conditions of the theorem are true and finally that  $\mathbf{c}$  is a commitment to a permutation matrix. In the interactive version of Wikström's proof, the prover obtains  $\mathbf{u} = (u_1, \dots, u_N) \in \mathbb{Z}_q^N$  in an initial message from the verifier, but in the non-interactive version we derive these values from the public inputs, for example by computing  $u_i \leftarrow \text{Hash}((\mathbf{e}, \tilde{\mathbf{e}}, \mathbf{c}), i)$ .

The second fundamental idea of Wikström's proof is based on the homomorphic property of the ElGamal encryption scheme and the following observation for values  $\mathbf{u}$  and  $\tilde{\mathbf{u}}$  defined

in the same way as above:

$$\begin{aligned} \prod_{i=1}^N (\tilde{e}_i)^{\tilde{u}_i} &= \prod_{j=1}^N \text{ReEnc}_{pk}(e_j, \tilde{r}_j)^{u_j} = \prod_{j=1}^N \text{ReEnc}_{pk}(e_j^{u_j}, \tilde{r}_j u_j) \\ &= \text{ReEnc}_{pk}\left(\prod_{j=1}^N e_j^{u_j}, \sum_{j=1}^N \tilde{r}_j u_j\right) = \text{Enc}_{pk}(1, \tilde{r}) \cdot \prod_{j=1}^N e_j^{u_j}, \end{aligned} \quad (5.5)$$

for  $\tilde{r} = \sum_{j=1}^N \tilde{r}_j u_j$ . By proving (5.5), it follows that every  $\tilde{e}_i$  is a re-encryption of  $e_j$  for  $j = \psi(i)$ . This is the desired property of the cryptographic shuffle. By putting (5.2) to (5.5) together, the shuffle proof can therefore be rewritten as follows:

$$\text{NIZKP} \left[ (\bar{r}, r, \tilde{r}, \tilde{\mathbf{u}}) : \begin{array}{l} \prod_{j=1}^N c_j = \text{Com}(\mathbf{1}, \bar{r}) \\ \wedge \prod_{i=1}^N \tilde{u}_i = \prod_{j=1}^N u_j \\ \wedge \prod_{j=1}^N c_j^{u_j} = \text{Com}(\tilde{\mathbf{u}}, r) \\ \wedge \prod_{i=1}^N (\tilde{e}_i)^{\tilde{u}_i} = \text{Enc}_{pk}(1, \tilde{r}) \cdot \prod_{j=1}^N e_j^{u_j} \end{array} \right].$$

The last step of the preparatory work results from replacing in the above expression the equality of products,  $\prod_{i=1}^N \tilde{u}_i = \prod_{j=1}^N u_j$ , by an equivalent expression based on a chained list  $\hat{\mathbf{c}} = \{\hat{c}_1, \dots, \hat{c}_N\}$  of Pedersen commitments with different generators. For  $\hat{c}_0 = h$  and random values  $\hat{\mathbf{r}} = (\hat{r}_1, \dots, \hat{r}_N) \in \mathbb{Z}_q^N$ , we define  $\hat{c}_i = g^{\hat{r}_i} \hat{c}_{i-1}^{\tilde{u}_i}$ , which leads to  $\hat{c}_N = \text{Com}(u, \hat{r})$  for  $u = \prod_{i=1}^N u_i$  and

$$\hat{r} = \sum_{i=1}^N \hat{r}_i \prod_{j=i+1}^N \tilde{u}_j.$$

Applying this replacement leads to the following final result, on which the proof construction is based:

$$\text{NIZKP} \left[ (\bar{r}, \hat{r}, r, \tilde{r}, \hat{\mathbf{r}}, \tilde{\mathbf{u}}) : \begin{array}{l} \prod_{j=1}^N c_j = \text{Com}(\mathbf{1}, \bar{r}) \\ \wedge \hat{c}_N = \text{Com}(u, \hat{r}) \wedge \left[ \bigwedge_{i=1}^N (\hat{c}_i = g^{\hat{r}_i} \hat{c}_{i-1}^{\tilde{u}_i}) \right] \\ \wedge \prod_{j=1}^N c_j^{u_j} = \text{Com}(\tilde{\mathbf{u}}, r) \\ \wedge \prod_{i=1}^N (\tilde{e}_i)^{\tilde{u}_i} = \text{Enc}_{pk}(1, \tilde{r}) \cdot \prod_{j=1}^N e_j^{u_j} \end{array} \right].$$

To summarize the preparatory work for the proof generation, we give a list of all necessary computations:

- Pick  $\mathbf{r} = (r_1, \dots, r_N) \in_R \mathbb{Z}_q^N$  and compute  $\mathbf{c} \leftarrow \text{Com}(\psi, \mathbf{r})$ .
- For  $i = 1, \dots, N$ , compute  $u_i \leftarrow \text{Hash}((\mathbf{e}, \tilde{\mathbf{e}}, \mathbf{c}), i)$ , let  $\tilde{u}_i = u_{\psi(i)}$ , pick  $\hat{r}_i \in_R \mathbb{Z}_q$ , and compute  $\hat{c}_i = g^{\hat{r}_i} \hat{c}_{i-1}^{\tilde{u}_i}$ .
- Let  $\hat{\mathbf{r}} = (\hat{r}_1, \dots, \hat{r}_N)$  and  $\hat{\mathbf{c}} = (\hat{c}_1, \dots, \hat{c}_N)$ .
- Compute  $\bar{r} = \sum_{j=1}^N r_j$ ,  $\hat{r} = \sum_{i=1}^N \hat{r}_i \prod_{j=i+1}^N \tilde{u}_j$ ,  $r = \sum_{j=1}^N r_j u_j$ , and  $\tilde{r} = \sum_{j=1}^N \tilde{r}_j u_j$ .

Note that  $\hat{r}$  can be computed in linear time by generating the values  $\prod_{j=i+1}^N \tilde{u}_j$  in an incremental manner by looping backwards over  $j = N, \dots, 1$ .

### 5.5.2. Preimage Proof

By rearranging all public values to the left-hand side and all secret values to the right-hand side of each equation, we can derive a homomorphic one-way function from the final expression of the previous subsection. In this way, we obtain the homomorphic function

$$\begin{aligned} \phi(x_1, x_2, x_3, x_4, \hat{\mathbf{x}}, \tilde{\mathbf{x}}) \\ = (g^{x_1}, g^{x_2}, \text{Com}(\tilde{\mathbf{x}}, x_3), \text{ReEnc}_{pk}(\prod_{i=1}^N (\tilde{e}_i)^{\tilde{x}_i}, -x_4), (g^{\hat{x}_1} \hat{c}_0^{\tilde{x}_1}, \dots, g^{\hat{x}_N} \hat{c}_{N-1}^{\tilde{x}_N})), \end{aligned}$$

which maps inputs  $(x_1, x_2, x_3, x_4, \hat{\mathbf{x}}, \tilde{\mathbf{x}}) \in X$  of size  $2N + 4$  into outputs

$$(y_1, y_2, y_3, y_4, \hat{\mathbf{y}}) = \phi(x_1, x_2, x_3, x_4, \hat{\mathbf{x}}, \tilde{\mathbf{x}}) \in Y$$

of size  $N + 5$ , where

$$\begin{aligned} X &= \mathbb{Z}_q \times \mathbb{Z}_q \times \mathbb{Z}_q \times \mathbb{Z}_q \times \mathbb{Z}_q^N \times \mathbb{Z}_q^N \\ Y &= \mathbb{G}_q \times \mathbb{G}_q \times \mathbb{G}_q \times \mathbb{G}_q^2 \times \mathbb{G}_q^N \end{aligned}$$

denote the domain and the co-domain of  $\phi$ , respectively. Note that we slightly modified the order of the five sub-functions of  $\phi$  for better readability. By applying this function to the secret values  $(\bar{r}, \hat{r}, r, \tilde{r}, \hat{\mathbf{r}}, \tilde{\mathbf{u}}) \in X$ , we get a tuple of public values,

$$(\bar{c}, \hat{c}, \tilde{c}, \tilde{e}, \hat{\mathbf{c}}) = \left( \frac{\prod_{j=1}^N c_j}{\prod_{j=1}^N h_j}, \frac{\hat{c}_N}{h^u}, \prod_{j=1}^N c_j^{u_j}, \prod_{j=1}^N e_j^{u_j}, (\hat{c}_1, \dots, \hat{c}_N) \right) \in Y,$$

which can be derived from the public inputs  $\mathbf{e}, \tilde{\mathbf{e}}, \mathbf{c}, \hat{\mathbf{c}}$ , and  $pk$  (and from  $\mathbf{u}$ , which is derived from  $\mathbf{e}, \tilde{\mathbf{e}}$ , and  $\mathbf{c}$ ).

To summarize, we have a homomorphic one-way function  $\phi : X \rightarrow Y$ , secret values  $x = (\bar{r}, \hat{r}, r, \tilde{r}, \hat{\mathbf{r}}, \tilde{\mathbf{u}}) \in X$ , and public values  $y = (\bar{c}, \hat{c}, \tilde{c}, \tilde{e}, \hat{\mathbf{c}}) = \phi(x) \in Y$ . We can therefore generate a non-interactive preimage proof

$$\text{NIZKP} \left[ \begin{array}{l} \bar{c} = g^{\bar{r}} \wedge \hat{c} = g^{\hat{r}} \wedge \tilde{c} = \text{Com}(\tilde{\mathbf{u}}, r) \\ (\bar{r}, \hat{r}, r, \tilde{r}, \hat{\mathbf{r}}, \tilde{\mathbf{u}}) : \wedge \tilde{e} = \text{ReEnc}_{pk}(\prod_{i=1}^N (\tilde{e}_i)^{\tilde{u}_i}, -\tilde{r}) \\ \wedge \left[ \bigwedge_{i=1}^N (\hat{c}_i = g^{\hat{r}_i} \hat{c}_{i-1}^{\tilde{u}_i}) \right] \end{array} \right], \quad (5.6)$$

using the standard procedure from Section 5.4. The result of such a proof generation,  $(t, s) \leftarrow \text{GenProof}_\phi(x, y)$ , consists of two values  $t = \phi(w) \in Y$  of size  $N + 5$  and  $s = \omega - c \cdot x \in X$  of size  $2N + 4$ , which we obtain from picking  $w \in_R X$  (of size  $2N + 4$ ) and computing  $c = \text{Hash}(y, t)$ . Alternatively, a different  $c = \text{Hash}(y', t)$  could be derived directly from the public values  $y' = (\mathbf{e}, \tilde{\mathbf{e}}, \mathbf{c}, \hat{\mathbf{c}}, pk)$ , which has the advantage that  $y = (\bar{c}, \hat{c}, \tilde{c}, \tilde{e}, \hat{\mathbf{c}})$  needs not to be computed explicitly during the proof generation.

This preimage proof, together with the two lists of commitments  $\mathbf{c}$  and  $\hat{\mathbf{c}}$ , leads to the desired non-interactive shuffle proof  $\text{NIZKP}[(\psi, \tilde{\mathbf{r}}) : \tilde{\mathbf{e}} = \text{Shuffle}_{pk}(\mathbf{e}, \tilde{\mathbf{r}}, \psi)]$ . We denote the generation and verification of such a proof  $\tilde{\pi} = (t, s, \mathbf{c}, \hat{\mathbf{c}})$  by

$$\begin{aligned} \tilde{\pi} &\leftarrow \text{GenProof}_{pk}(\mathbf{e}, \tilde{\mathbf{e}}, \tilde{\mathbf{r}}, \psi) \\ b &\leftarrow \text{CheckProof}_{pk}(\tilde{\pi}, \mathbf{e}, \tilde{\mathbf{e}}). \end{aligned}$$

respectively. Corresponding algorithms are depicted in Alg. 8.51 and Alg. 8.55. Note that generating the proof requires  $7N + 4$  and verifying the proof  $9N + 11$  modular exponentiations in  $\mathbb{G}_q$ . The proof itself consists of  $5N + 9$  elements ( $2N + 4$  elements from  $\mathbb{Z}_q$  and  $3N + 5$  elements from  $\mathbb{G}_q$ ).

## 5.6. Schnorr Signatures

The *Schnorr signature scheme* consists of a triple  $(\text{KeyGen}, \text{Sign}, \text{Verify})$  of algorithms, which operate on a cyclic group for which the DL problem is believed to be hard [52]. A common choice is a prime-order subgroup  $\mathbb{G}_q$  of the multiplicative group  $\mathbb{Z}_p^*$  of integers modulo  $p$ , where the primes  $p = kq + 1$  (for  $k \geq 2$ ) and  $q$  are large enough to resist all known methods for solving the discrete logarithm problem. In this particular setting, the public parameters of a Schnorr signature scheme are the values  $p$  and  $q$ , a generator  $g \in \mathbb{G}_q \setminus \{1\}$ , and a cryptographic hash function  $h : \mathbb{B}^* \rightarrow \mathbb{B}^\ell$ . Note that the output length  $\ell$  of the hash function depends on the scheme's security parameter.

A key pair in the Schnorr signature scheme is a tuple  $(sk, pk) \leftarrow \text{KeyGen}()$ , where  $sk \in_R \mathbb{Z}_q$  is the randomly chosen private signature key and  $pk = g^{sk} \in \mathbb{G}_q$  the corresponding public verification key. If  $m \in \mathbb{B}^*$  denotes the message to sign and  $r \in_R \mathbb{Z}_q$  a random value, then a Schnorr signature

$$(c, s) \leftarrow \text{Sign}_{sk}(m, r) \in \mathbb{B}^\ell \times \mathbb{Z}_q$$

consists of two values  $c = h(g^r, m)$  and  $s = r - c \cdot sk$ . Using the public key  $sk$ , a given signature  $\sigma = (c, s)$  of  $m$  can be verified by

$$b \leftarrow \text{Verify}_{pk}(\sigma, m) = \begin{cases} 1, & \text{if } h(pk^c \cdot g^s, m) = c, \\ 0, & \text{otherwise.} \end{cases}$$

For any given key pair  $(sk, pk) \leftarrow \text{KeyGen}()$ , it is easy to show that  $\text{Verify}_{pk}(\text{Sign}_{sk}(m, r), m) = 1$  holds for all  $m \in \mathbb{B}^*$  and  $r \in \mathbb{Z}_q$ . Note that a Schnorr signature is very similar to a non-interactive zero-knowledge proof  $\text{NIZKP}[(sk) : pk = g^{sk}]$ , in which  $m$  is passed as an additional input to the Fiat-Shamir hash function (a few other subtle differences are due to different traditions of describing Schnorr signatures and non-interactive zero-knowledge proofs in the literature).

Assuming that the DL problem is hard in the chosen group, the Schnorr signature scheme is provably EUF-CMA secure in the random oracle model. Due to (expired) patent restrictions, Schnorr signatures have been standardized only recently and only for elliptic curves [1, 7]. As a consequence, despite multiple advantages over other DL-based schemes such as DSA (which is not provably secure in the random oracle model), they are not yet very common in practical applications.

## 5.7. Hybrid Encryption and Key-Encapsulation

For large messages  $m \in \mathcal{B}^*$ , public-key encryption schemes such as ElGamal are often not efficient enough. This is the motivation for constructing hybrid encryption schemes, which

combine the advantages of (asymmetric) public-key encryption schemes with the advantages of (symmetric) secret-key encryption schemes. The idea is to use a *key-encapsulation mechanism* (KEM) to generate and encapsulate an ephemeral secret key  $k \in \mathbb{B}^\ell$ , which is used to encrypt  $m$  symmetrically. For a key pair  $(sk, pk) \leftarrow \text{KeyGen}()$ , the result of a hybrid encryption is a ciphertext  $(c, c') \leftarrow \text{Enc}_{pk}(m)$ , which consists of the encapsulated key  $c$  obtained from  $(c, k) \leftarrow \text{Encaps}_{pk}()$  and the symmetric ciphertext  $c' \leftarrow \text{Enc}'_k(m)$ . The decryption  $m \leftarrow \text{Dec}_{sk}(c, c')$  works in the opposite manner, i.e., first the symmetric key  $k \leftarrow \text{Decaps}_{sk}(c)$  is reconstructed from  $c$  and then the plaintext message  $m \leftarrow \text{Dec}'_k(c')$  is decrypted from  $c'$  using  $k$ . Note that a triple of algorithms  $(\text{KeyGen}, \text{Enc}, \text{Dec})$  constructed in this way from a key-encapsulation mechanism  $(\text{Encaps}, \text{Decaps})$  and a secret-key encryption scheme  $(\text{Enc}', \text{Dec}')$  is a public-key encryption scheme. For this general construction, IND-CPA and IND-CCA security can be proven depending on the properties of the underlying schemes [37].

A simple KEM construction operates on a cyclic group for which at least the CDH problem is believed to be hard. A common choice is a prime-order subgroup  $\mathbb{G}_q$  of the multiplicative group  $\mathbb{Z}_p^*$  of integers modulo  $p$ , where the  $p = kq + 1$  (for  $k \geq 2$ ) and  $q$  are large primes. In this particular setting, the public parameters of the KEM are the values  $p$  and  $q$ , a generator  $g \in \mathbb{G}_q \setminus \{1\}$ , and a cryptographic hash function  $h : \mathbb{B}^* \rightarrow \mathbb{B}^\ell$  with output length  $\ell$  (which corresponds to the length of the symmetric key  $k$  and therefore depends on the security parameter). Note that this setting is identical to the setting of the above Schnorr signature scheme, except for the slightly stronger computational assumption. A key pair in this setting consists of two values  $sk \in_R \mathbb{Z}_q$  and  $pk = g^{sk} \in \mathbb{G}_q$ , and key encapsulation generates a pair of values  $c = g^r$  and  $k = h(pk^r)$ , where  $r \in_R \mathbb{Z}_q$  is chosen at random. Using the private key  $sk$ , the symmetric key  $k = h(c^{sk}) = h(pk^r)$  can then be reconstructed from  $c$ . Note that both key encapsulation and decapsulation require a single exponentiation in  $\mathbb{G}_q$ .

Relative to the above KEM algorithms  $\text{Encaps}$  and  $\text{Decaps}$ , a proof for CPA-security can be based either on DDH (standard model) or CDH (random oracle model) [37]. However, by combining this KEM with a practical block cipher such as AES and an appropriate mode of operation (and possibly a suitable padding algorithm), provable security is replaced by practical security, i.e., it is assumed that the practical block cipher is a good approximation of an ideal block cipher [22]. Nevertheless, given the significant efficiency benefits, instantiations based on current standards such as AES are commonly accepted and widely used in practice.

Part III.  
Protocol Specification

## 6. General Protocol Design

The goal of this chapter is to introduce the general design of the cryptographic voting protocol, which is an extension of the protocol presented in [31]. We introduce the involved parties, describe their roles, and define the communication channels over which they exchange messages during a protocol execution. We also define the adversary model and the underlying trust assumptions. The goal of the protocol design is to meet the requirements listed in Section 1.1 based on the adversary model and the trust assumptions. To define the cryptographic setting for a given election event, we give a comprehensive list of security and election parameters, which must be fixed before each protocol execution. Finally, we discuss some technical preliminaries that are necessary for understanding the details of the protocol's technical concept.

### 6.1. Parties and Communication Channels

In our protocol, we consider six different types of parties. A party can be a human being, a computer, a human being controlling a computer, or even a combination of multiple human beings and computers. In each of these cases, we consider them as atomic entities with distinct tasks and responsibilities. Here is the list of parties we consider:

- The *election administrator* is responsible for setting up an election event. This includes tasks such as defining the electoral roll, the number of elections, the set of candidates in each election, and the eligibility of each voter in each election (see Section 6.3.2). At the end of the election process, the election administrator determines and publishes the final election result.
- A group of *election authorities* guarantees the integrity and privacy of the votes submitted during the election period. They are numbered with indices  $j \in \{1, \dots, s\}$ ,  $s \geq 1$ . Before every election event, they establish jointly a public ElGamal encryption key  $pk$ . They also generate the credentials and codes to be printed on the voting cards. During vote casting, they respond to the submitted ballots and confirmations. At the end of the election period, they perform a cryptographic shuffle of the encrypted votes. Finally, they use their private key shares  $sk_j$  to decrypt the votes in a distributed manner.
- The *printing authority* is responsible for printing the voting cards and delivering them to the voters. They receive the data necessary for generating the voting cards from the bulletin board and the election authorities.
- The *voters* are the actual human users of the system. They are numbered with indices  $i \in \{1, \dots, N_E\}$ ,  $N_E \geq 0$ . Prior to an election event, they receive the voting card

from the printing authority, which they can use to cast and confirm a vote during the election period using their voting client.

- The *voting client* is a machine used by some voter to conduct the vote casting and confirmation process. Typically, this machine is either a desktop, notebook, or tablet computer with a network connection and enough computational power to perform cryptographic computations. The strict separation between voter and voting client is an important precondition for the protocol's security concept.
- The *bulletin board* is the central communication unit of the system. It implements a broadcast channel with memory among the parties involved in the protocol [35]. For this, it keeps track of all the messages received during the protocol execution. The messages from the election administrator and the election authorities are kept in separate dedicated sections, which implies that bulletin board can authenticate them unambiguously. The entire election data stored by the bulletin board defines the input of the verification process.

An overview of the involved parties is given in Figure 6.1, together with the necessary communication channels between them. It depicts the central role of the bulletin board as a communication hub. The election administrator, for example, only communicates with the bulletin board. Since only public messages are sent to the bulletin board, none of its input or output channels is confidential. As indicated in Figure 6.1 by means of a padlock, confidential channels only exist from the election authorities to the printing authority and from the printing authority to the voters (and between the voter and the voting client). The channel from the printing authority to the voters consists of sending a personalized voting card by postal mail.

We assume that the election administrator and the election authorities are in possession of a private signature key, which they use to sign all messages sent to the bulletin board. Corresponding output channels are therefore authentic. In Section 7.4, we give further details on how the presumed channel security can be achieved in practice, and in Section 8.5, we give corresponding pseudo-code algorithms.

A special case is the channel between the voter and the voting client, which exists in form of the device's user interface and the voter's interaction with the device. We assume that this channel is confidential. Note that the bandwidth of this channel is obviously not very high. All other channels are assumed to be efficient enough for transmitting the messages and the signatures sufficiently fast.

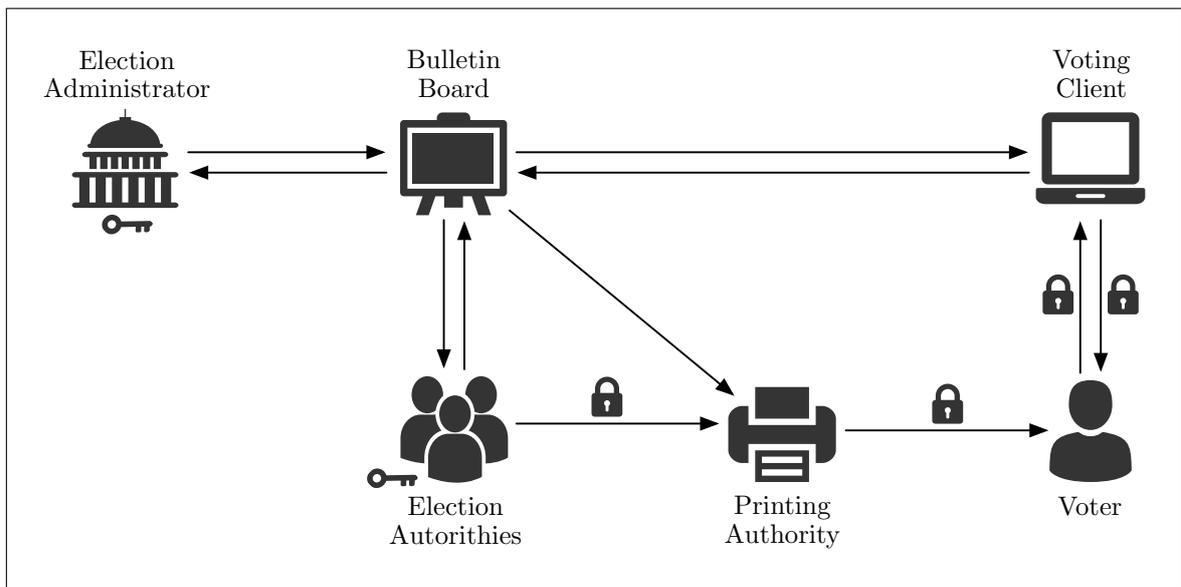


Figure 6.1.: Overview of the parties and communication channels.

## 6.2. Adversary Model and Trust Assumptions

We assume that the general adversarial goal is to break the integrity or secrecy of the votes, but not to influence the election outcome via bribery or coercion. We consider *covert adversaries*, which may arbitrarily interfere with the voting process or deviate from the protocol specification to reach their goals, but only if such attempts are likely to remain undetected [9]. Voters and authorities are potential covert adversaries, as well as any external party. This includes adversaries trying to spread dedicated malware to gain control over the voting clients or to break into the systems operated by the election administrator, the election authorities, or the bulletin board.

All parties are polynomially bounded and thus incapable of solving supposedly hard problems such as the DDH problem or breaking cryptographic primitives such as contemporary hash algorithms. This implies that adversaries cannot efficiently decrypt ElGamal ciphertexts or generate valid non-interactive zero-knowledge proofs without knowing the secret inputs. For making the system resistant against attacks of that kind, it is necessary to select the cryptographic parameters of Section 6.3 with much care and in accordance with current recommendations (see Chapter 10).

For preparing and conducting an election event, as well as for computing the final election result, we assume that at least one honest election authority is following the protocol faithfully. In other words, we take into account that dishonest election authorities may collude with the adversary (willingly or unwillingly), but not all of them in the same election event. Trust assumptions like this are common in cryptographic voting protocols, but they may be difficult to implement in practice. A difficult practical problem is to guarantee that the authorities act independently, which implies, for example, that they use software written by independent developers and run them on hardware from independent manufacturers. This document does not specify conditions for the election authorities to reach a satisfactory degree of independence.

There are two very strong trust assumptions in our protocol. The first one is attributed to the voting client, which is assumed not to be corrupted by an adversary trying to attack vote privacy. Since the voting client learns the plaintext vote from the voter during the vote casting process, it is obvious that vote privacy can not be guaranteed in the presence of a corrupted device, for instance one that is infiltrated with malware. This is one of the most important unsolved problems in any approach, in which voter's are allowed to prepare and submit their votes on their own (insecure) devices.

The second very strong trust assumption in our protocol is attributed to the printing authority. For printing the voting cards in the pre-election phase, the printing authority receives very sensitive information from the election authorities, for example the credentials for submitting a vote or the verification codes for the candidates. In principle, knowing this information allows the submission of votes on behalf of eligible voters. Exploiting this knowledge would be noticed by the voters when trying to submit a ballot, but obviously not by voters abstaining from voting. Even worse, if check is given access to the verification codes, it can easily bypass the cast-as-intended verification mechanism, i.e., voters can no longer detect vote manipulations on the voting client. These scenarios exemplify the strength of the trust assumptions towards the printing authority, which after all constitutes a single-point-of-failure in the system. Given the potential security impact in case of a failure, it is important to use extra care when selecting the people, the technical infrastructure (computers, software, network, printers, etc.), and the business processes for providing this service. In this document, we will give a detailed functional specification of the printing authority (see Section 8.2), but we will not recommend measures for establishing a sufficient amount of trust.

### 6.3. System Parameters

The specification of the cryptographic voting protocol relies on a number of system parameters, which need to be fixed for every election event. There are two categories of parameters. The first category consists of *security parameters*, which define the security of the system from a cryptographic point of view. They are likely to remain unchanged over multiple election events until external requirements such as the desired level of protection or key length recommendations from well-known organizations are revised. The second category of *election parameters* define the particularities of every election event such as the number of eligible voters or the candidate list. In our subsequent description of the protocol, we assume that the security parameters are known to everyone, whereas the election parameters are published on the bulletin board by the election administrator. Knowing the full set of all parameters is a precondition for verifying an election result based on the data published on the bulletin board.

#### 6.3.1. Security Parameters

The security of the system is determined by four principal security parameters. As the resistance of the system against attackers of all kind depends strongly on the actual choice of these parameters, they need to be selected with much care. Note that they impose strict lower bounds for all other security parameters.

- The *minimal privacy*  $\sigma$  defines the amount of computational work for a polynomially bounded adversary to break the privacy of the votes to be greater or equal to  $c \cdot 2^\sigma$  for some constant value  $c > 0$  (under the given trust assumptions of Section 6.2). This is equivalent to brute-force searching a key of length  $\sigma$  bits. Recommended values today are  $\sigma = 112$ ,  $\sigma = 128$ , or higher.
- The *minimal integrity*  $\tau$  defines the amount of computational work for breaking the integrity of a vote in the same way as  $\sigma$  for breaking the privacy of the vote. In other words, the actual choice of  $\tau$  determines the risk that an adversary succeeds in manipulating an election. Recommendations for  $\tau$  are similar to the above-mentioned values for  $\sigma$ , but since manipulating an election is only possible during the election period or during tallying, a less conservative value may be chosen.
- The *deterrence factor*  $0 < \epsilon \leq 1$  defines a lower bound for the probability that an attempt to cheat by an adversary is detected by some honest party. Clearly, the higher the value of  $\epsilon$ , the greater the probability for an adversary of getting caught and therefore the greater the deterrent to perform an attack. There are no general recommendations, but values such as  $\epsilon = 0.99$  or  $\epsilon = 0.999$  seem appropriate for most applications.
- The *number of election authorities*  $s \geq 1$  determines the amount of trust that needs to be attributed to each of them. This is a consequence of our assumption that at least one election authority is honest, i.e., in the extreme case of  $s = 1$ , full trust is attributed to a single authority. Generally, increasing the number of authorities means to decrease the chance that they are all malicious. On the other hand, finding a large number of independent and trustworthy authorities is a difficult problem in practice. There is no general rule, but  $3 \leq s \leq 5$  authorities seems to be a reasonable choice in practice.

In the following paragraphs, we introduce the complete set of security parameters that can be derived from  $\sigma$ ,  $\tau$ , and  $\epsilon$ . A summary of all parameters and constraints to consider when selecting them will be given in Table 6.1 at the end of this subsection.

### 6.3.1.1. Hash Algorithm Parameters

At multiple places in our voting protocol, we require a collision-resistant hash functions  $h : \mathbb{B}^* \rightarrow \mathbb{B}^\ell$  for various purposes. In principle, we could work with different output lengths  $\ell$ , depending on whether the use of the hash function affects the privacy or integrity of the system. However, for reasons of simplicity, we propose to use a single hash algorithm  $\text{Hash}_L(B)$  throughout the entire document. Its output length  $L = 8\ell$  must therefore be adjusted to both  $\sigma$  and  $\tau$ . The general rule for a hash algorithm to resist against birthday attacks is that its output length should at least double the desired security strength, i.e.,  $\ell \geq 2 \cdot \max(\sigma, \tau)$  bits (resp.  $L \geq \frac{\max(\sigma, \tau)}{4}$  bytes) in our particular case.

### 6.3.1.2. Group and Field Parameters

Other important building blocks in our protocol are the algebraic structures (two multiplicative groups, one prime field), on which the cryptographic primitives operate. Selecting

appropriate group and field parameters is important to guarantee the minimal privacy  $\sigma$  and the minimal integrity  $\tau$ . We follow the current NIST recommendations [11, Table 2], which defines minimal bit lengths for corresponding moduli and orders.

- The *encryption group*  $\mathbb{G}_q \subset \mathbb{Z}_p$  is a  $q$ -order subgroup of the multiplicative group of integers modulo a safe prime  $p = 2q + 1 \in \mathbb{S}$ . Since  $\mathbb{G}_q$  is used for the ElGamal encryption scheme and the oblivious transfer, i.e., it is only used to protect the privacy of the votes, the minimal bit length of  $p$  (and  $q$ ) depends on  $\sigma$  only. The following constraints are consistent with the NIST recommendations:

$$\|p\| \geq \begin{cases} 1024, & \text{for } \sigma = 80, \\ 2048, & \text{for } \sigma = 112, \\ 3072, & \text{for } \sigma = 128, \\ 7680, & \text{for } \sigma = 192, \\ 15360, & \text{for } \sigma = 256. \end{cases} \quad (6.1)$$

In addition to  $p$  and  $q$ , two independent generators  $g, h \in \mathbb{G}_q \setminus \{1\}$  of this group must be known to everyone. The only constraint when selecting them is that their independence is guaranteed in a verifiable manner.

- The *identification group*  $\mathbb{G}_{\hat{q}} \subset \mathbb{Z}_{\hat{p}}$  is a  $\hat{q}$ -order subgroup of the multiplicative group of integers modulo a prime  $\hat{p} = k\hat{q} + 1 \in \mathbb{P}$ , where  $\hat{q} \in \mathbb{P}$  is prime and  $k \geq 2$  the co-factor. Since this group is used for voter identification using Schnorr's identification scheme, i.e., it is only used to protect the integrity of the votes, the bit length of  $\hat{p}$  and  $\hat{q}$  depend on  $\tau$  only. The constraints for the bit length of  $\hat{p}$  are therefore analogous to the constraints for the bit length of  $p$ ,

$$\|\hat{p}\| \geq \begin{cases} 1024, & \text{for } \tau = 80, \\ 2048, & \text{for } \tau = 112, \\ 3072, & \text{for } \tau = 128, \\ 7680, & \text{for } \tau = 192, \\ 15360, & \text{for } \tau = 256, \end{cases} \quad (6.2)$$

but the NIST recommendations also define a minimal bit length for  $\hat{q}$ . For reasons similar to those defining the minimal output length of a collision-resistant hash function, the desired security strength  $\tau$  must be doubled. This implies that  $\|\hat{q}\| \geq 2\tau$  is the constraint to consider when choosing  $\hat{q}$ . Finally, an arbitrary generator  $\hat{g} \in \mathbb{G}_{\hat{q}} \setminus \{1\}$  must be known to everyone.

- A *prime field*  $\mathbb{Z}_{p'}$  is required in our protocol for polynomial interpolation during the vote confirmation process. The goal of working with polynomials is to prove the validity of a submitted vote in an efficient way. This connection requires the constraint for  $\mathbb{G}_{\hat{q}}$  to be applied also to  $\mathbb{Z}_{p'}$ , i.e., we must consider  $\|p'\| \geq 2\tau$  when choosing  $p'$ . For maximal simplicity, we generally set  $p' = \hat{q}$ , i.e., we perform the polynomial interpolation over the prime field  $\mathbb{Z}_{\hat{q}}$ . Then, an additional parameter that follows directly from  $\hat{q}$  is the length  $L_M$  of the messages transferred by the OT-protocol. Since each of these messages represents a point in  $\mathbb{Z}_{\hat{q}}^2$ , we obtain  $L_M = 2 \cdot \lceil \frac{\|\hat{q}\|}{8} \rceil$  bytes.

### 6.3.1.3. Parameters for Voting and Confirmation Codes

As we will see in Section 7.2, Schnorr's identification scheme is used twice in the vote casting and confirmation process. For this, voter  $i$  obtains a random pair of secret values  $(x_i, y_i) \in \mathbb{Z}_{\hat{q}_x} \times \mathbb{Z}_{\hat{q}_y}$  in form of a pair of fixed-length strings  $(X_i, Y_i) \in A_X^{\ell_X} \times A_Y^{\ell_Y}$ , which are printed on the voting card. The values  $\hat{q}_x \leq \hat{q}$  and  $\hat{q}_y \leq \hat{q}$  are the upper bounds for  $x_i$  and  $y_i$ , respectively. If  $|A_X| \geq 2$  and  $|A_Y| \geq 2$  denote the sizes of corresponding alphabets, we can derive the string lengths of  $X_i$  and  $Y_i$  as follows:

$$\ell_X = \left\lceil \frac{\|\hat{q}_x\|}{\log_2 |A_X|} \right\rceil, \quad \ell_Y = \left\lceil \frac{\|\hat{q}_y\|}{\log_2 |A_Y|} \right\rceil.$$

For reasons similar to the ones mentioned above, it is critical to choose values  $\hat{q}_x$  and  $\hat{q}_y$  satisfying  $\|\hat{q}_x\| \geq 2\tau$  and  $\|\hat{q}_y\| \geq 2\tau$  to guarantee the security of Schnorr's identification scheme. In the simplest possible case, i.e., by setting  $\hat{q}_x = \hat{q}_y = \hat{q}$ , all constraints are automatically satisfied. The selection of the alphabets  $A_X$  and  $A_Y$  is mainly a trade-off between conflicting usability parameters, for example the number of character versus the number of *different* characters to enter. Typical alphabets for such purposes are the sets  $\{0, \dots, 9\}$ ,  $\{0, \dots, 9, \mathbf{A}, \dots, \mathbf{Z}\}$ ,  $\{0, \dots, 9, \mathbf{A}, \dots, \mathbf{Z}, \mathbf{a}, \dots, \mathbf{z}\}$ , or other combinations of the most common characters. Each character will then contribute between 3 to 6 entropy bits to the entropy of  $x_i$  or  $y_i$ . While even larger alphabets may be problematical from a usability point of view, standardized word lists such as *Diceware*<sup>1</sup> are available in many natural languages. These lists have been designed for optimizing the quality of passphrases. In the English Diceware list, the average word length is 4.2 characters, and each word contributes approximately 13 entropy bits. With this, the values  $x_i$  and  $y_i$  would be represented by passphrases consisting of at least  $\frac{2\tau}{13}$  English words.

### 6.3.1.4. Parameters for Verification and Finalization Codes

Other elements printed on the voting card of voter  $i$  are the verification codes  $RC_{ij}$  and the finalization code  $FC_i$ . Their purpose is the detection of attacks by corrupt voting clients. The length of these codes is therefore a function of the deterrence factor  $\epsilon$ . They are generated in two steps, first as byte arrays  $R_{ij}$  of length  $L_R$  and  $F_i$  of length  $L_F$ , respectively, which are then converted into strings  $RC_{ij}$  of length  $\ell_R$  and  $FC_i$  of length  $\ell_F$  (for given alphabets  $A_R$  and  $A_F$ ). To provide the security defined by the deterrence factor, the following general constraints must be satisfied:

$$8L_R \geq \log \frac{1}{1 - \epsilon}, \quad 8L_F \geq \log \frac{1}{1 - \epsilon}.$$

For  $\epsilon = 0.999$  (0.001 chance of an undetected attack), for example,  $L_R = L_F = 2$  would be appropriate. In the case of the finalization code, the string length  $\ell_F$  follows directly from  $L_F$  and the size of the alphabet  $A_F$ . For the verification codes, an additional usability constraint needs to be considered, namely that each code should appear at most once on each voting card. This problem can be solved by increasing the length of the byte arrays and to watermark them with  $j - 1 \in \{0, \dots, n - 1\}$  before converting them into a string (see Alg. 4.1). Note that this creates a minor technical problem, namely that  $L_R$  is no longer

<sup>1</sup>See <http://world.std.com/~reinhold/diceware.html>.

independent of the election parameters (see next subsection). We can solve this problem by defining  $n_{\max}$  to be the maximal number of candidates in every possible election event and to extend the constraint for  $L_R$  into

$$8L_R \geq \log \frac{n_{\max} - 1}{1 - \epsilon}.$$

For  $\epsilon = 0.999$  and  $n_{\max} = 1000$ , for example,  $L_R = 3$  would satisfy this extended constraint. For given lengths  $L_R$  and  $L_F$ , we can calculate the lengths  $\ell_R$  and  $\ell_F$  of corresponding strings using the alphabet sizes:

$$\ell_R = \left\lceil \frac{8L_R}{\log_2 |A_R|} \right\rceil, \quad \ell_F = \left\lceil \frac{8L_F}{\log_2 |A_F|} \right\rceil.$$

For  $L_R = 3$ ,  $L_F = 2$ , and alphabet sizes  $|A_R| = |A_F| = 64$  (6 bits),  $\ell_R = 4$  characters are required for the verification codes and  $\ell_F = 3$  characters for the finalization code.

Parameters		Constraints
$L$	Output length of hash function (bytes)	$L \geq \frac{\max(\sigma, \tau)}{4}$
$p$	Modulo of encryption group $\mathbb{G}_q$	see (6.1)
$g, h$	Independent generators of $\mathbb{G}_q$	$g, h \in \mathbb{G}_q \setminus 1$
$\hat{p}$	Modulo of identification group $\mathbb{G}_{\hat{q}}$	see (6.2)
$\hat{q}$	Prime order of $\mathbb{G}_{\hat{q}}$ , modulo of prime field $\mathbb{Z}_{\hat{q}}$	$\ \hat{q}\  \geq 2\tau$
$\hat{g}$	Generator of $\mathbb{G}_{\hat{q}}$	$g \in \mathbb{G}_{\hat{q}} \setminus 1$
$L_M$	Length of OT messages (bytes)	$L_M = 2 \cdot \lceil \frac{\ \hat{q}\ }{8} \rceil$
$\hat{q}_x$	Upper bound of private voting credential $x$	$\hat{q}_x \leq \hat{q}, \ \hat{q}_x\  \geq 2\tau$
$A_X$	Voting code alphabet	$ A_X  \geq 2$
$\ell_X$	Length of voting codes (characters)	$\ell_X = \left\lceil \frac{\ \hat{q}_x\ }{\log_2  A_X } \right\rceil$
$\hat{q}_y$	Upper bound of private confirmation credential $y$	$\hat{q}_y \leq \hat{q}, \ \hat{q}_y\  \geq 2\tau$
$A_Y$	Confirmation code alphabet	$ A_Y  \geq 2$
$\ell_Y$	Length of confirmation codes (characters)	$\ell_Y = \left\lceil \frac{\ \hat{q}_y\ }{\log_2  A_Y } \right\rceil$
$n_{\max}$	Maximal number of candidates	$n_{\max} \geq 2$
$L_R$	Length of verification codes $R_{ij}$ (bytes)	$8L_R \geq \log \frac{n_{\max} - 1}{1 - \epsilon}$
$A_R$	Verification code alphabet	$ A_R  \geq 2$
$\ell_R$	Length of verification codes $RC_{ij}$ (characters)	$\ell_R = \left\lceil \frac{8L_R}{\log_2  A_R } \right\rceil$
$L_F$	Length of finalization codes $F_i$ (bytes)	$8L_F \geq \log \frac{1}{1 - \epsilon}$
$A_F$	Finalization code alphabet	$ A_F  \geq 2$
$\ell_F$	Length of finalization codes $FC_i$ (characters)	$\ell_F = \left\lceil \frac{8L_F}{\log_2  A_F } \right\rceil$

Table 6.1.: List of security parameters derived from the principal security parameters  $\sigma$ ,  $\tau$ , and  $\epsilon$ . We assume that these values are fixed and publicly known to every party participating in the protocol.

### 6.3.2. Election Parameters

A second category of parameters defines the details of a concrete election event. Defining such *election parameters* is the responsibility of the election administrator. For making them accessible to every participating party, they are published on the bulletin board. This is the initial step of the election preparation phase (see Section 7.1). At the end of this subsection, Table 6.2 summarizes the list of all election parameters and constraints to consider when selecting them.

In Chapter 2, we already discussed that our definition of an election event, which constitutes of multiple simultaneous  $k$ -out-of- $n$  elections over multiple counting circles, covers all election use cases in the given context. The most important parameters of an election event are therefore the number  $t$  of simultaneous elections and the number  $w$  of counting circles. By assuming  $t \geq 1$  and  $w \geq 1$ , we exclude the meaningless limiting cases of an election event with no elections or no counting circles. Most other election parameters are directly or indirectly influenced by the actual values of  $t$  and  $w$ .

Different election events are distinguished by associating a unique *election event identifier*  $U \in A_{\text{ucs}}^*$ . While the protocol is not designed to run multiple election events in parallel, it is important to strictly separate the election data of successive election events. By introducing a unique election event identifier and by adding it to every digital signature issued during the protocol execution (see Section 7.4), the data of a given election event is unanimously tied together. This is the main purpose of the election event identifier. To avoid that the data of multiple elections is inadvertently tied together when the same identifier  $U$  is used multiple times, we assume  $U$  to contain enough information (e.g., the date of the election day) to allow participating parties to judge whether  $U$  is a fresh value or not.

#### 6.3.2.1. Electorate

With  $N_E \geq 0$  we denote the number of eligible voters in an election event and use  $i \in \{1, \dots, N_E\}$  as identifier.<sup>2</sup> For each voter  $i$ , a *voter description*  $D_i \in A_{\text{ucs}}^*$  and a counting circle  $w_i \in \{1, \dots, w\}$  must be specified. By assuming that voter descriptions are given as arbitrary UCS strings, we do not further define the type and format of the given information. Note that in the given election use cases of Section 2.2, voter  $i$  is not automatically eligible in every election of an election event. We use single bits  $e_{ij} \in \mathbb{B}$  to define whether voter  $i$  is eligible in election  $j$  or not, and we exclude completely ineligible voters by imposing the constraint  $\sum_{j=1}^t e_{ij} > 0$ . The matrix  $\mathbf{E} = (e_{ij})_{N_E \times t}$  of all such values is called *eligibility matrix*.

#### 6.3.2.2. Elections and Candidates

Let  $n_j \geq 2$  denote the number of candidates in the  $j$ -th election of an election event. By requiring at least two candidates, we exclude trivial or meaningless elections with  $n = 1$  or  $n = 0$  candidates. The sum of such values,  $n = \sum_{j=1}^t n_j$ , represents the total number

---

<sup>2</sup>Related election parameters will be formed during vote casting and confirmation. The number of submitted ballots will be denoted by  $N_B \leq N_E$ , the number of confirmed ballots by  $N_C \leq N_B$ , and the number of valid votes by  $N \leq N_C$ .

of candidates in an election event. For each such candidate  $i \in \{1, \dots, n\}$ , a *candidate description*  $C_i \in A_{\text{ucs}}^*$  must be provided. Again, we do not further specify the type and format of the information given for each candidate. Among the  $n_j$  candidates of election  $j \in \{1, \dots, t\}$ , we furthermore assume that at least  $k_j$  of them serve as *default candidates* (see Section 2.2.2 for further explanations).<sup>3</sup> Default candidates are specified by a Boolean vector  $\mathbf{u} = \{u_1, \dots, u_n\} \in \mathbb{B}^n$ , where  $u_i = 1$  means that candidate  $i$  serves as default candidate. If  $I_j = \{\sum_{i=1}^{j-1} n_i + 1, \dots, \sum_{i=1}^j n_i\}$  denotes the set of indices of all candidates of election  $j$ , then  $\sum_{i \in I_j} u_i \geq k_j$  must hold for all  $j \in \{1, \dots, t\}$

Other important parameters of an election event are the numbers of candidates  $k_j$ ,  $0 < k_j < n_j$ , which voters can select in each election  $j$ . We exclude the two limiting cases of  $k_j = 0$  and  $k_j = n_j$ , for which no use cases exist in the Swiss election context.<sup>4</sup> The total number of selections over all elections,  $k = \sum_{j=1}^t k_j$ , is limited by a constraint that follows from our particular vote encoding method (see Section 6.4.1). For a given eligibility matrix, we can relax this constraint by replacing it with a constraint for  $k' = \max_{i=1}^{N_E} k'_i$ , where  $k'_i = \sum_{j=1}^t e_{ij} k_j$  denotes the number of allowed selections of voter  $i$ . In the following,  $k' \leq k$  will be called *maximal ballot size*. Note that  $k'$  can be considerably smaller than  $k$ , especially in the case of a sparse eligibility matrix.

Parameters		Constraints
$U$	Unique election event identifier	$U \in A_{\text{ucs}}^*$
$t$	Number of elections	$t \geq 1$
$N_E$	Number of eligible voters	$N_E \geq 0$
$\mathbf{d} = (D_1, \dots, D_{N_E})$	Voter descriptions	$D_i \in A_{\text{ucs}}^*$
$w$	Number of counting circles	$w = \max_{i=1}^{N_E} w_i$
$\mathbf{w} = (w_1, \dots, w_{N_E})$	Assigned counting circles	$\{w_1, \dots, w_{N_E}\} = \{1, \dots, w\}$
$\mathbf{E} = (e_{ij})_{N_E \times t}$	Eligibility matrix	$e_{ij} \in \mathbb{B}, \sum_{j=1}^t e_{ij} \geq 1$
$n$	Total number of candidates	$n = \sum_{j=1}^t n_j$
$\mathbf{c} = (C_1, \dots, C_n)$	Candidate descriptions	$C_i \in A_{\text{ucs}}^*$
$\mathbf{n} = (n_1, \dots, n_t)$	Number of candidates	$n_j \geq 2$
$k$	Total number of selections	$k = \sum_{j=1}^t k_j$
$\mathbf{k} = (k_1, \dots, k_t)$	Number of selections	$0 < k_j < n_j$
$k' = \max_{i=1}^{N_E} \sum_{j=1}^t e_{ij} k_j$	Maximum ballot size	$p_{n+w} \prod_{j=1}^{k'} p_{n-j+1} < p$
$\mathbf{u} = (u_1, \dots, u_n)$	Default candidates	$u_i \in \mathbb{B}, \sum_{i \in I_j} u_i \geq k_j, \forall j$

Table 6.2.: List of election parameters and constraints.

<sup>3</sup>The number of default candidates of election  $j$  could also be greater than  $k_j$ . In such cases, the extension of ballots from voters with restricted eligibility is not unique. This is not problem as long as the extension is conducted in a deterministic way. In the extreme case of  $\mathbf{u} = (1, \dots, 1)$ , the selection of default candidates is entirely unrestricted and the specification of  $\mathbf{u}$  as part of the election parameters could be omitted.

<sup>4</sup>In the current protocol, allowing  $k_j = n_j$  and thus  $k = n$  would reveal the finalization code to the voting client together with the verification codes. This could be exploited by a malicious voting client, which could then display the correct finalization code without submitting the ballot confirmation to the authorities. Therefore, the restriction  $0 < k_j < n_j$  is also important to avoid this attack.

## 6.4. Technical Preliminaries

From a cryptographic point of view, our protocol exploits a few non-trivial technical tricks. In order to facilitate the exposition of the protocol and the algorithms in Chapters 7 and 8, we introduce them beforehand. Some of them have been used in other cryptographic voting protocols and are well documented.

### 6.4.1. Encoding of Votes and Counting Circles

In an election that allows votes for multiple candidates, it is usually more efficient to incorporate all votes into a single encryption. In the case of the ElGamal encryption scheme with  $\mathbb{G}_q$  as message space, we must define an invertible mapping  $\Gamma$  from the set of all possible votes into  $\mathbb{G}_q$ . A common technique for encoding a selection  $\mathbf{s} = (s_1, \dots, s_k)$  of  $k$  candidates out of  $n$  candidates,  $1 \leq s_j \leq n$ , is to encode each selection  $s_j$  by a prime number  $\Gamma(s_j) \in \mathbb{P} \cap \mathbb{G}_q$  and to multiply them into  $\Gamma(\mathbf{s}) = \prod_{j=1}^k \Gamma(s_j)$ . Inverting  $\Gamma(\mathbf{s})$  by factorization is unique as long as  $\Gamma(\mathbf{s}) < p$  and efficient when  $n$  is small [29]. For optimal capacity, we choose the  $n$  smallest prime numbers  $p_1, \dots, p_n \in \mathbb{P} \cap \mathbb{G}_q$ ,  $p_i < p_{i+1}$ , and define  $\Gamma(s_j) = p_{s_j}$  for  $j \in \{1, \dots, k\}$ .

Since each encrypted votes is attributed to a counting circle, we extend the above invertible mapping  $\Gamma : \{1, \dots, n\}^k \rightarrow \mathbb{G}_q$  into  $\Gamma' : \{1, \dots, n\}^k \times \{1, \dots, w\} \rightarrow \mathbb{G}_q$  by considering the  $w$  next smallest prime numbers  $p_{n+1}, \dots, p_{n+w} \in \mathbb{P} \cap \mathbb{G}_q$ . A selection  $\mathbf{s}$  and a counting circle  $w_i \in \{1, \dots, w\}$  can then be encoded together as  $\Gamma'(\mathbf{s}, w_i) = p_{n+w_i} \cdot \Gamma(\mathbf{s})$ . This mapping is invertible, if the product of  $p_{n+w}$  with the  $k$  largest primes  $p_{n-k+1}, \dots, p_n$  is smaller than  $p$ , i.e., if  $p_{n+w} \prod_{j=1}^k p_{n-j+1} < p$ . This is an important constraint when choosing the security and election parameters of an election event (see Table 6.2 in Section 6.3). Note that in this way, due to the homomorphic property of ElGamal, assigning a counting circle  $w_i$  to an encoded vote can also be conducted under encryption: let  $(a, b) = \text{Enc}_{pk}(\Gamma(\mathbf{s}), r)$  be an ElGamal encryption of  $\Gamma(\mathbf{s})$ , then  $(p_{n+w_i} \cdot a, b) = \text{Enc}_{pk}(p_{n+w_i}, 0) \cdot \text{Enc}_{pk}(\Gamma(\mathbf{s}), r) = \text{Enc}_{pk}(\Gamma'(\mathbf{s}, w_i), r)$  is an ElGamal encryption of  $\Gamma'(\mathbf{s}, w_i)$ . We will use this property in the protocol to assign in a verifiable manner the counting circles to the encrypted votes before processing them through the mix-net.

### 6.4.2. Linking OT Queries to ElGamal Encryptions

If the same encoding  $\Gamma : \{1, \dots, n\} \rightarrow \mathbb{G}_q$  is used for the  $\text{OT}_n^k$ -scheme (see Section 5.3.3) and for encoding plaintext votes, we obtain a natural link between an OT query  $\mathbf{a} = (a_1, \dots, a_k)$  and an ElGamal encryption  $(a, b) \leftarrow \text{Enc}_{pk}(\Gamma(\mathbf{s}), r)$ . The link arises by substituting the first generator  $g_1$  in the OT-scheme with the public encryption key  $pk = g^{sk} \bmod p$  and the second generator  $g_2$  by  $g$ . In this case, we obtain  $a_j = (\Gamma(s_j) \cdot pk^{r_j}, g^{r_j})$  and therefore  $a = \prod_{j=1}^k a_j = (\Gamma(\mathbf{s}) \cdot pk^r, g^r)$  for  $r = \sum_{j=1}^k r_j$ . This simple technical link between the OT query and the encrypted vote is crucial for making our protocol efficient [31]. It means that submitting  $\mathbf{a}$  as part of the ballot solves two problems at the same time: sending an OT query and an encrypted vote to the election authorities and guaranteeing that they contain exactly the same selection of candidates.

### 6.4.3. Validity of Encrypted Votes

The main purpose of the verification codes in our protocol is to provide evidence to the voters that their votes have been cast and recorded as intended. However, our way of constructing the verification codes solves another important problem, namely to guarantee that every submitted encrypted vote satisfies exactly the constraints given by the election parameters  $\mathbf{k}$ ,  $\mathbf{n}$ , and  $\mathbf{E}$ , i.e., that every encryption contains a valid vote. Let  $RC_1, \dots, RC_n \in A_R^{\ell_R}$  be the verification codes for the  $n = \sum_{j=1}^t n_j$  candidates of a given voting card. In our scheme, they are constructed as follows [31]:

- For every voter  $i \in \{1, \dots, N_E\}$  and  $k'_i = \sum_{j=1}^t e_{ij}k_j$ , each authority picks a random polynomial  $A_i(X) \in_R \mathbb{Z}_{\hat{q}}[X]$  of degree  $k'_i - 1$ . From this polynomial, the authority selects  $n$  random points  $p_{ij} = (x_{ij}, A_i(x_{ij}))$  by picking  $n$  distinct random values  $x_{ij} \in_R \mathbb{Z}_{\hat{q}} \setminus \{0\}$ . The result is a vector of points,  $\mathbf{p}_i = (p_{i,1}, \dots, p_{i,n})$ , of length  $n$ . Over all  $N_E$  voting cards, each authority generates a matrix  $(p_{ij})_{N_E \times n}$  of such points. Computing this matrix is part of the election preparation of every election authority. In the remaining of this document, the matrix generated by authority  $j$  will be denoted by  $\mathbf{P}_j$ .
- During vote casting, every authority transfers exactly  $k'_i$  points from  $\mathbf{P}_j$  obviously to the voting client of voter  $i$ , i.e., the voting client receives a matrix  $\mathbf{P}_s = (p_{ij})_{s \times k'_i}$  of such points, which depends on the voter's selection  $\mathbf{s}$ . The verification code  $RC_{s_j}$  for the selected candidate  $s_j$  is derived from the points  $p_{1,j}, \dots, p_{s,j}$  by truncating corresponding hash values  $h(p_{ij})$  to the desired length  $L_R$ , combining them with an exclusive-or into a single value, and finally converting this value into a string  $RC_{s_j}$  of length  $\ell_R$ . The same happens simultaneously for all of the voter's  $k'_i$  selections, which leads to a vector  $\mathbf{rc}_s = (RC_{s_1}, \dots, RC_{s_{k'_i}})$ . During the printing of the voting card, exactly the same calculations are performed for the verification codes of all  $n$  candidates.
- By obtaining  $k'_i$  points from a particular election authority, the voting client can reconstruct the polynomial  $A_i(X)$  of degree  $k'_i - 1$ , if at least  $k'_i$  distinct points from  $A_i(X)$  are available (see Section 3.2.2). If this is the case, the simultaneous  $\text{OT}_{\mathbf{n}}^{\mathbf{k}'_i}$  query must have been formed properly under the constraints given by  $\mathbf{n}$ ,  $\mathbf{k}$ , and  $\mathbf{E}$ . The voting client can therefore prove the validity of the encrypted vote by proving knowledge of this polynomial. For this, it evaluates the polynomial for  $X = 0$  to obtain a *vote validity credential*  $y'_i = A_i(0)$ , which can not be guessed efficiently without knowing the polynomial. In this way, the voting client obtains a vote validity credential  $y'_{ij}$  from every authority  $j$ . Their integer sum  $y'_i = \sum_{j=1}^s y'_{ij}$  is added to the private confirmation credential  $y_i$  derived from the confirmation code  $Y_i$ . Knowing correct values  $y'_{ij}$  is therefore a prerequisite for the voting client to successfully confirm the vote (see following subsection).

The finalization code  $FC \in A_F^{\ell_F}$  of a given voting card is also derived from the random points generated by each authority. The procedure is similar to the generation of the verification codes. First, election authority  $j$  computes the hash value of the voter's  $n$  points in  $\mathbf{P}_j$  and truncates it to the desired length  $L_F$ . The resulting  $s$  hash values—one from every authority—are combined with an exclusive-or into a single value, which is then converted

into a string of length  $\ell_F$ . These last steps are the same for the printing authority during the election preparation and for the voting client at the end of the vote casting process.<sup>5</sup>

#### 6.4.4. Voter Identification

During the vote casting process, the voter needs to be identified twice as an eligible voter, first to submit the initial ballot and to obtain corresponding verification codes, and second to confirm the vote after checking the verification codes. A given voting card contains two secret codes for this purpose, the voting code  $X \in A_X^{\ell_X}$  and the confirmation code  $Y \in A_Y^{\ell_Y}$ . By entering these codes into the voting client, the voter expresses the intention to proceed to the next step in the vote casting process. In both cases, a Schnorr identification is performed between the voting client and the election authorities (see Section 5.4). Without entering these codes, or by entering incorrect codes, the identification fails and the process stops.

The voting code  $X$  is a string representation of a secret value  $x \in \mathbb{Z}_{\hat{q}}$  called *private voting credential*. This value is generated by the election authorities in a distributed way, such that no one except the printing authority and the voter learn it. For this, each election authority contributes a random value  $x_j \in_R \mathbb{Z}_{\hat{q}}$ , which the printing authority combines into  $x = \sum_{j=1}^s x_j \bmod \hat{q}$ . The corresponding *public voting credential*  $\hat{x} \in \mathbb{G}_{\hat{q}}$  is derived from the values  $\hat{x}_j = \hat{g}^{x_j} \bmod \hat{p}$ , which are published by the election authorities:

$$\hat{x} = \prod_{j=1}^s \hat{x}_j \bmod \hat{p} = \prod_{j=1}^s \hat{g}^{x_j} \bmod \hat{p} = \hat{g}^{\sum_{j=1}^s x_j} \bmod \hat{p} = \hat{g}^x \bmod \hat{p}.$$

For a given pair  $(x, \hat{x}) \in \mathbb{Z}_{\hat{q}} \times \mathbb{G}_{\hat{q}}$  of private and public voting credentials, executing the Schnorr identification protocol corresponds to computing a non-interactive zero-knowledge proof  $NIZKP[(x) : \hat{x} = \hat{g}^x \bmod \hat{p}]$ . In our protocol, we combine this proof with a proof of knowledge of the plaintext vote contained in the submitted ballot (see Section 5.4.1).

The generation of the confirmation code  $Y$  is very similar. It is a string representation of the *private confirmation credential*  $y \in \mathbb{Z}_{\hat{q}}$ , which is generated by the election authorities in exactly the same way as  $x$ . However, for the corresponding public value  $\hat{y} \in \mathbb{G}_{\hat{q}}$ , the method is slightly different. After picking  $y_j \in_R \mathbb{Z}_{\hat{q}}$  at random, the authority first computes  $y_j^* = y_j + y'_j \bmod \hat{q}$  by adding  $y'_j = A_j(0)$  from the previous subsection to  $y_j$ , and then publishes  $\hat{y}_j = \hat{g}^{y_j^*} \bmod \hat{p}$  on the bulletin board. This leads to

$$\hat{y} = \prod_{j=1}^s \hat{y}_j \bmod \hat{p} = \prod_{j=1}^s \hat{g}^{y_j^*} \bmod \hat{p} = \hat{g}^{\sum_{j=1}^s y_j^*} \bmod \hat{p} = \hat{g}^{y^*} \bmod \hat{p},$$

for

$$y^* = \sum_{j=1}^s y_j^* \bmod \hat{q} = \left( \sum_{j=1}^s y_j + \sum_{j=1}^s y'_j \right) \bmod \hat{q} = y + y' \bmod \hat{q}.$$

As a consequence, performing a Schnorr identification relative to  $\hat{y}$  requires knowledge of  $y^* = y + y' \bmod \hat{q}$ . Note that the corresponding zero-knowledge proof,  $NIZKP[(y^*) : \hat{y} =$

---

<sup>5</sup>Note that this particular way of generating the finalization codes requires the number of selections  $k$  to be strictly smaller than the number of candidates  $n$ . Otherwise, submitting a valid ballot would not only reveal all  $k = n$  verification codes to the voting client, but also the finalization code. A malicious voting client could then suppress the ballot confirmation, but still display the correct finalization code.

$\hat{g}^{y^* \bmod \hat{p}}$ ], offers the same level of security more efficiently than in the case of proving knowledge of  $y$  and  $y'$  separately. In the remaining of this document, we will call  $y^*$  and  $\hat{y}$  private and public *vote approval credentials*, respectively.

## 6.5. Election Outcome

After successfully mixing and decrypting the votes, the election outcome can be derived from the public data on the bulletin board. We propose to perform this task in two steps. The first step is performed by the election administrator as the very last protocol step. The result of this step, which we call *raw election outcome*, is written back to the bulletin board for improved convenience (while creating some redundancy). It consists of three matrices  $\mathbf{U} = (u_{cj})_{w \times n}$ ,  $\mathbf{V} = (v_{ij})_{N \times n}$ , and  $\mathbf{W} = (w_{ic})_{N \times w}$ , where  $N$  denotes the number of submitted valid votes. For  $i \in \{1, \dots, N\}$ ,  $j \in \{1, \dots, n\}$ , and  $c \in \{1, \dots, w\}$ , the meaning of the values contained in these matrices is as follows:

- $u_{cj} \in \{0, \dots, N\}$  denotes the number of default votes added for candidate  $j$  in counting circle  $c$ ;
- $v_{ij} \in \mathbb{B}$  is set to 1, if plaintext vote  $i$  contains a vote for candidate  $j$ , and to 0, if this is not the case;
- $w_{ic} \in \mathbb{B}$  is set to 1, if plaintext vote  $i$  contains a vote for counting circle  $c$ , and to 0, if this is not the case.

To illustrate the idea behind these matrices, consider the example from Section 2.2.2 with parameters  $t = 9$ ,  $n = 18$ ,  $w = 2$ , and  $N_E = 8$ . Among the candidates of all nine 1-out-of-2 elections, let

$$\mathbf{u} = (1, 0, 1, 0, 1, 0, 1, 0, 1, 0, 1, 0, 1, 0, 1, 0, 1, 0)$$

be the Boolean vector specifying the default candidates (always the first of the two candidates in each election). Furthermore, suppose that  $N = 7$  voters (all except Voter 5 from the first counting circle) have submitted a vote. Since two voters from the first counting circle have restricted eligibility in Election 1 and one voter from the second counting circle has restricted eligibility in Election 8, two default votes for Candidate 1 and one default vote for Candidate 15 have been added to their ballots. Therefore, we get

$$\mathbf{U} = \begin{pmatrix} 2 & 0 & 0 & 0 & 0 & 0 & 0 & 0 & 0 & 0 & 0 & 0 & 0 & 0 & 0 & 0 & 0 & 0 \\ 0 & 0 & 0 & 0 & 0 & 0 & 0 & 0 & 0 & 0 & 0 & 0 & 0 & 0 & 1 & 0 & 0 & 0 \end{pmatrix}.$$

After mixing the five votes from voters from the first counting circle with the three votes from voters from the second counting circle, the resulting raw election outcome matrices  $\mathbf{V}$  and  $\mathbf{W}$  could look as follows:

$$\mathbf{V} = \begin{pmatrix} 1 & 0 & 0 & 1 & 0 & 0 & 0 & 0 & 0 & 0 & 0 & 0 & 0 & 1 & 1 & 0 & 1 & 0 \\ 1 & 0 & 0 & 1 & 0 & 1 & 0 & 1 & 0 & 1 & 1 & 0 & 0 & 0 & 0 & 0 & 0 & 0 \\ 1 & 0 & 1 & 0 & 1 & 0 & 1 & 0 & 0 & 1 & 0 & 1 & 0 & 0 & 0 & 0 & 0 & 0 \\ 0 & 1 & 1 & 0 & 0 & 1 & 1 & 0 & 1 & 0 & 1 & 0 & 0 & 0 & 0 & 0 & 0 & 0 \\ 1 & 0 & 1 & 0 & 0 & 0 & 0 & 0 & 0 & 0 & 0 & 0 & 1 & 0 & 1 & 0 & 0 & 1 \\ 0 & 1 & 0 & 1 & 0 & 0 & 0 & 0 & 0 & 0 & 0 & 0 & 0 & 1 & 1 & 0 & 0 & 1 \\ 1 & 0 & 0 & 1 & 1 & 0 & 0 & 1 & 0 & 1 & 1 & 0 & 0 & 0 & 0 & 0 & 0 & 0 \end{pmatrix}, \mathbf{W} = \begin{pmatrix} 0 & 1 \\ 1 & 0 \\ 1 & 0 \\ 1 & 0 \\ 0 & 1 \\ 0 & 1 \\ 1 & 0 \end{pmatrix}.$$

The raw election outcome can be used to sum up the votes for all candidates. If necessary, local results can be computed for each counting circle, and the turnout of each counting circle can be determined:

- Number of votes for candidate  $j \in \{1, \dots, n\}$  in counting circle  $c \in \{1, \dots, w\}$ :

$$V(j, c) = \sum_{i=1}^N v_{ij} w_{ic} - u_{cj}.$$

- Total number of votes for candidate  $j \in \{1, \dots, n\}$  over all counting circles:

$$V(j) = \sum_{c=1}^w V(j, c) = \sum_{i=1}^N v_{ij} - \sum_{c=1}^w u_{cj}.$$

- Total number of submitted votes in counting circle  $c \in \{1, \dots, w\}$ :

$$W(c) = \sum_{i=1}^N w_{ic}.$$

The results obtained for the above example are shown in the following table. Note that two votes for Candidate 1 and one vote for Candidate 15 have been subtracted to compensate for corresponding default votes added to the ballots of Voters 1, 4, and 7. The turnouts of the two counting circles are  $W(1) = 4$  and  $W(2) = 3$ .

Election	1		2		3		4		5		6		7		8		9	
Candidate $j$	1	2	3	4	5	6	7	8	9	10	11	12	13	14	15	16	17	18
$V(j, 1)$	1	1	2	2	2	2	2	2	1	3	3	1	0	0	0	0	0	0
$V(j, 2)$	2	1	1	2	0	0	0	0	0	0	0	0	1	2	2	0	1	2
$V(j)$	3	2	3	4	2	2	2	2	1	3	3	1	1	2	2	0	1	2

## 7. Protocol Description

Based on the preceding sections about parties, channels, adversaries, trust assumptions, system parameters, and technical preliminaries, we are now ready to present the cryptographic protocol in greater detail. As mentioned earlier, the protocol itself has three phases, which we describe in corresponding sections with sufficient technical details for understanding the general protocol design. By exhibiting the involved parties in each phase and sub-phase, a first overview of the protocol is given in Table 7.1. This overview illustrates the central role of the bulletin board as a communication hub and the strong involvement of the election authorities in almost every step of the whole process.

Phase	Election Admin.	Election Authority	Printing Authority	Voter	Voting Client	Bulletin Board	Protocol Nr.
1. Pre-Election	•	•	•	•		•	
1.1 Election Preparation	•	•				•	7.1
1.2 Printing of Voting Cards		•	•	•		•	7.2
1.3 Key Generation		•				•	7.3
2. Election		•		•	•	•	
2.1 Candidate Selection				•	•	•	7.4
2.2 Vote Casting		•			•	•	7.5
2.3 Vote Confirmation		•		•	•	•	7.6
3. Post-Election	•	•				•	
3.1 Mixing		•				•	7.7
3.2 Decryption		•				•	7.8
3.3 Tallying	•					•	7.9

Table 7.1.: Overview of the protocol phases and sub-phases with the involved parties.

In each of the following sections, we provide comprehensive illustrations of corresponding protocol sub-phases. The illustrations are numbered from Prot. 7.3 to Prot. 7.9. Each illustration depicts the involved parties, the necessary information known to each party prior to executing the protocol sub-phase, the computations performed by each party during the protocol sub-phase, and the exchanged messages. Together, these illustration define a precise and complete skeleton of the entire protocol. The details of the algorithms called by the parties when performing their computations are given in Chapter 8. Note that the illustrations do not show the signatures that are generated by the election administrator and the election authorities. These signatures are important to provide authenticity, i.e., they must be generated whenever a message is sent to the bulletin board and verified whenever a message is retrieved from there. As already discussed in Section 6.3.2, a unique election event identifier  $U$  is included in every signature. The distribution of  $U$  is included in the pro-

toal illustrations, but other details of the signature generation are discussed in Section 7.4. Corresponding algorithms are given in Section 8.5.

## 7.1. Pre-Election Phase

The pre-election phase of the protocol involves all necessary tasks to setup an election event. The main goal is to equip each eligible voter with a personalized voting card, which we identify with an index  $i \in \{1, \dots, N_E\}$ . Without loss of generality, we assume that voting card  $i$  is sent to voter  $i$ . We understand a voting card as a string  $S_i \in A_{\text{ucs}}^*$ , which is printed on paper by the printing authority. This string contains the voter index  $i$ , the voter description  $D_i \in A_{\text{ucs}}^*$ , the counting circle  $w_i \in \{1, \dots, w\}$ , the voting code  $X_i \in A_X^{\ell_X}$ , the confirmation code  $Y_i \in A_Y^{\ell_Y}$ , the finalization code  $FC_i \in A_F^{\ell_F}$ , and the candidate descriptions  $C_j \in A_{\text{ucs}}^*$  with corresponding verification codes  $RC_{ij} \in A_R^{\ell_R}$  for each candidate  $j \in \{1, \dots, n\}$ . The information printed on voting card  $i$  is therefore a tuple

$$(i, D_i, w_i, X_i, Y_i, FC_i, \{(C_j, RC_{ij})\}_{j=1}^n).$$

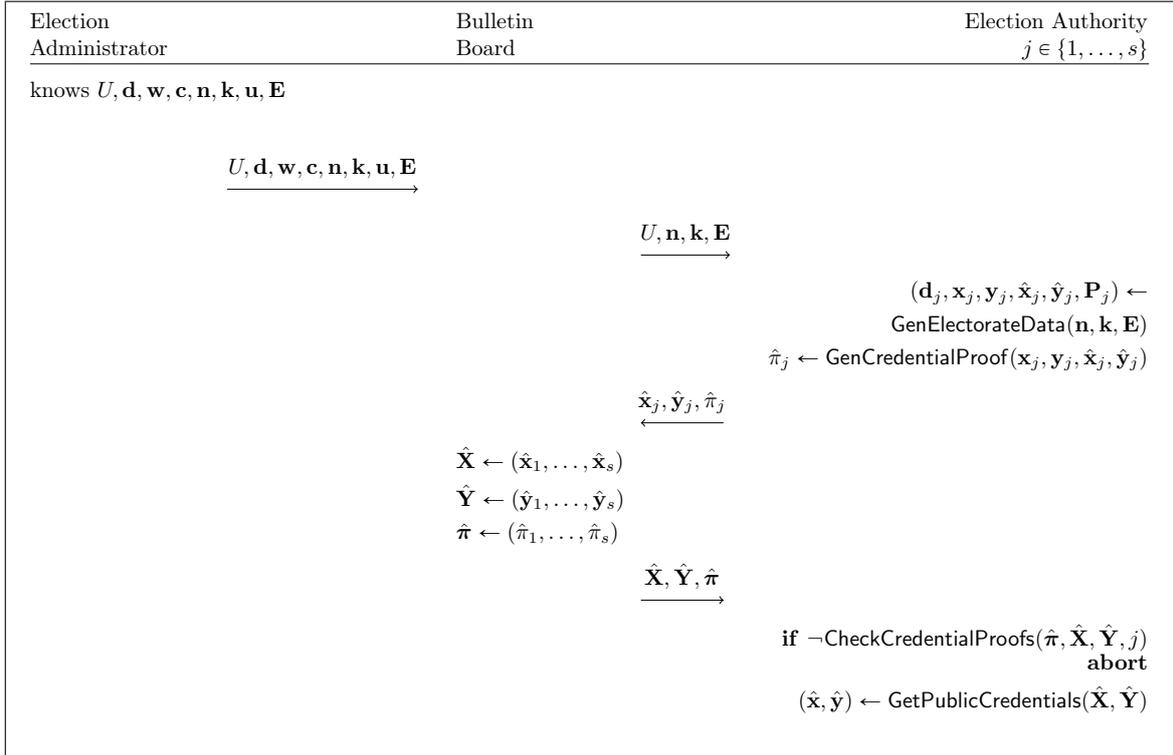
### 7.1.1. Election Preparation

The information for printing the voting cards is generated by the  $s$  election authorities in a distributed manner (see Sections 6.4.2 and 6.4.3 for technical background). For this, each election authority  $j$  calls an algorithm **GenElectorateData**( $\mathbf{n}, \mathbf{k}, \mathbf{E}$ ) with the election parameters  $\mathbf{n}$ ,  $\mathbf{k}$ , and  $\mathbf{E}$  as input, which have been published beforehand by the election administrator. The result obtained from calling this algorithm consists of the voting card data  $\mathbf{d}_j$  to be sent to the printing authority, the shares of the private and public credentials  $\mathbf{x}_j$ ,  $\mathbf{y}_j$ ,  $\hat{\mathbf{x}}_j$ , and  $\hat{\mathbf{y}}_j$ , and the matrix of random points  $\mathbf{P}_j$ . Further details of the algorithm are given in Alg. 8.6. For proving knowledge of the shares of the private credentials, a non-interactive proof  $\hat{\pi}_j$  is generated and published on the bulletin board along with  $\hat{\mathbf{x}}_j$  and  $\hat{\mathbf{y}}_j$ . These first steps are depicted in the upper part of Prot. 7.1.

At the end of the above process, every election authority knows all the shares  $\hat{\mathbf{X}} = (\hat{\mathbf{x}}_1, \dots, \hat{\mathbf{x}}_s)$  and  $\hat{\mathbf{Y}} = (\hat{\mathbf{y}}_1, \dots, \hat{\mathbf{y}}_s)$  of the public credentials of the whole electorate. If the attached cryptographic proofs  $\hat{\pi} = (\hat{\pi}_1, \dots, \hat{\pi}_s)$  are all valid, the authorities call **GetPublicCredentials**( $\hat{\mathbf{X}}, \hat{\mathbf{Y}}$ ) to obtain the two lists  $\hat{\mathbf{x}}$  and  $\hat{\mathbf{y}}$  of aggregated public credentials. They are used to identify the voters during the vote casting and vote confirmation phases (see Section 6.4.4 and Alg. 8.15 for further details).

### 7.1.2. Printing of Code Sheets

The voting card data  $\mathbf{d}_j$  generated by authority  $j$  contains for every voting card the authority's shares of both the private voting and confirmation credentials and the verification and finalization codes. This information is very sensitive and can only be shared with the printing authority. The process of sending  $\mathbf{d}_j$  to the printing authority is depicted in Prot. 7.2. Recall that this channel is confidential, i.e., it must be secured by cryptographic means. This can be achieved by sending  $\mathbf{d}_j$  in encrypted form using the key-encapsulation mechanism in combination with a symmetric encryption scheme as described in Section 5.7. Let



Protocol 7.1: Election Preparation.

$c_j \leftarrow \text{GenCiphertext}_\phi(pk_{\text{Print}}, U, \mathbf{d}_j)$  denote the encryption of  $U$  and  $\mathbf{d}_j$  using the printing authority's public encryption key  $pk_{\text{Print}}$ . The printing authority can then decrypt  $c_j$  back into  $(U', \mathbf{d}_j)$  by calling  $\text{GetPlaintext}_\phi(sk_{\text{Print}}, c_j)$ . Including the election event identifier  $U$  in this process is a necessary measure to avoid the chosen-ciphertext attack mentioned in [37, Section 12.9]. For this reason, the printing process needs to be aborted if the decrypted identifier  $U'$  is different from  $U$ . Note that the integrity of the ciphertext  $c_j$  is ensured by other means (see Section 7.4).

The actual voting cards can be generated from the collected voting card data  $\mathbf{D} \leftarrow (\mathbf{d}_1, \dots, \mathbf{d}_s)$  and the elections parameters  $\mathbf{d}, \mathbf{w}, \mathbf{c}, \mathbf{n}, \mathbf{k}$ , and  $\mathbf{E}$ . The printing authority uses them as inputs for the algorithm  $\text{GetVotingCards}(\mathbf{d}, \mathbf{w}, \mathbf{c}, \mathbf{n}, \mathbf{k}, \mathbf{E}, \mathbf{D})$ , which produces corresponding strings  $\mathbf{s} = (S_1, \dots, S_{N_E})$  by calling Alg. 8.16. Printouts of these strings are sent to the voters, for example using a trusted postal service.

### 7.1.3. Key Generation

In the last step of the election preparation, a public ElGamal encryption key  $pk \in \mathbb{G}_q$  is generated jointly by the election authorities. As shown in Prot. 7.3, this is a simple process between the election authorities and the bulletin board. At the end of the protocol,  $pk$  is known to every authority, and each of them holds a share  $sk_j \in \mathbb{Z}_q$  of the corresponding private key. It involves calls to two algorithms  $\text{GenKeyPair}()$  and  $\text{GenKeyPairProof}(sk_j, pk_j)$  for generating the key shares and corresponding cryptographic proofs. If the keys and proofs of all other authorities are valid,  $pk$  results from calling  $\text{GetEncryptionKey}(pk)$ . For details of these algorithms, we refer to Section 5.1.2 and Algs. 8.18 to 8.20 and 8.22.




## 7.2. Election Phase

The election phase is the core of the cryptographic voting protocol. The start and end of this phase are given by the official election period. These are two very critical events in every election. To prevent or detect the submission of early or late votes, it is very important to handle these events accurately. Since there are multiply ways for dealing with this problem, we do not propose a solution in this document. We only assume that the bulletin board and the election authorities will always agree whether a particular vote (or vote confirmation) has been submitted within the election period, and only accept it if this is the case.

The main actors of the election phase are the voters and the election authorities, which communicate over the bulletin board. The main goal of the voters is to submit a valid vote for the selected candidates using the untrusted voting client, whereas the goal of the election authorities is to collect all valid votes from eligible voters. The submission of a single vote takes place in three subsequent steps.

### 7.2.1. Candidate Selection

The first step for the voter is the selection of the candidates. In an election event with  $t$  simultaneous elections, voter  $v \in \{1, \dots, N_E\}$  must select exactly  $e_{vj}k_j$  candidates for each election  $j \in \{1, \dots, t\}$  and  $k'_v = \sum_{j=1}^t e_{vj}k_j$  candidates in total. These values can be derived from the election parameters  $\mathbf{k}$  and  $\mathbf{E}$ , which the voting client retrieves from the bulletin board together with the candidate descriptions  $\mathbf{c}$  and the number of candidates  $\mathbf{n}$ . This preparatory step is shown in the upper part of Prot. 7.4. By calling  $\text{GetVotingPage}(v, \mathbf{d}, \mathbf{w}, \mathbf{c}, \mathbf{n}, \mathbf{k}, \mathbf{E})$ , the voting client then generates a *voting page*  $P_v \in A_{\text{ucs}}^*$ , which represents the visual interface displayed to voter  $v$  for selecting the candidates (see Alg. 8.23). The voter's selection  $\mathbf{s} = (s_1, \dots, s_{k'_v})$  is a vector of values  $s_j$  satisfying the constraint in (5.1) from Section 5.3.3. The voter enters these values together with the voting code  $X_v$  from the voting card.



Protocol 7.4: Candidate Selection

### 7.2.2. Vote Casting

Based on the voter's selection  $\mathbf{s} = (s_1, \dots, s_{k'_v})$ , the voting client generates a ballot  $\alpha = (\hat{x}_v, \mathbf{a}, \pi)$  by calling an algorithm  $\text{GenBallot}(v, X, \mathbf{s}, pk, \mathbf{n})$  using the authorities' common public encryption key  $pk$ . The ballot contains an OT query  $\mathbf{a} = (a_1, \dots, a_{k'_v}) \in (\mathbb{G}_q^2)^{k'_v}$  for corresponding return codes. By using the public encryption key  $pk$  in the oblivious transfer as a generator of the group  $\mathbb{G}_q$  (see Section 6.4.2), each query  $a_j$  is an ElGamal encryption of the voter's selection  $s_j$ . The ballot  $\alpha$  also contains the voter's public credential  $\hat{x}_v$ , which is derived from the secret voting code  $X_v$ , and a non-interactive zero-knowledge proof

$$\pi_\alpha = \text{NIZKP}[(x_v, \mathbf{s}, r) : \hat{x}_v = \hat{g}^{x_v} \bmod \hat{p} \wedge \prod_{j=1}^{k'_v} a_j = \text{Enc}_{pk}(\Gamma(\mathbf{s}), r)],$$

that demonstrates the well-formedness of the ballot. This proof includes all elements of a Schnorr identification relative to  $\hat{x}_v$  (see Section 6.4.4).

The ballot is submitted to the election authorities via the bulletin board. Each authority checks its validity by calling  $\text{CheckBallot}(v, \alpha, pk, \mathbf{k}, \mathbf{E}, \hat{\mathbf{x}}, B)$ . This algorithm verifies that the size of  $\mathbf{a}$  is exactly  $k'_v = \sum_{j=1}^t e_{vj} k_j$ , that the public voting credential  $\hat{x}_v$  is included in  $\hat{\mathbf{x}}$ , that the zero-knowledge proof  $\pi_\alpha$  is valid (which implies that the voter is in possession of a valid voting code  $X_v$ ), and that the same voter has not submitted a valid ballot before. To detect multiple ballots from the same voter, each authority keeps track of a list  $B_j$  of valid ballots submitted so far. If one of the above checks fails, the ballot is rejected and the process aborts.

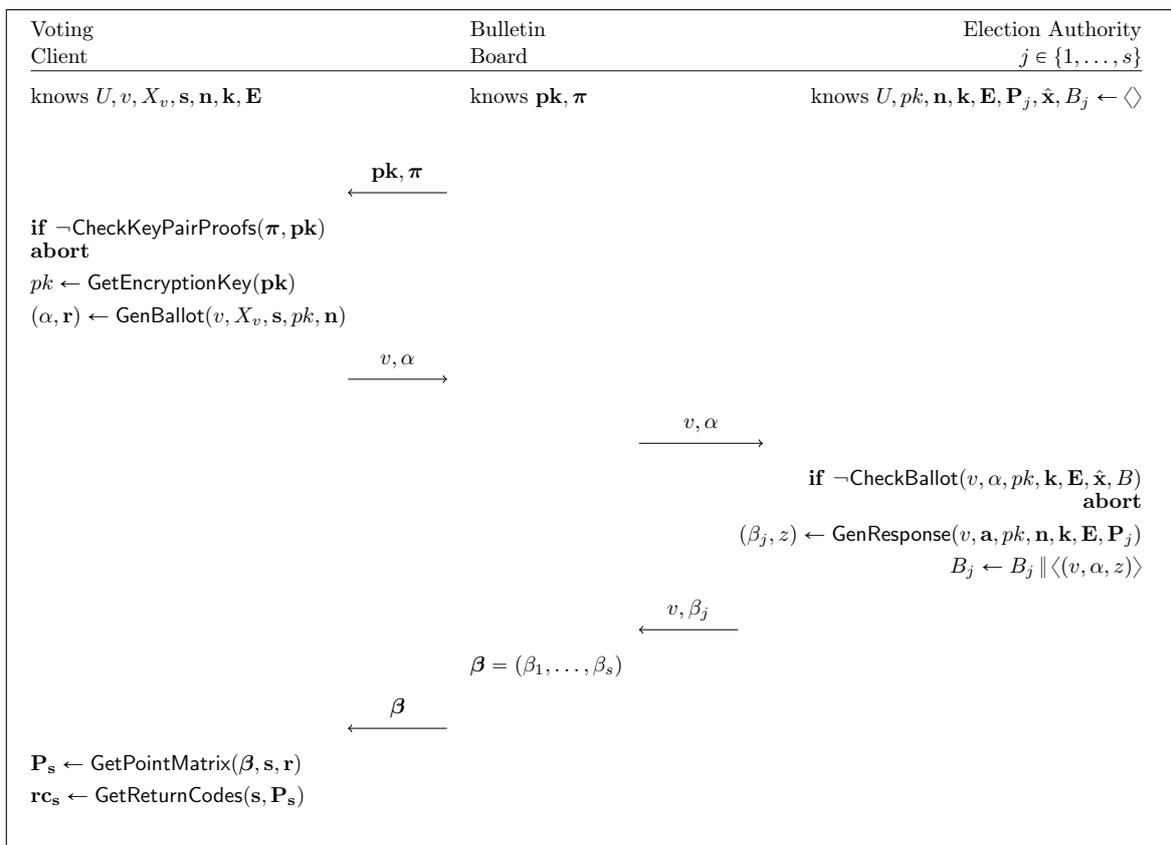
If the ballot  $\alpha$  passes all checks, the election authorities respond to the OT query  $\mathbf{a}$  included in  $\alpha$ . Each of them computes its OT response  $\beta_j$  by calling  $\text{GenResponse}(v, \mathbf{a}, pk, \mathbf{n}, \mathbf{k}, \mathbf{E}, \mathbf{P}_j)$ . The selected points from the matrix  $\mathbf{P}_j$  are the messages to transfer obliviously to the voter via the bulletin board (see Section 6.4.3). By calling  $\text{GetPointMatrix}(\boldsymbol{\beta}, \mathbf{s}, \mathbf{r})$  for  $\boldsymbol{\beta} = (\beta_1, \dots, \beta_s)$ , the voting client derives the  $s$ -by- $k'_v$  matrix  $\mathbf{P}_s$  of selected points from every  $\beta_j$ . Finally, by calling  $\text{GetReturnCodes}(\mathbf{s}, \mathbf{P}_s)$ , it computes the verification codes  $\mathbf{rc}_s = (RC_{s_1}, \dots, RC_{s_{k'_v}})$  for the selected candidates. This whole procedure is depicted in Prot. 7.5.

### 7.2.3. Vote Confirmation

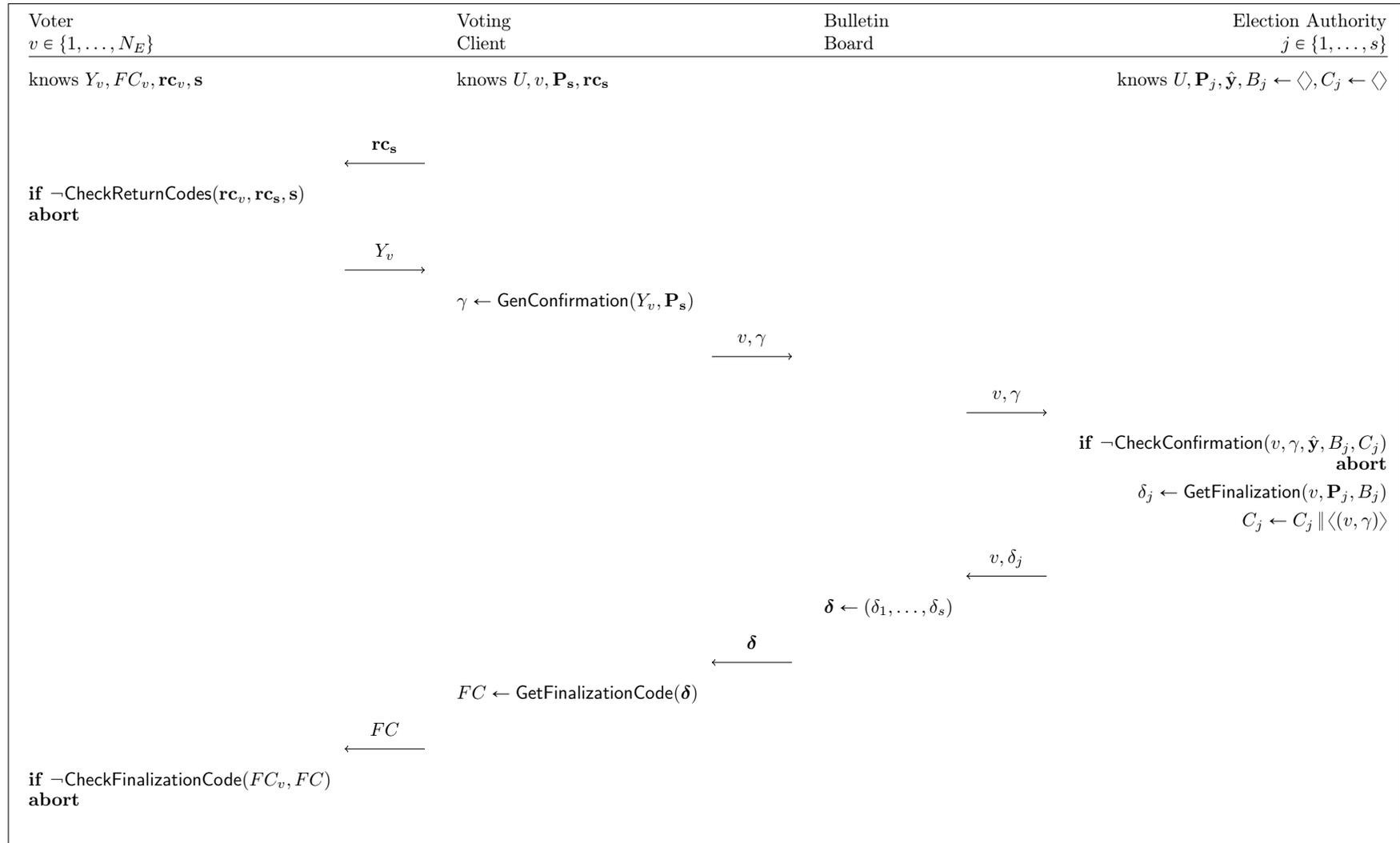
The voting client displays the verification codes  $\mathbf{rc}_s = (RC_{s_1}, \dots, RC_{s_{k'_v}})$  for the selected candidates to the voter for comparing them with the codes  $\mathbf{rc}_v$  printed on voter  $v$ 's voting card. We describe this process by an algorithm call  $\text{CheckReturnCodes}(\mathbf{rc}_v, \mathbf{rc}_s, \mathbf{s})$ , which is executed by the human voter. In case of a match, the voter enters the confirmation code  $Y_v$ , from which the voting client computes the *confirmation*  $\gamma = (\hat{y}_v, \pi_\beta)$  consisting of the voter's public vote approval credential  $\hat{y}_v$  and a non-interactive zero-knowledge proof

$$\pi_\beta = \text{NIZKP}[(y_v^*) : \hat{y}_v = \hat{g}^{y_v^*} \bmod \hat{p}].$$

In this way, the voting client proves knowledge of a sum  $y_v^* = y_v + y'_v \bmod \hat{q}$  of values  $y_v$  (derived from  $Y_v$ ) and  $y'_v$  (derived from  $\mathbf{P}_s$ ). The motivation and details of this particular construction have been discussed in Section 6.4.4.



Protocol 7.5: Vote Casting



Protocol 7.6: Vote Confirmation

After submitting  $\gamma$  via the bulletin board to every authority, they check the validity of the zero-knowledge proof included. In the success case, they respond with their *finalization*  $\delta_j = (F_{vj}, z_{vj})$ . The voting client retrieves the finalization code  $FC$  from the values  $(F_{v,1}, \dots, F_{v,s})$  included in  $\delta = (\delta_1, \dots, \delta_s)$  by calling  $\text{GetFinalizationCode}(\delta)$  and displays it to the voter for comparison. As above, we describe this process by an algorithm call  $\text{CheckFinalizationCode}(FC_v, FC)$  executed by the human voter. The whole process is depicted in Prot.7.6. Note that the randomizations  $(z_{v,1}, \dots, z_{v,s})$  included in  $\delta$  are not needed for computing the finalization code. But their publication enables the verification of the OT responses by external verifiers [31].

## 7.3. Post-Election Phase

In the post-election phase, all  $N \leq N_E$  submitted and confirmed ballots are processed through a mixing and decryption process. The main actors are the election authorities, which perform the mixing in a serial and the decryption in a parallel process. For the decryption, they require their shares  $sk_j$  of the private decryption key, which they have generated during the pre-election phase. Before applying their key shares to the output of the mixing, they verify all previous steps by checking the validity of every ballot collected during the election phase and the correctness of the shuffle proofs. In addition to performing the decryption, they need to demonstrate its correctness with a non-interactive zero-knowledge proof. The very last step of the entire election process is the computation and announcement of the final election result by the election administrator.

### 7.3.1. Mixing

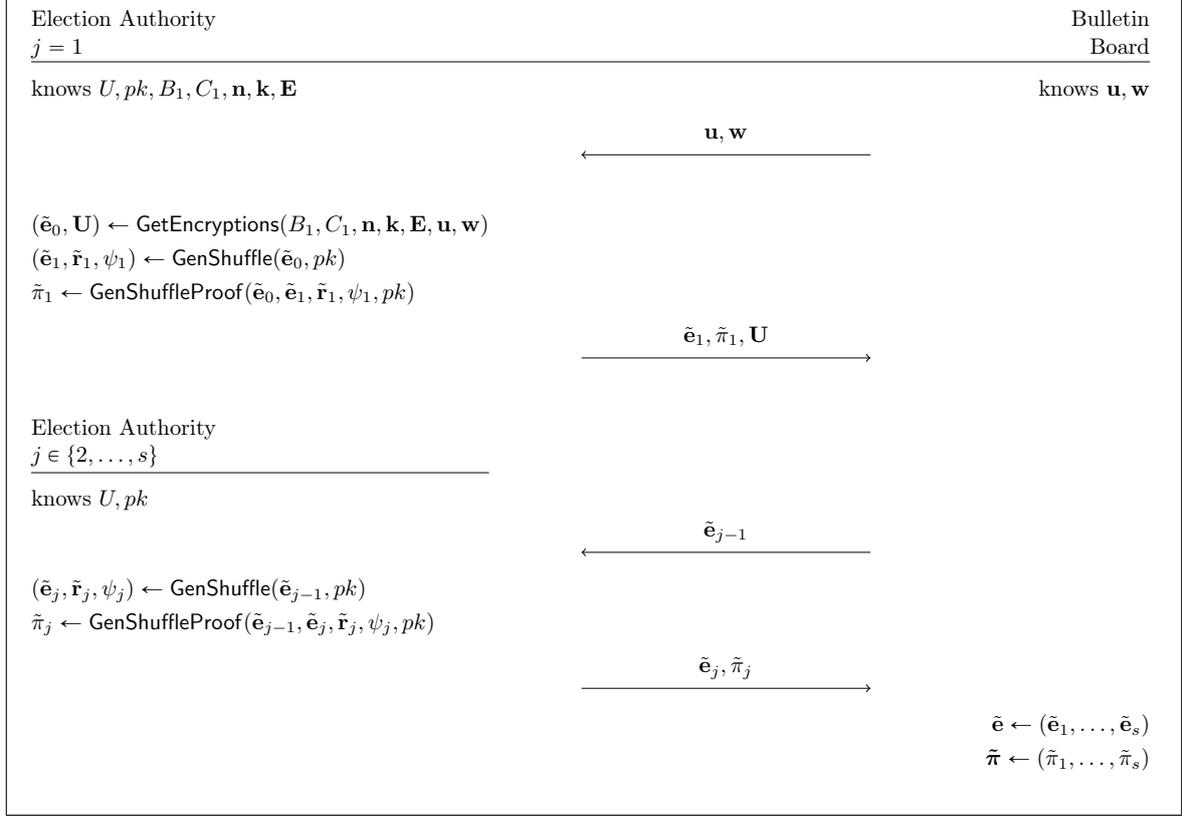
The mixing is a serial process, in which all election authorities are involved. Without loss of generality, we assume that the first mix is performed by the Authority 1, the second by Authority 2, and so on. The process is the same for everyone, except for the first authority, which needs to extract the list of encrypted votes from the submitted ballots and to extend the encryptions of voters with restricted voting rights with default candidates. Recall that during vote casting, each authority keeps track of all submitted ballots and confirmations. In case of Authority 1, corresponding lists are denoted by  $B_1$  and  $C_1$ , respectively. By calling  $\text{GetEncryptions}(B_1, C_1, \mathbf{n}, \mathbf{k}, \mathbf{E}, \mathbf{u}, \mathbf{w})$ , the first authority retrieves the list  $\tilde{\mathbf{e}}_0$  of encrypted votes, and by calling  $\text{GenShuffle}(\tilde{\mathbf{e}}_0, pk)$ , this list is shuffled into  $\tilde{\mathbf{e}}_1 \leftarrow \text{Shuffle}_{pk}(\tilde{\mathbf{e}}_0, \tilde{\mathbf{r}}_1, \psi_1)$ , where  $\tilde{\mathbf{r}}_1$  denotes the re-encryption randomizations and  $\psi_1$  the random permutation. These values are the secret inputs for a non-interactive proof

$$\tilde{\pi}_1 = \text{NIZKP}[(\psi_1, \tilde{\mathbf{r}}_1) : \tilde{\mathbf{e}}_1 = \text{Shuffle}_{pk}(\tilde{\mathbf{e}}_0, \tilde{\mathbf{r}}_1, \psi_1)],$$

which proves the correctness of the shuffle. This proof results from calling the algorithm  $\text{GenShuffleProof}(\tilde{\mathbf{e}}_0, \tilde{\mathbf{e}}_1, \tilde{\mathbf{r}}_1, \psi_1, pk)$ . The results from conducting the first shuffle—the shuffled list of encryptions  $\tilde{\mathbf{e}}_1$  and the zero-knowledge proof  $\tilde{\pi}_1$ —are sent to the bulletin board, together with a matrix  $\mathbf{U}$  that defines the number of default votes added for each candidate. These initial steps of the mixing phase are depicted in the upper part of Prot.7.7.

Exactly the same procedure is repeated  $s$  times, where the output list  $\tilde{\mathbf{e}}_{j-1}$  of the shuffle performed by authority  $j-1$  becomes the input list for the shuffle  $\tilde{\mathbf{e}}_j \leftarrow \text{Shuffle}_{pk}(\tilde{\mathbf{e}}_{j-1}, \tilde{\mathbf{r}}_j, \psi_j)$

performed of authority  $j$ . The whole process over all  $s$  authorities realizes the functionality of a re-encryption mix-net. The final result of the mix-net consists of  $s$  lists of encryptions  $\tilde{\mathbf{E}} = (\tilde{\mathbf{e}}_1, \dots, \tilde{\mathbf{e}}_s)$  with corresponding shuffle proofs  $\tilde{\boldsymbol{\pi}} = (\tilde{\pi}_1, \dots, \tilde{\pi}_s)$ .



Protocol 7.7: Mixing

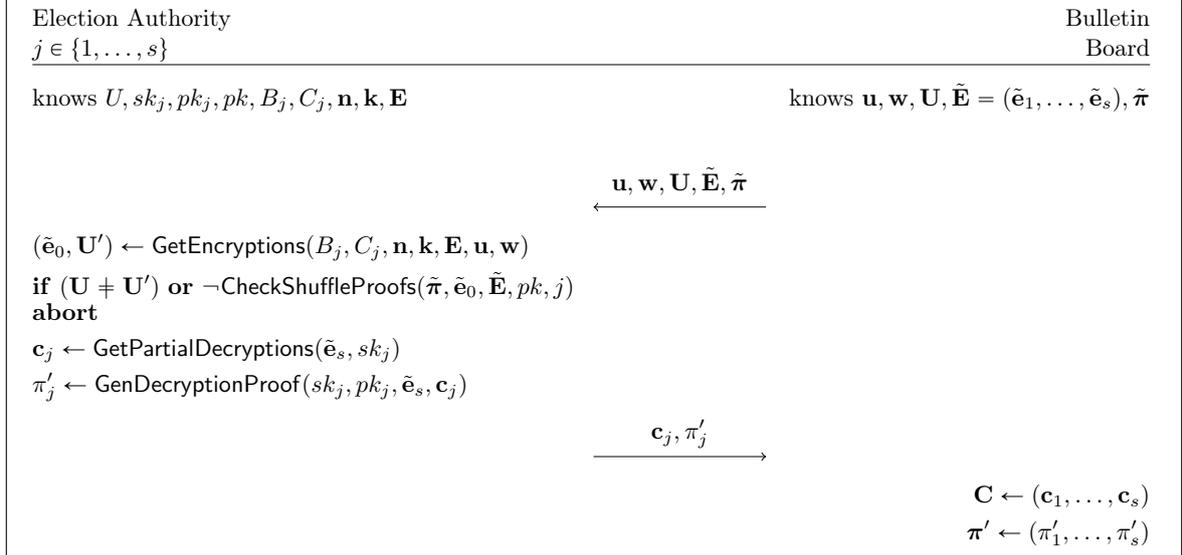
### 7.3.2. Decryption

After the mixing, every authority retrieves the complete output of the mix-net—the shuffled lists of encryptions  $\tilde{\mathbf{E}}$  and the shuffle proofs  $\tilde{\boldsymbol{\pi}}$ —from the bulletin board. The input  $\tilde{\mathbf{e}}_0$  of the first shuffle is retrieved from the submitted ballots by calling  $\text{GetEncryptions}(B_j, C_j, \mathbf{n}, \mathbf{k}, \mathbf{E}, \mathbf{u}, \mathbf{w})$ . Before starting the decryption,  $\text{CheckShuffleProofs}(\tilde{\boldsymbol{\pi}}, \tilde{\mathbf{e}}_0, \tilde{\mathbf{E}}, pk, j)$  is called to verify the correctness of all shuffles. For authority  $j$ , this algorithm loops over all shuffle proofs  $\tilde{\pi}_i$ ,  $i \neq j$ , and checks them individually. As shown in Prot. 7.8, the process aborts in case any of these check fails.

In the success case, the encryptions  $\tilde{\mathbf{e}}_s = ((a_1, b_1), \dots, (a_N, b_N))$  obtained from authority  $s$ —the last mixer in the mix-net—are partially decrypted using the share  $sk_j$  of the private decryption key. Calling  $\text{GetPartialDecryptions}(\tilde{\mathbf{e}}_s, sk_j)$  returns a list  $\mathbf{c}_j = (c_{1,j}, \dots, c_{N,j})$  of partial decryptions  $c_{ij} = b_i^{sk_j}$ , which are published on the bulletin board. To guarantee the correctness of the decryption, a non-interactive decryption proof

$$\pi'_j = \text{NIZKP}[(sk_j) : (c_{1,j}, \dots, c_{N,j}, pk_j) = (b_1^{sk_j}, \dots, b_N^{sk_j}, g^{sk_j})]$$

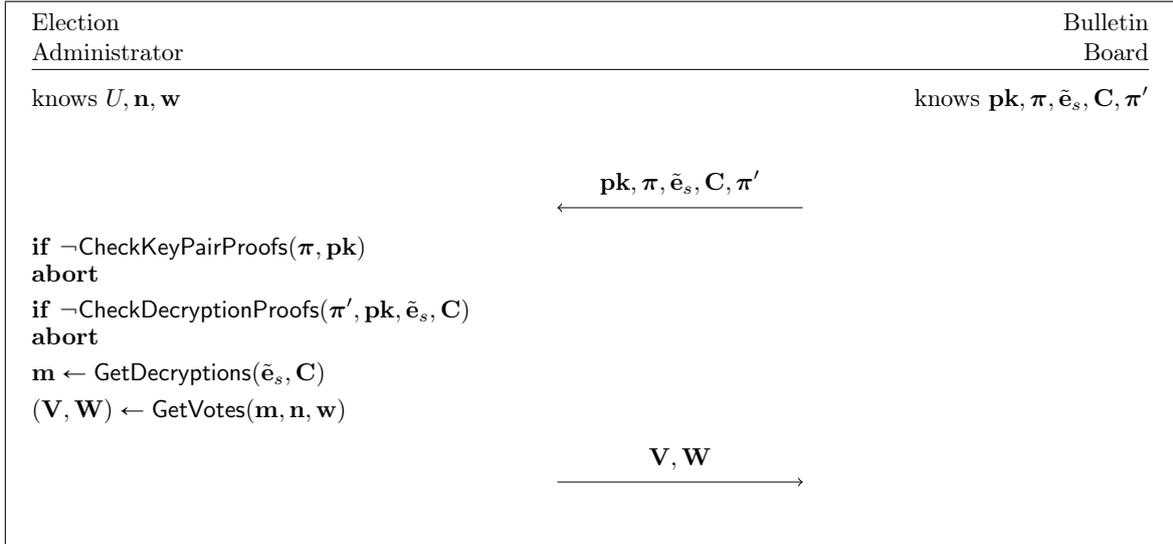
is computed by calling  $\text{GenDecryptionProof}(sk_j, pk_j, \tilde{\mathbf{e}}_s, \mathbf{c}_j)$  and published along with  $\mathbf{c}_j$ . Note that this is a proof of equality of multiple discrete logarithms (see Section 5.4.1). At the end of this process, the partial decryptions and the decryption proofs from all election authorities are available on the bulletin board.



Protocol 7.8: Decryption

### 7.3.3. Tallying

To conclude an election, the election administrator retrieves the partial decryptions of every election authority from the bulletin board. The attached decryption proofs are checked by calling  $\text{CheckDecryptionProofs}(\boldsymbol{\pi}', \mathbf{pk}, \tilde{\mathbf{e}}_s, \mathbf{C})$ . The process aborts if one or more than one check fails. Otherwise, by calling  $\text{GetDecryptions}(\tilde{\mathbf{e}}_s, \mathbf{C})$ , the partial decryptions are assembled and the plaintexts are determined. Recall from Section 6.4.2 that every such plaintext is an encoding  $\Gamma'(\mathbf{s}, w_i) \in \mathbb{G}_q$  of some voter's selection of candidates and the voter's counting circle, and that the individual votes can be retrieved by factorizing this number. By calling  $\text{GetVotes}(\mathbf{m}, \mathbf{n}, \mathbf{w})$ , this process is performed for all plaintexts. The whole tallying process is depicted in Prot. 7.9.



Protocol 7.9: Tallying

## 7.4. Channel Security

In Section 6.1, we have already identified the channels that need to be secured by cryptographic means. Most importantly, we require all messages sent to the bulletin board by either the election administrator or the election authorities to be digitally signed. For this, we assume each of these parties to possess a Schnorr signature key pair  $(sk_X, pk_X)$  and a certificate  $C_X$  that binds the public key  $pk_X$  to party  $X \in \{\text{Admin}, \text{Auth}_1, \dots, \text{Auth}_s\}$ . We assume that checking the validity of certificates is part of checking a signature, i.e., without explicitly describing this process. Therefore, we do not further specify the type, format, and issuer of the certificates and the algorithms for checking them. For this, we refer to current standards such as X.509 and corresponding software libraries and best practices.

Table 7.2 gives an overview of all signatures generated during the protocol execution. For the reasons discussed earlier in Section 6.3.2, we include the election event identifier  $U$  as a message prefix in every signature. Generally, for generating a signature for multiple messages  $m = (m_1, \dots, m_r)$ , we call  $\text{GenSignature}(sk_X, U, m)$  using the party's public key  $pk_X$ . This algorithm implements Schnorr's signature scheme as described in Section 5.6 and as implemented in Alg. 8.62. Note that according to Table 7.2, redundant signatures  $\sigma_1^{\text{param}}$ ,  $\sigma_2^{\text{param}}$ , and  $\sigma_3^{\text{param}}$  are generated by the election administrator during the preparation phase. The reason for this redundancy is to provide tailor-made signatures for all involved parties, i.e., depending on the information they retrieve from the bulletin board during the protocol run.

A special case in the list of signatures shown in Table 7.2 is the entry for Prot. 7.2, which describes the only signature not submitted to the bulletin board. Recall that the voting card data  $\mathbf{d}_j$  generated by election authority  $j$  must be sent over a confidential channel to the printing authority. We realize this confidential channel using a symmetric encryption scheme in combination with the key-encapsulation mechanism from Section 5.7. Instead of signing  $\mathbf{d}_j$ , the result  $c_j \leftarrow \text{GenCiphertext}_\phi(pk_{\text{Print}}, U, \mathbf{d}_j)$  of this hybrid encryption is signed and sent to the printing authority.  $pk_{\text{Print}}$  denotes the public encryption key of the printing

authority. Again, we assume that a certificate for this key exists and is known to everyone.

Issuer	Nr.	Protocol	Parameters	Signatures	Range	
Election administrator	7.1	Election preparation	$\mathbf{d}, \mathbf{w}, \mathbf{c}, \mathbf{n}, \mathbf{k}, \mathbf{E}$ $\mathbf{n}, \mathbf{k}, \mathbf{E}$ $\mathbf{u}, \mathbf{w}$	$\sigma_1^{\text{param}}$ $\sigma_2^{\text{param}}$ $\sigma_3^{\text{param}}$		
	7.9	Tallying	$\mathbf{V}, \mathbf{W}$	$\sigma^{\text{tally}}$		
Election authority $j \in \{1, \dots, s\}$	7.1	Election preparation	$\hat{\mathbf{x}}_j, \hat{\mathbf{y}}_j, \hat{\pi}_j$	$\sigma_j^{\text{prep}}$		
	7.2	Printing	$c_j$	$\sigma_j^{\text{print}}$		
	7.3	Key generation	$pk_j, \pi_j$	$\sigma_j^{\text{kgen}}$		
	7.5	Vote casting	$v, \beta_j$	$\sigma_{ij}^{\text{cast}}$		$i \in \{1, \dots, N_B\}$
	7.6	Vote confirmation	$v, \delta_j$	$\sigma_{ij}^{\text{conf}}$		$i \in \{1, \dots, N_C\}$
	7.7	Mixing	$\tilde{\mathbf{e}}_j, \tilde{\pi}_j$	$\sigma_j^{\text{mix}}$		
	7.8	Decryption	$\mathbf{c}_j, \pi'_j$	$\sigma_j^{\text{dec}}$		

Table 7.2.: Overview of the signatures generated during the protocol execution.

In Table 7.3, which provides the counterpart of the above list of signatures, we show the necessary signature verifications performed during a complete protocol run. In principle, each time a signed message is retrieved from the bulletin board or received over a direct channel, its attached signature is verified. There is only one exception from this general rule. In Prot. 7.7, i.e., during the mixing process, checking the signatures for the data retrieved from the bulletin board is not mandatory. The mixing process, as implemented in this protocol, is an optimistic procedure, in which each participating election authority performs its task without questioning the correctness of the mixing steps executed previously by other authorities. Since checking the overall correctness of the mix-net is done in the beginning of the decryption process of Prot. 7.8, no harm can result from this way of performing the mixing. The same holds for checking the signatures issued for the data involved in this protocol step, i.e., for  $(\mathbf{u}, \mathbf{w})$  and for every  $(\tilde{\mathbf{e}}_j, \tilde{\pi}_j)$ , which is done by every election authority as an initial step of the decryption process.

Verifier	Nr.	Protocol	Parameters	Signatures	Range
Election administrator	7.9	Tallying	$pk_j, \pi_j$ $\tilde{\mathbf{e}}_s, \tilde{\pi}_s$ $\mathbf{c}_j, \pi'_j$	$\sigma_j^{\text{kgen}}$ $\sigma_s^{\text{mix}}$ $\sigma_j^{\text{dec}}$	$j \in \{1, \dots, s\}$
Election authority $j \in \{1, \dots, s\}$	7.1	Election preparation	$\mathbf{n}, \mathbf{k}, \mathbf{E}$ $\hat{\mathbf{x}}_j, \hat{\mathbf{y}}_j, \hat{\pi}_j$	$\sigma_2^{\text{param}}$ $\sigma_j^{\text{prep}}$	
	7.3	Key generation	$pk_j, \pi_j$	$\sigma_j^{\text{kgen}}$	
	7.8	Decryption	$\mathbf{u}, \mathbf{w}$ $\tilde{\mathbf{e}}_j, \tilde{\pi}_j$	$\sigma_3^{\text{param}}$ $\sigma_j^{\text{mix}}$	
Voting client	7.4	Candidate selection	$\mathbf{d}, \mathbf{w}, \mathbf{c}, \mathbf{n}, \mathbf{k}, \mathbf{E}$	$\sigma_1^{\text{param}}$	
	7.5	Vote casting	$pk_j, \pi_j$ $v, \beta_j$	$\sigma_j^{\text{kgen}}$ $\sigma_{ij}^{\text{cast}}$	
	7.6	Vote confirmation	$v, \delta_j$	$\sigma_{ij}^{\text{conf}}$	
Printing authority	7.2	Printing	$\mathbf{d}, \mathbf{w}, \mathbf{c}, \mathbf{n}, \mathbf{k}, \mathbf{E}$ $c_j$	$\sigma_1^{\text{param}}$ $\sigma_j^{\text{print}}$	

Table 7.3.: Overview of the signatures verified during the election process.

## 8. Pseudo-Code Algorithms

To complete the formal description of the cryptographic voting protocol from the previous chapter, we will now present all necessary algorithms in pseudo-code. This will provide an even closer look at the details of the computations performed during the entire election process. The algorithms are numbered according to their appearance in the protocol. To avoid code redundancy and for improved clarity, some algorithms delegate certain tasks to sub-algorithms. An overview of all algorithms and sub-algorithms is given at the beginning of every subsection. Every algorithm is commented in the caption below the pseudo-code, but apart from that, we do not give further explanations. In Section 8.1, we start with some general algorithms for specific tasks, which are needed at multiple places. In Sections 8.2 to 8.4, we specify the algorithms of the respective protocol phases.

With respect to the names attributed to the algorithms, we apply the convention of using the prefix “Gen” for non-deterministic algorithms, the prefix “Get” for general deterministic algorithms, and the prefixes “Is”, “Has”, or “Check” for predicates. In the case of non-deterministic algorithms, we assume the existence of a cryptographically secure pseudo-random number generator (PRNG) and access to a high-entropy seed. We require such a PRNG for picking elements  $r \in_R \mathbb{Z}_q$ ,  $r \in_R \mathbb{G}_q$ ,  $r \in_R \mathbb{Z}_{\hat{q}}$ , and  $r \in_R [a, b]$  uniformly at random. Since implementing a PRNG is a difficult problem on its own, it cannot be addressed in this document. Corresponding algorithms are usually available in standard cryptographic libraries of modern programming languages.

The public security parameters from Section 6.3.1 are assumed to be known in every algorithm, i.e., we do not pass them explicitly as parameters. Most numeric calculations in the algorithms are performed modulo  $p$ ,  $q$ ,  $\hat{p}$ , or  $\hat{q}$ . For maximal clarity, we indicate the modulus in each individual case. We suppose that efficient algorithms are available for computing modular exponentiations  $x^y \bmod p$  and modular inverses  $x^{-1} \bmod p$ . Divisions  $x/y \bmod p$  are handled as  $xy^{-1} \bmod p$  and exponentiations  $x^{-y} \bmod p$  with negative exponents as  $(x^{-1})^y \bmod p$  or  $(x^y)^{-1} \bmod p$ . We also assume that readers are familiar with mathematical notations for sums and products, such that implementing expressions like  $\sum_{i=1}^N x_i$  or  $\prod_{i=1}^N x_i$  is straightforward.

An important precondition for every algorithm is the validity of the input parameters, for example that an ElGamal encryption  $e = (a, b)$  is an element of  $\mathbb{G}_q \times \mathbb{G}_q$  or that a given input lists has the desired length. We specify all preconditions for every algorithm, but we do not give explicit code to perform corresponding checks. However, as many attacks—for example on mix-nets—are based on infiltrating invalid parameters, we stress the importance of conducting such checks in an actual implementation. For an efficient way of testing group memberships  $x \in \mathbb{G}_q$ , we refer to Alg. 8.2.

## 8.1. General Algorithms

We start with some general algorithms that are called by at least two other algorithms in at least two different protocol phases. They are all deterministic. In Table 8.1 we give an overview. The algorithm `IsMember( $x$ )`, which is called by `GetPrimes( $n$ )` for checking the set membership of values  $x \in \mathbb{Z}_p$ , can also be used for checking the validity of such parameters in other algorithms. As mentioned before, our algorithms do not contain explicit codes for making such checks.

Nr.	Algorithm	Called by	Protocol
8.1	<code>GetPrimes(<math>n</math>)</code>	Algs. 8.24, 8.31, 8.45, 8.61 and 9.9	7.5, 7.7, 7.8, 7.9
8.2	$\hookrightarrow$ <code>IsMember(<math>x</math>)</code>		
8.3	<code>GetGenerators(<math>n</math>)</code>	Algs. 8.51 and 8.55	7.7, 7.8
8.4	<code>GetNIZKPChallenge(<math>y, t, \kappa</math>)</code>	Algs. 8.12, 8.14, 8.19, 8.21, 8.27, 8.30, 8.38, 8.41, 8.51, 8.55, 8.57, 8.59, 9.4, 9.6, 9.14 and 9.17	7.1, 7.3, 7.5, 7.6, 7.7, 7.8, 7.9
8.5	<code>GetNIZKPChallenges(<math>n, y, \kappa</math>)</code>	Algs. 8.51 and 8.55	7.7, 7.8

Table 8.1.: Overview of general algorithms for specific tasks.

Other general algorithms have been introduced in the Chapter 4 for converting integers, strings, and byte arrays and for hash value computations. We do not repeat them here. There are four algorithms in total, for which we not give explicit pseudo-code: `Sort $_{\leq}$ ( $S$ )` for sorting a list  $S$  according to some total order  $\leq$ , `UTF8( $S$ )` for converting a string  $S$  into a byte array according to the UTF-8 character encoding, `Hash $_L$ ( $B$ )` for computing the hash value of length  $L$  (bytes) of an input byte array  $B$  (see Section 10.1), and `JacobiSymbol( $x, p$ )` for computing the Jacobi symbol  $\left(\frac{x}{p}\right) \in \{-1, 0, 1\}$  for two integers  $x$  and  $p$ . A proposal for `Hash $_L$ ( $B$ )` based on the SHA-256 hash algorithm is given in Section 10.1.

For the first three algorithms, standard implementations are available in most modern programming languages. Algorithms to compute the Jacobi symbol are not so widely available, but `GMPLib`<sup>1</sup>, one of the fastest and most widely used libraries for multiple-precision arithmetic, provides an implementation of the Kronecker symbol, which includes the Jacobi symbol as special case. If no off-the-shelf implementation is available, we refer to existing pseudo-code algorithms such as [2, pp. 76–77].

---

<sup>1</sup>See <https://gmplib.org>

```

Algorithm: GetPrimes( $n$ )
Input: Number of primes  $n \geq 0$ 
 $x \leftarrow 1$ 
for  $i = 1, \dots, n$  do
  repeat
    if  $x \leq 2$  then
       $x \leftarrow x + 1$ 
    else
       $x \leftarrow x + 2$ 
    if  $x \geq p$  then
      return  $\perp$  //  $n$  is incompatible with  $p$ 
    until IsPrime( $x$ ) and IsMember( $x$ ) // see Alg. 8.2
   $p_i \leftarrow x$ 
 $\mathbf{p} \leftarrow (p_1, \dots, p_n)$ 
return  $\mathbf{p}$  //  $\mathbf{p} \in (\mathbb{G}_q \cap \mathbb{P})^n$ 

```

Algorithm 8.1: Computes the first  $n$  prime numbers from  $\mathbb{G}_q \subset \mathbb{Z}_p^*$ . The computation possibly fails if  $n$  is too large or  $p$  is too small. In a more efficient implementation of this algorithm, the list of resulting primes is accumulated in a cache or precomputed for the largest expected value  $n_{\max} \geq n$ .

```

Algorithm: IsMember( $x$ )
Input: Number to test  $x \in \mathbb{N}$ 
if  $1 \leq x < p$  then
   $j \leftarrow \text{JacobiSymbol}(x, p)$  //  $j \in \{-1, 0, 1\}$ 
  if  $j = 1$  then
    return true
return false

```

Algorithm 8.2: Checks if a positive integer  $x \in \mathbb{N}$  is an element of  $\mathbb{G}_q \subset \mathbb{Z}_p^*$ . The core of the algorithm is the computation of the Jacobi symbol  $\left(\frac{x}{p}\right) \in \{-1, 0, 1\}$ , for which we refer to existing algorithms such as [2, pp. 76–77] or implementations in libraries such as GMPLib.

**Algorithm:** GetGenerators( $n$ )

**Input:** Number of independent generators  $n \geq 0$

**for**  $i = 1, \dots, n$  **do**

$x \leftarrow 0$

**repeat**

$x \leftarrow x + 1$

$h_i \leftarrow \text{ToInteger}(\text{RecHash}_L(\text{"chVote"}, \text{"ggen"}, i, x)) \bmod p$       // see Algs. 4.5  
        and 4.9

$h_i \leftarrow h_i^2 \bmod p$

**until**  $h_i \notin \{0, 1\}$       // these cases are very unlikely

$\mathbf{h} \leftarrow (h_1, \dots, h_n)$

**return**  $\mathbf{h}$

//  $\mathbf{h} \in (\mathbb{G}_q \setminus \{1\})^n$

Algorithm 8.3: Computes  $n$  independent generators of  $\mathbb{G}_q \subset \mathbb{Z}_p^*$ . The algorithm is an adaption of the NIST standard FIPS PUB 186-4 [2, Appendix A.2.3]. The string "chVote" guarantees that the resulting values are specific to the chVote project. In a more efficient implementation of this algorithm, the list of resulting generators is accumulated in a cache or precomputed for the largest expected value  $n_{\max} \geq n$ .

**Algorithm:** GetNIZKPChallenge( $y, t, \kappa$ )

**Input:** Public value  $y \in Y$ ,  $Y$  unspecified

    Commitment  $t \in T$ ,  $T$  unspecified

    Soundness strength  $1 \leq \kappa \leq 8L$

$c \leftarrow \text{ToInteger}(\text{RecHash}_L(y, t)) \bmod 2^\kappa$       // see Algs. 4.5 and 4.9

**return**  $c$

//  $c \in \mathbb{Z}_{2^\kappa}$

Algorithm 8.4: Computes a NIZKP challenge  $0 \leq c < 2^\kappa$  for a given public value  $y$  and a public commitment  $t$ . The domains  $Y$  and  $T$  of the input values are unspecified.

**Algorithm:** GetNIZKPChallenges( $n, y, \kappa$ )

**Input:** Number of challenges  $n \geq 0$

    Public value  $y \in Y$ ,  $Y$  unspecified

    Soundness strength  $1 \leq \kappa \leq 8L$

$H \leftarrow \text{RecHash}_L(y)$       // see Alg. 4.9

**for**  $i = 1, \dots, n$  **do**

$I \leftarrow \text{RecHash}_L(i)$       // see Alg. 4.9

$c_i \leftarrow \text{ToInteger}(\text{Hash}_L(H \parallel I)) \bmod 2^\kappa$       // see Alg. 4.5

$\mathbf{c} \leftarrow (c_1, \dots, c_n)$

**return**  $\mathbf{c}$

//  $\mathbf{c} \in \mathbb{Z}_{2^\kappa}^n$

Algorithm 8.5: Computes  $n$  challenges  $0 \leq c_i < 2^\kappa$  for a given of public value  $y$ . The domain  $Y$  of the input value is unspecified. The results in  $\mathbf{c} = (c_1, \dots, c_n)$  are identical to  $c_i = \text{ToInteger}(\text{RecHash}_L(y, i)) \bmod 2^\kappa$ , but precomputing  $H$  makes the algorithm more efficient, especially if  $y$  is a complex mathematical object.

## 8.2. Pre-Election Phase

The main actors in the pre-election phase are the election authorities. For the given election definition consisting of values  $\mathbf{n}$ ,  $\mathbf{k}$ , and  $\mathbf{E}$ , each election authority generates a share of the electorate data by calling Alg. 8.6. This is the main algorithm of the election preparation, which invokes several sub-algorithms for more specific tasks. Table 8.2 gives an overview of all algorithms of the pre-election phase. The shares of the public credentials of every authority, which are exchanged using the bulletin board, are assembled by every election authorities using Alg. 8.15. The shares of the voting card data, which are sent to the printing authority over a confidential channel, are assembled to create the voting cards by calling Alg. 8.16. The corresponding sub-task for creating a single voting card is delegated to Alg. 8.17, but the formatting details are not specified explicitly. Some other algorithms are required for generating shares of the encryption key pair and for assembling the shares of the public key. For a more detailed description of the pre-election phase, we refer to Section 7.1.

Nr.	Algorithm	Called by	Protocol
8.6	GenElectorateData( $\mathbf{n}, \mathbf{k}, \mathbf{E}$ )	Election authority	7.1
8.7	↳ GenPoints( $n, k$ )		
8.8	↳ GenPolynomial( $d$ )		
8.9	↳ GetYValue( $x, \mathbf{a}$ )		
8.10	↳ GetCodes( $\mathbf{p}$ )		
8.11	↳ GenCredentials( $y'$ )		
8.12	GenCredentialProof( $\mathbf{x}_j, \mathbf{y}_j, \hat{\mathbf{x}}_j, \hat{\mathbf{y}}_j$ )	Election authority	
8.13	CheckCredentialProofs( $\hat{\boldsymbol{\pi}}, \hat{\mathbf{X}}, \hat{\mathbf{Y}}, i$ )	Election authority	
8.14	↳ CheckCredentialProof( $\hat{\pi}, \hat{\mathbf{x}}, \hat{\mathbf{y}}$ )		
8.15	GetPublicCredentials( $\hat{\mathbf{X}}, \hat{\mathbf{Y}}$ )	Election authority	
8.16	GetVotingCards( $\mathbf{d}, \mathbf{w}, \mathbf{c}, \mathbf{n}, \mathbf{k}, \mathbf{E}, \mathbf{D}$ )	Printing authority	7.2
8.17	↳ GetVotingCard( $v, D, w, \mathbf{c}, \mathbf{n}, \mathbf{k}, X, Y, FC, \mathbf{rc}$ )		
8.18	GenKeyPair()	Election authority	7.3
8.19	GenKeyPairProof( $sk, pk$ )	Election authority	
8.20	CheckKeyPairProofs( $\boldsymbol{\pi}, \mathbf{pk}$ )	Election authority	
8.21	↳ CheckKeyPairProof( $\pi, pk$ )		
8.22	GetEncryptionKey( $\mathbf{pk}$ )	Election authority	

Table 8.2.: Overview of algorithms and sub-algorithms of the pre-election phase.

**Algorithm: GenElectorateData( $\mathbf{n}, \mathbf{k}, \mathbf{E}$ )****Input:** Number of candidates  $\mathbf{n} = (n_1, \dots, n_t)$ ,  $n_j \geq 2$ Number of selections  $\mathbf{k} = (k_1, \dots, k_t)$ ,  $0 < k_j < n_j$ Eligibility matrix  $\mathbf{E} = (e_{ij}) \in \mathbb{B}^{N_E \times t}$  $n \leftarrow \sum_{j=1}^t n_j$ **for**  $i = 1, \dots, N_E$  **do**

$k'_i \leftarrow \sum_{j=1}^t e_{ij} k_j$	
$(\mathbf{p}_i, y'_i) \leftarrow \text{GenPoints}(n, k'_i)$	// $\mathbf{p}_i = (p_{i,1}, \dots, p_{i,n})$ , see Alg. 8.7
$(F_i, \mathbf{r}_i) \leftarrow \text{GetCodes}(\mathbf{p}_i)$	// see Alg. 8.10
$(x_i, y_i, y_i^*, \hat{x}_i, \hat{y}_i) \leftarrow \text{GenCredentials}(y'_i)$	// see Alg. 8.11
$d_i \leftarrow (x_i, y_i, F_i, \mathbf{r}_i)$	

 $\mathbf{d} \leftarrow (d_1, \dots, d_{N_E})$  $\mathbf{x} \leftarrow (x_1, \dots, x_{N_E}), \mathbf{y} \leftarrow (y_1^*, \dots, y_{N_E}^*)$  $\hat{\mathbf{x}} \leftarrow (\hat{x}_1, \dots, \hat{x}_{N_E}), \hat{\mathbf{y}} \leftarrow (\hat{y}_1, \dots, \hat{y}_{N_E})$  $\mathbf{P} \leftarrow (p_{ij})_{N_E \times n}$ **return**  $(\mathbf{d}, \mathbf{x}, \mathbf{y}, \hat{\mathbf{x}}, \hat{\mathbf{y}}, \mathbf{P})$  //  $\mathbf{d} \in (\mathbb{Z}_{\hat{q}_x} \times \mathbb{Z}_{\hat{q}_y} \times \mathcal{B}^{L_F} \times (\mathcal{B}^{L_R})^n)^{N_E}$ ,  $\mathbf{x} \in \mathbb{Z}_{\hat{q}_x}^{N_E}$ ,  $\mathbf{y} \in \mathbb{Z}_{\hat{q}}^{N_E}$   
//  $\hat{\mathbf{x}} \in \mathbb{G}_{\hat{q}}^{N_E}$ ,  $\hat{\mathbf{y}} \in \mathbb{G}_{\hat{q}}^{N_E}$ ,  $\mathbf{P} \in (\mathbb{Z}_{\hat{q}}^2)^{N_E \times n}$ 

Algorithm 8.6: Generates the authority's share of the voting card data and credentials for the whole electorate. For this, the algorithm computes for each voter  $i$  the permitted number  $k'_i = \sum_{j=1}^t e_{ij} k_j$  of selections of the current election event. Algs. 8.7, 8.10 and 8.11 are called to generate the voting card data and the credentials for each single voter. At the end, the responses of these calls are grouped into corresponding tuples  $\mathbf{d}$ ,  $\mathbf{x}$ ,  $\mathbf{y}$ ,  $\hat{\mathbf{x}}$ , and  $\hat{\mathbf{y}}$ , and into a matrix  $\mathbf{P} = (p_{ij})_{N_E \times n}$  of random points  $p_{ij} = (x_{ij}, y_{ij})$ , of which  $k'_i$  points will be transferred obliviously to the voters during vote casting (see Prot. 7.5).

```

Algorithm: GenPoints( $n, k$ )
Input: Number of candidates  $n \geq 2$ 
          Number of selections  $0 < k < n$ 
 $\mathbf{a} \leftarrow \text{GenPolynomial}(k - 1)$  //  $\mathbf{a} = (a_0, \dots, a_{k-1})$ , see Alg. 8.8
 $X \leftarrow \{0\}$  // Set of  $x$ -values to be excluded
for  $i = 1, \dots, n$  do
   $x \in_R \mathbb{Z}_{\hat{q}} \setminus X$ 
   $X \leftarrow X \cup \{x\}$  // avoid picking the same  $x$ -value twice
   $y \leftarrow \text{GetYValue}(x, \mathbf{a})$  // see Alg. 8.9
   $p_i \leftarrow (x, y)$ 
 $y' \leftarrow \text{GetYValue}(0, \mathbf{a})$  // see Alg. 8.9
 $\mathbf{p} \leftarrow (p_1, \dots, p_n)$ 
return  $(\mathbf{p}, y')$  //  $\mathbf{p} \in (\mathbb{Z}_{\hat{q}}^2)^n, y' \in \mathbb{Z}_{\hat{q}}$ 

```

Algorithm 8.7: Generates a list of  $n$  random points picked from a random polynomial  $A(X) \in_R \mathbb{Z}_{\hat{q}}[X]$  of degree  $k - 1$ . The random polynomial is obtained from calling Alg. 8.8. Additionally, using Alg. 8.9, the value  $y' = A(0)$  is computed and returned together with the random points.

```

Algorithm: GenPolynomial( $d$ )
Input: Degree  $d \geq -1$ 
if  $d = -1$  then
   $\mathbf{a} \leftarrow (0)$ 
else
  for  $i = 0, \dots, d - 1$  do
     $a_i \in_R \mathbb{Z}_{\hat{q}}$ 
   $a_d \in_R \mathbb{Z}_{\hat{q}} \setminus \{0\}$ 
   $\mathbf{a} \leftarrow (a_0, \dots, a_d)$ 
return  $\mathbf{a}$  //  $\mathbf{a} \in \mathbb{Z}_{\hat{q}}^{d+1}$ 

```

Algorithm 8.8: Generates the coefficients  $a_0, \dots, a_d$  of a random polynomial  $A(X) = \sum_{i=0}^d a_i X^i \pmod{\hat{q}}$  of degree  $d \geq 0$ . The algorithm also accepts  $d = -1$  as input, which we interpret as the polynomial  $A(X) = 0$ . In this case, the algorithm returns the coefficient list  $\mathbf{a} = (0)$ .

**Algorithm:** GetYValue( $x, \mathbf{a}$ )

**Input:** Value  $x \in \mathbb{Z}_{\hat{q}}$

Coefficients  $\mathbf{a} = (a_0, \dots, a_d) \in \mathbb{Z}_{\hat{q}}^{d+1}$ ,  $d \geq 0$

**if**  $x = 0$  **then**

$y \leftarrow a_0$

**else**

$y \leftarrow 0$

**for**  $i = d, \dots, 0$  **do**

$y \leftarrow a_i + x \cdot y \bmod \hat{q}$

**return**  $y$

//  $y \in \mathbb{Z}_{\hat{q}}$

Algorithm 8.9: Computes the value  $y = A(x) \in \mathbb{Z}_{\hat{q}}$  obtained from evaluating the polynomial  $A(X) = \sum_{i=0}^d a_i X^i \bmod \hat{q}$  at position  $x$ . The algorithm is an implementation of Horner's method.

**Algorithm:** GetCodes( $\mathbf{p}$ )

**Input:** Points  $\mathbf{p} = (p_1, \dots, p_n) \in (\mathbb{Z}_{\hat{q}}^2)^n$

$F \leftarrow \text{Truncate}(\text{RecHash}_L(\mathbf{p}), L_F)$

// see Alg. 4.9

**for**  $i = 1, \dots, n$  **do**

$R_i \leftarrow \text{Truncate}(\text{RecHash}_L(p_i), L_R)$

// see Alg. 4.9

$\mathbf{r} \leftarrow (R_1, \dots, R_n)$

**return**  $(F, \mathbf{r})$

//  $F \in \mathcal{B}^{L_F}$ ,  $\mathbf{r} \in (\mathcal{B}^{L_R})^n$

Algorithm 8.10: Generates an authority's shares of the secret verification and finalization codes for a single voter.

**Algorithm:** GenCredentials( $y'$ )

**Input:** Vote validity credential  $y' \in \mathbb{Z}_{\hat{q}}$

$\hat{q}'_x \leftarrow \lfloor \hat{q}_x / s \rfloor$ ,  $x \in_R \mathbb{Z}_{\hat{q}'_x}$

$\hat{q}'_y \leftarrow \lfloor \hat{q}_y / s \rfloor$ ,  $y \in_R \mathbb{Z}_{\hat{q}'_y}$

$y^* \leftarrow y + y' \bmod \hat{q}$

$\hat{x} \leftarrow \hat{g}^x \bmod \hat{p}$

$\hat{y} \leftarrow \hat{g}^{y^*} \bmod \hat{p}$

**return**  $(x, y, y^*, \hat{x}, \hat{y})$

//  $x, y, y^* \in \mathbb{Z}_{\hat{q}}$ ,  $\hat{x}, \hat{y} \in \mathbb{G}_{\hat{q}}$

Algorithm 8.11: Generates an authority's shares of the voting, confirmation, and vote approval credentials for a single voter.

**Algorithm:** GenCredentialProof( $\mathbf{x}, \mathbf{y}, \hat{\mathbf{x}}, \hat{\mathbf{y}}$ )

**Input:** Private credentials  $\mathbf{x} = (x_1, \dots, x_{N_E}) \in \mathbb{Z}_{\hat{q}}^{N_E}$   
Private credentials  $\mathbf{y} = (y_1, \dots, y_{N_E}) \in \mathbb{Z}_{\hat{q}}^{N_E}$   
Public credentials  $\hat{\mathbf{x}} = (\hat{x}_1, \dots, \hat{x}_{N_E}) \in \mathbb{G}_{\hat{q}}^{N_E}$   
Public credentials  $\hat{\mathbf{y}} = (\hat{y}_1, \dots, \hat{y}_{N_E}) \in \mathbb{G}_{\hat{q}}^{N_E}$

**for**  $i = 1, \dots, N_E$  **do**  
     $\omega_i \in_R \mathbb{Z}_{\hat{q}}, v_i \in_R \mathbb{Z}_{\hat{q}}$   
     $t_i \leftarrow (\hat{g}^{\omega_i} \bmod \hat{p}, \hat{g}^{v_i} \bmod \hat{p})$   
 $\mathbf{t} \leftarrow (t_1, \dots, t_{N_E})$   
 $\mathbf{y} \leftarrow (\hat{\mathbf{x}}, \hat{\mathbf{y}})$   
 $c \leftarrow \text{GetNIZKPChallenge}(y, \mathbf{t}, \tau)$  // see Alg. 8.4  
**for**  $i = 1, \dots, N_E$  **do**  
     $s_i \leftarrow (\omega_i - c \cdot x_i \bmod \hat{q}, v_i - c \cdot y_i \bmod \hat{q})$   
 $\mathbf{s} \leftarrow (s_1, \dots, s_{N_E})$   
 $\hat{\pi} \leftarrow (\mathbf{t}, \mathbf{s})$   
**return**  $\hat{\pi}$  //  $\hat{\pi} \in (\mathbb{G}_q^2)^{N_E} \times (\mathbb{Z}_q^2)^{N_E}$

Algorithm 8.12: Generates a proof of knowing all private credentials  $\mathbf{x}$  and  $\mathbf{y}$ . For the proof verification, see Alg. 8.14.

**Algorithm:** CheckCredentialProofs( $\hat{\pi}, \hat{\mathbf{X}}, \hat{\mathbf{Y}}, i$ )

**Input:** Credential proofs  $\hat{\pi} = (\hat{\pi}_1, \dots, \hat{\pi}_s), \hat{\pi}_j \in (\mathbb{G}_q^2)^{N_E} \times (\mathbb{Z}_q^2)^{N_E}$   
Public credentials  $\hat{\mathbf{X}} = (\hat{x}_{ij}) \in \mathbb{G}_{\hat{q}}^{N_E \times s}$   
Public credentials  $\hat{\mathbf{Y}} = (\hat{y}_{ij}) \in \mathbb{G}_{\hat{q}}^{N_E \times s}$   
Authority index  $i \in \{1, \dots, s\}$

**for**  $j = 1, \dots, s$  **do**  
    **if**  $i \neq j$  **then** // check proofs from others only  
         $\hat{\mathbf{x}}_j \leftarrow \text{GetCol}(\hat{\mathbf{X}}, j), \hat{\mathbf{y}}_j \leftarrow \text{GetCol}(\hat{\mathbf{Y}}, j)$   
        **if**  $\neg \text{CheckCredentialProof}(\hat{\pi}_j, \hat{\mathbf{x}}_j, \hat{\mathbf{y}}_j)$  **then** // see Alg. 8.14  
            **return** *false*  
**return** *true*

Algorithm 8.13: Checks if the credential proofs  $\hat{\pi}$  generated by  $s$  authorities are correct.

**Algorithm:** CheckCredentialProof( $\hat{\pi}, \hat{\mathbf{x}}, \hat{\mathbf{y}}$ )

**Input:** Credential proof  $\hat{\pi} = (\mathbf{t}, \mathbf{s})$ ,  $\mathbf{t} \in (\mathbb{G}_q^2)^{N_E}$ ,  $\mathbf{s} = (s_1, \dots, s_{N_E})$ ,  $s_i = (s_{i,1}, s_{i,2}) \in \mathbb{Z}_q^2$

Public credentials  $\hat{\mathbf{x}} = (\hat{x}_1, \dots, \hat{x}_{N_E}) \in \mathbb{G}_q^{N_E}$

Public credentials  $\hat{\mathbf{y}} = (\hat{y}_1, \dots, \hat{y}_{N_E}) \in \mathbb{G}_q^{N_E}$

$y \leftarrow (\hat{\mathbf{x}}, \hat{\mathbf{y}})$

$c \leftarrow \text{GetNIZKPChallenge}(y, \mathbf{t}, \tau)$

// see Alg. 8.4

**for**  $i = 1, \dots, N_E$  **do**

$t'_i \leftarrow (\hat{x}_i^c \cdot \hat{g}^{s_{i,1}} \bmod \hat{p}, \hat{y}_i^c \cdot \hat{g}^{s_{i,2}} \bmod \hat{p})$

$\mathbf{t}' \leftarrow (t'_1, \dots, t'_{N_E})$

**return**  $(\mathbf{t} = \mathbf{t}')$

Algorithm 8.14: Checks the correctness of a credential proof  $\hat{\pi}$  generated by Alg. 8.12.

**Algorithm:** GetPublicCredentials( $\hat{\mathbf{X}}, \hat{\mathbf{Y}}$ )

**Input:** Public credentials  $\hat{\mathbf{X}} = (\hat{x}_{ij}) \in \mathbb{G}_q^{N_E \times s}$

Public credentials  $\hat{\mathbf{Y}} = (\hat{y}_{ij}) \in \mathbb{G}_q^{N_E \times s}$

**for**  $i = 1, \dots, N_E$  **do**

$\hat{x}_i \leftarrow \prod_{j=1}^s \hat{x}_{ij} \bmod \hat{p}$

$\hat{y}_i \leftarrow \prod_{j=1}^s \hat{y}_{ij} \bmod \hat{p}$

$\hat{\mathbf{x}} \leftarrow (\hat{x}_1, \dots, \hat{x}_{N_E})$

$\hat{\mathbf{y}} \leftarrow (\hat{y}_1, \dots, \hat{y}_{N_E})$

**return**  $(\hat{\mathbf{x}}, \hat{\mathbf{y}})$

//  $\hat{\mathbf{x}} \in \mathbb{G}_q^{N_E}$ ,  $\hat{\mathbf{y}} \in \mathbb{G}_q^{N_E}$

Algorithm 8.15: Computes the lists  $\hat{\mathbf{x}}$  and  $\hat{\mathbf{y}}$  of public credentials, which are obtained by multiplying corresponding shares obtained from the election authorities. The public credentials  $\hat{\mathbf{x}}$  are used in Prot. 7.5 to verify if a submitted ballot belongs to an eligible voter, whereas the public credentials  $\hat{\mathbf{y}}$  are used in Prot. 7.6 to verify that the vote confirmation has been invoked by the same eligible voter.

**Algorithm: GetVotingCards(d, w, c, n, k, E, D)**

**Input:** Voter descriptions  $\mathbf{d} = (D_1, \dots, D_{N_E}) \in (A_{\text{ucs}}^*)^{N_E}$   
Counting circles  $\mathbf{w} = (w_1, \dots, w_{N_E}) \in \mathbb{N}^{N_E}$   
Candidate descriptions  $\mathbf{c} = (C_1, \dots, C_n) \in (A_{\text{ucs}}^*)^n$   
Number of candidates  $\mathbf{n} = (n_1, \dots, n_t), n_j \geq 2, n = \sum_{j=1}^t n_j$   
Number of selections  $\mathbf{k} = (k_1, \dots, k_t), 0 < k_j < n_j$   
Eligibility matrix  $\mathbf{E} = (e_{ij}) \in \mathbb{B}^{N_E \times t}$   
Voting card data  $\mathbf{D} = (d_{ij})_{N_E \times s}, d_{ij} = (x_{ij}, y_{ij}, F_{ij}, \mathbf{r}_{ij}), x_{ij} \in \mathbb{Z}_{\hat{q}_x},$   
 $\sum_{j=1}^s x_{ij} < \hat{q}_x, y_{ij} \in \mathbb{Z}_{\hat{q}_y}, \sum_{j=1}^s y_{ij} < \hat{q}_y, F_{ij} \in \mathcal{B}^{L_F}, \mathbf{r}_{ij} = (R_{i,j,1}, \dots, R_{i,j,n}),$   
 $R_{ijk} \in \mathcal{B}^{L_R}$

**for**  $i = 1, \dots, N_E$  **do**

- $\mathbf{k}' \leftarrow (e_{i,1}k_1, \dots, e_{i,t}k_t)$
- $X \leftarrow \text{ToString}(\sum_{j=1}^s x_{ij}, \ell_X, A_X)$  // see Alg. 4.6
- $Y \leftarrow \text{ToString}(\sum_{j=1}^s y_{ij}, \ell_Y, A_Y)$  // see Alg. 4.6
- $FC \leftarrow \text{ToString}(\oplus_{j=1}^s F_{ij}, A_F)$  // see Alg. 4.8
- for**  $k = 1, \dots, n$  **do**
  - $R \leftarrow \text{MarkByteArray}(\oplus_{j=1}^s R_{ijk}, k - 1, n_{\max})$  // see Alg. 4.1
  - $RC_k \leftarrow \text{ToString}(R, A_R)$  // see Alg. 4.8
- $\mathbf{rc} \leftarrow (RC_1, \dots, RC_n)$
- $S_i \leftarrow \text{GetVotingCard}(i, D_i, w_i, \mathbf{c}, \mathbf{n}, \mathbf{k}', X, Y, FC, \mathbf{rc})$  // see Alg. 8.17

$\mathbf{s} \leftarrow (S_1, \dots, S_{N_E})$

**return**  $\mathbf{s}$  //  $\mathbf{s} \in (A_{\text{ucs}}^*)^{N_E}$

Algorithm 8.16: Computes the list  $\mathbf{s} = (S_1, \dots, S_{N_E})$  of voting cards for every voter. A single voting card is represented as a string  $S_i \in A_{\text{ucs}}^*$ , which is generated by Alg. 8.17.

**Algorithm: GetVotingCard(v, D, w, c, n, k, X, Y, FC, rc)**

**Input:** Voter index  $v \in \mathbb{N}$   
Voter description  $D \in A_{\text{ucs}}^*$   
Counting circle  $w \in \mathbb{N}$   
Candidate descriptions  $\mathbf{c} = (C_1, \dots, C_n) \in (A_{\text{ucs}}^*)^n$   
Number of candidates  $\mathbf{n} = (n_1, \dots, n_t), n_j \geq 2, n = \sum_{j=1}^t n_j$   
Number of selections  $\mathbf{k} = (k_1, \dots, k_t), 0 \leq k_j < n_j$  //  $k_j = 0$  means ineligible  
Voting code  $X \in A_X^{\ell_X}$   
Confirmation code  $Y \in A_Y^{\ell_Y}$   
Finalization code  $FC \in A_F^{\ell_F}$   
Verification codes  $\mathbf{rc} = (RC_1, \dots, RC_n) \in (A_R^{\ell_R})^n$

$S \leftarrow \dots$  // compose string to be printed on voting card

**return**  $S$  //  $S \in A_{\text{ucs}}^*$

Algorithm 8.17: Computes a string  $S \in A_{\text{ucs}}^*$ , which represent a voting card that can be printed on paper and sent to voter  $v$ . Specifying the formatting details of presenting the information on the printed voting card is beyond the scope of this document.

**Algorithm:** GenKeyPair()

```
sk  $\leftarrow_R \mathbb{Z}_q$   
pk  $\leftarrow g^{sk} \bmod p$   
return (sk, pk) // (sk, pk)  $\in \mathbb{Z}_q \times \mathbb{G}_q$ 
```

Algorithm 8.18: Generates a random ElGamal encryption key pair  $(sk, pk) \in \mathbb{Z}_q \times \mathbb{G}_q$  or shares of such a key pair. This algorithm is used in Prot. 7.3 by the authorities to generate private shares of a common public encryption key.

**Algorithm:** GenKeyPairProof(sk, pk)

```
Input: Private decryption key sk  $\in \mathbb{Z}_q$   
Public encryption key pk  $\in \mathbb{G}_q$   
 $\omega \in_R \mathbb{Z}_q$   
t  $\leftarrow g^\omega \bmod p$   
c  $\leftarrow$  GetNIZKPChallenge(pk, t,  $\tau$ ) // see Alg. 8.4  
s  $\leftarrow \omega - c \cdot sk \bmod q$   
 $\pi \leftarrow (t, s)$   
return  $\pi$  //  $\pi \in \mathbb{G}_q \times \mathbb{Z}_q$ 
```

Algorithm 8.19: Generates a key pair proof, i.e., a proof of knowing the private decryption key  $sk$  satisfying  $pk = g^{sk}$ . For the proof verification, see Alg. 8.21.

**Algorithm:** CheckKeyPairProofs( $\pi$ , pk)

```
Input: Key pair proofs  $\pi = (\pi_1, \dots, \pi_s) \in (\mathbb{G}_q \times \mathbb{Z}_q)^s$   
Encryption key shares  $\mathbf{pk} = (pk_1, \dots, pk_s) \in \mathbb{G}_q^s$   
for  $j = 1, \dots, s$  do  
| if  $\neg$ CheckKeyPairProof( $\pi_j, pk_j$ ) then // see Alg. 8.21  
| | return false  
return true
```

Algorithm 8.20: Checks if all  $s$  key pair proofs generated by the authorities are correct.

**Algorithm:** CheckKeyPairProof( $\pi$ , pk)

```
Input: Key pair proof  $\pi = (t, s) \in \mathbb{G}_q \times \mathbb{Z}_q$   
Encryption key share pk  $\in \mathbb{G}_q$   
c  $\leftarrow$  GetNIZKPChallenge(pk, t,  $\tau$ ) // see Alg. 8.4  
t'  $\leftarrow pk^c \cdot g^s \bmod p$   
return ( $t = t'$ )
```

Algorithm 8.21: Checks the correctness of a key pair proof  $\pi$  generated by Alg. 8.19.

**Algorithm:** GetEncryptionKey(**pk**)

**Input:** Public keys **pk** =  $(pk_1, \dots, pk_s) \in \mathbb{G}_q^s$

$pk \leftarrow \prod_{j=1}^s pk_j \bmod p$

**return**  $pk$

//  $pk \in \mathbb{G}_q$

Algorithm 8.22: Computes a public ElGamal encryption key  $pk \in \mathbb{G}_q$  from given shares  $pk_j \in \mathbb{G}_q$ .

### 8.3. Election Phase

The election phase is the most complex part of the cryptographic protocol, in which each of the involved parties (voter, voting client, election authorities) calls several algorithms. An overview of all algorithms is given in Table 8.3. To submit a ballot containing the voter's selections  $\mathbf{s}$ , the voting client calls Alg. 8.23 to obtain the voting page that is presented to the voter and Alg. 8.22 to obtain the public encryption key. Using the voter's inputs  $X$  and  $\mathbf{s}$ , the ballot is constructed by calling Alg. 8.24, which internally invokes several sub-algorithms. The authorities call Alg. 8.28 to check the validity of the ballot and Alg. 8.31 to generate the response to the OT query included in the ballot. The voting client unpacks the responses by calling Alg. 8.32 and assembles the resulting point matrix into the verification codes of the selected candidates by calling Alg. 8.34. The voter then compares the displayed verification codes with the ones on the voting card and enters the confirmation code  $Y$ . We

Nr.	Algorithm	Called by	Protocol	
8.23	$\text{GetVotingPage}(v, \mathbf{d}, \mathbf{w}, \mathbf{c}, \mathbf{n}, \mathbf{k}, \mathbf{E})$	Voting client	7.4	
8.22	$\text{GetEncryptionKey}(\mathbf{pk})$	Voting client	7.5	
8.24	$\text{GenBallot}(v, X, \mathbf{s}, pk, \mathbf{n})$	Voting client		
8.25	$\hookrightarrow \text{GetEncodedSelections}(\mathbf{s}, \mathbf{p})$			
8.26	$\hookrightarrow \text{GenQuery}(\mathbf{m}, pk)$			
8.27	$\hookrightarrow \text{GenBallotProof}(x, m, r, \hat{x}, \mathbf{a}, pk)$			
8.28	$\text{CheckBallot}(v, \alpha, pk, \mathbf{k}, \mathbf{E}, \hat{\mathbf{x}}, B)$	Election authority		
8.29	$\hookrightarrow \text{HasBallot}(v, B)$			
8.30	$\hookrightarrow \text{CheckBallotProof}(\pi, \hat{x}, \mathbf{a}, pk)$			
8.31	$\text{GenResponse}(v, \mathbf{a}, pk, \mathbf{n}, \mathbf{k}, \mathbf{E}, \mathbf{P})$	Election authority		
8.32	$\text{GetPointMatrix}(\beta, \mathbf{s}, \mathbf{r})$	Voting client		
8.33	$\hookrightarrow \text{GetPoints}(\beta, \mathbf{s}, \mathbf{r})$			
8.34	$\text{GetReturnCodes}(\mathbf{s}, \mathbf{P}_{\mathbf{s}})$	Voting client		
8.35	$\text{CheckReturnCodes}(\mathbf{rc}, \mathbf{rc}', \mathbf{s})$	Voter		7.6
8.36	$\text{GenConfirmation}(Y, \mathbf{P})$	Voting client		
8.37	$\hookrightarrow \text{GetValue}(\mathbf{p})$			
8.38	$\hookrightarrow \text{GenConfirmationProof}(y^*, \hat{y})$			
8.39	$\text{CheckConfirmation}(v, \gamma, \hat{\mathbf{y}}, B, C)$	Election authority		
8.29	$\hookrightarrow \text{HasBallot}(v, B)$			
8.40	$\hookrightarrow \text{HasConfirmation}(i, C)$			
8.41	$\hookrightarrow \text{CheckConfirmationProof}(\pi, \hat{y})$			
8.42	$\text{GetFinalization}(v, \mathbf{P}, B)$	Election authority		
8.43	$\text{GetFinalizationCode}(\delta)$	Voting client		
8.44	$\text{CheckFinalizationCode}(FC, FC')$	Voter		

Table 8.3.: Overview of algorithms and sub-algorithms of the election phase.

describe the (human) execution of this task by a call to Alg. 8.35. The voting client then generates the confirmation message using Alg. 8.36, which invokes several sub-algorithms. By calling Algs. 8.39 and 8.42, the authorities check the confirmation and return their shares of the finalization code. Using 8.43, the voting client assembles the finalization code and displays it to the voter, which finally executes Alg. 8.44 to compare it with the finalization code printed on the voting card. Section 7.2 describes the election phase in more details.

**Algorithm: GetVotingPage**( $v, \mathbf{d}, \mathbf{w}, \mathbf{c}, \mathbf{n}, \mathbf{k}, \mathbf{E}$ )

**Input:** Voter index  $v \in \{1, \dots, N_E\}$   
Voter descriptions  $\mathbf{d} = (D_1, \dots, D_{N_E}) \in (A_{\text{ucs}}^*)^{N_E}$   
Counting circles  $\mathbf{w} = (w_1, \dots, w_{N_E}) \in \mathbb{N}^{N_E}$   
Candidate descriptions  $\mathbf{c} = (C_1, \dots, C_n) \in (A_{\text{ucs}}^*)^n$   
Number of candidates  $\mathbf{n} = (n_1, \dots, n_t), n_j \geq 2, n = \sum_{j=1}^t n_j$   
Number of selections  $\mathbf{k} = (k_1, \dots, k_t), 0 < k_j < n_j$   
Eligibility matrix  $\mathbf{E} = (e_{ij}) \in \mathbb{B}^{N_E \times t}$

$P \leftarrow \dots$  // compose string to be displayed to the voter  
**return**  $P$  //  $P \in A_{\text{ucs}}^*$

Algorithm 8.23: Computes a string  $P \in A_{\text{ucs}}^*$ , which represents the voting page displayed to voter  $v$ . Specifying the details of presenting the information on the voting page is beyond the scope of this document.

**Algorithm: GenBallot**( $v, X, \mathbf{s}, pk, \mathbf{n}$ )

**Input:** Voter index  $v \in \{1, \dots, N_E\}$   
Voting code  $X \in A_X^{\ell_X}$   
Selection  $\mathbf{s} = (s_1, \dots, s_k), 1 \leq s_1 < \dots < s_k \leq n$   
Encryption key  $pk \in \mathbb{G}_q$   
Number of candidates  $\mathbf{n} = (n_1, \dots, n_t), n_j \geq 2, n = \sum_{j=1}^t n_j$

$x \leftarrow \text{ToInteger}(X), \hat{x} \leftarrow \hat{g}^x \text{ mod } \hat{p}$  // see Alg. 4.7  
 $\mathbf{p} \leftarrow \text{GetPrimes}(n)$  // see Alg. 8.1  
 $\mathbf{m} \leftarrow \text{GetEncodedSelections}(\mathbf{s}, \mathbf{p})$  //  $\mathbf{m} = (m_1, \dots, m_k)$ , see Alg. 8.25  
 $m \leftarrow \prod_{j=1}^k m_j$   
**if**  $m \geq p$  **then**  
    **return**  $\perp$  //  $\mathbf{s}$  and  $\mathbf{n}$  are incompatible with  $p$   
 $(\mathbf{a}, \mathbf{r}) \leftarrow \text{GenQuery}(\mathbf{m}, pk)$  //  $\mathbf{a} = (a_1, \dots, a_k), \mathbf{r} = (r_1, \dots, r_k)$ , see Alg. 8.26  
 $r \leftarrow \sum_{j=1}^k r_j \text{ mod } q$   
 $\pi \leftarrow \text{GenBallotProof}(x, m, r, \hat{x}, \mathbf{a}, pk)$  // see Alg. 8.27  
 $\alpha \leftarrow (\hat{x}, \mathbf{a}, \pi)$   
**return**  $(\alpha, \mathbf{r})$  //  $\alpha \in \mathbb{Z}_{\hat{q}} \times (\mathbb{G}_q^2)^k \times ((\mathbb{G}_{\hat{q}} \times \mathbb{G}_q \times \mathbb{G}_q) \times (\mathbb{Z}_{\hat{q}} \times \mathbb{G}_q \times \mathbb{Z}_q)), \mathbf{r} \in \mathbb{Z}_q^k$

Algorithm 8.24: Generates a ballot based on the selection  $\mathbf{s}$  and the voting code  $X$ . The ballot includes an OT query  $\mathbf{a}$  and a NIZKP  $\pi$ . The algorithm also returns the randomizations  $\mathbf{r}$  of the OT query, which are required in Alg. 8.33 to derive the transferred messages from the OT response.

```

Algorithm: GetEncodedSelections(s, p)
Input: Selections s =  $(s_1, \dots, s_k)$ ,  $s_j \in \{1, \dots, n\}$ 
          Primes p =  $(p_1, \dots, p_n) \in (\mathbb{P} \cap \mathbb{G}_q)^n$ 
for  $j = 1, \dots, k$  do
  |  $m_j \leftarrow p_{s_j}$ 
m  $\leftarrow (m_1, \dots, m_k)$ 
return m // m  $\in (\mathbb{G}_q \cap \mathbb{P})^k$ 

```

Algorithm 8.25: Selects  $k$  prime numbers from **p** corresponding to the given indices **s** =  $(s_1, \dots, s_k)$ . For example, **s** =  $(1, 3, 7)$  means selecting the first, the third, and the seventh prime from **p**.

```

Algorithm: GenQuery(m,  $pk$ )
Input: Selected primes m =  $(m_1, \dots, m_k) \in (\mathbb{P} \cap \mathbb{G}_q)^k$ 
          Encryption key  $pk \in \mathbb{G}_q$ 
for  $j = 1, \dots, k$  do
  |  $r_j \in_R \mathbb{Z}_q$ 
  |  $a_{j,1} \leftarrow m_j \cdot pk^{r_j} \bmod p$ 
  |  $a_{j,2} \leftarrow g^{r_j} \bmod p$ 
  |  $a_j \leftarrow (a_{j,1}, a_{j,2})$ 
a  $\leftarrow (a_1, \dots, a_k)$ 
r  $\leftarrow (r_1, \dots, r_k)$ 
return (a, r) // a  $\in (\mathbb{G}_q \times \mathbb{G}_q)^k$ , r  $\in \mathbb{Z}_q^k$ 

```

Algorithm 8.26: Generates an OT query **a** from the prime numbers  $m_j \in \mathbb{P} \cap \mathbb{G}_q$  representing the voter's selections and a for a given public encryption public key (which serves as a generator of  $\mathbb{Z}_p$ ).

**Algorithm:** GenBallotProof( $x, m, r, \hat{x}, \mathbf{a}, pk$ )

**Input:** Voting credentials  $(x, \hat{x}) \in \mathbb{Z}_{\hat{q}} \times \mathbb{G}_{\hat{q}}$   
Product of selected primes  $m \in \mathbb{G}_q$   
Randomization  $r \in \mathbb{Z}_q$   
Encrypted selections  $\mathbf{a} \in (\mathbb{G}_q^2)^k$   
Encryption key  $pk \in \mathbb{G}_q$

$\omega_1 \in_R \mathbb{Z}_{\hat{q}}, \omega_2 \in_R \mathbb{G}_q, \omega_3 \in_R \mathbb{Z}_q$   
 $t_1 \leftarrow \hat{g}^{\omega_1} \bmod \hat{p}, t_2 \leftarrow \omega_2 \cdot pk^{\omega_3} \bmod p, t_3 \leftarrow g^{\omega_3} \bmod p$   
 $y \leftarrow (\hat{x}, \mathbf{a}, pk), t \leftarrow (t_1, t_2, t_3)$   
 $c \leftarrow \text{GetNIZKPChallenge}(y, t, \tau)$  // see Alg. 8.4  
 $s_1 \leftarrow \omega_1 - c \cdot x \bmod \hat{q}, s_2 \leftarrow \omega_2 \cdot m^{-c} \bmod p, s_3 \leftarrow \omega_3 - c \cdot r \bmod q$   
 $s \leftarrow (s_1, s_2, s_3)$   
 $\pi \leftarrow (t, s)$   
**return**  $\pi$  //  $\pi \in (\mathbb{G}_{\hat{q}} \times \mathbb{G}_q \times \mathbb{G}_q) \times (\mathbb{Z}_{\hat{q}} \times \mathbb{G}_q \times \mathbb{Z}_q)$

Algorithm 8.27: Generates a NIZKP, which proves that the ballot has been formed properly. This proof includes a proof of knowledge of the private voting credential  $x$  that matches with the public voting credential  $\hat{x}$ . Note that this is equivalent to a Schnorr identification proof [52]. For the verification of this proof, see Alg. 8.30.

**Algorithm:** CheckBallot( $v, \alpha, pk, \mathbf{k}, \mathbf{E}, \hat{\mathbf{x}}, B$ )

**Input:** Voter index  $v \in \{1, \dots, N_E\}$   
Ballot  $\alpha = (\hat{x}, \mathbf{a}, \pi), \hat{x} \in \mathbb{Z}_{\hat{q}}, \mathbf{a} \in (\mathbb{G}_q^2)^k, \pi \in (\mathbb{G}_{\hat{q}} \times \mathbb{G}_q \times \mathbb{G}_q) \times (\mathbb{Z}_{\hat{q}} \times \mathbb{G}_q \times \mathbb{Z}_q)$   
Encryption key  $pk \in \mathbb{G}_q$   
Number of selections  $\mathbf{k} = (k_1, \dots, k_t), 0 < k_j < n_j$   
Eligibility matrix  $\mathbf{E} = (e_{ij}) \in \mathbb{B}^{N_E \times t}$   
Public voting credentials  $\hat{\mathbf{x}} = (\hat{x}_1, \dots, \hat{x}_{N_E}) \in \mathbb{G}_{\hat{q}}^{N_E}$   
Ballot list  $B = \langle (v_i, \alpha_i, z_i) \rangle_{i=0}^{N_B-1}, v_i \in \{1, \dots, N_E\}$

$k' \leftarrow \sum_{j=1}^t e_{vj} k_j$

**if**  $\neg \text{HasBallot}(v, B)$  **and**  $\hat{x} = \hat{x}_v$  **and**  $k = k'$  **then** // see Alg. 8.29  
    **if** CheckBallotProof( $\pi, \hat{x}, \mathbf{a}, pk$ ) **then** // see Alg. 8.30  
        **return** *true*  
**return** *false*

Algorithm 8.28: Checks if a ballot  $\alpha$  obtained from voter  $v$  is valid. For this, voter  $v$  must not have submitted a valid ballot before,  $\hat{x}$  must be the public voting credential of voter  $v$ , the length  $k = |\mathbf{a}|$  must be equal to  $k' = \sum_{j=1}^t k_{vj}$ , and  $\pi$  must be valid.

**Algorithm:** HasBallot( $v, B$ )

**Input:** Voter index  $v \in \mathbb{N}$

Ballot list  $B = \langle (v_i, \alpha_i, z_i) \rangle_{i=0}^{N_B-1}$ ,  $v_i \in \mathbb{N}$

**foreach**  $(v_i, \alpha_i, z_i) \in B$  **do** // use binary search or hash table for better performance

**if**  $v = v_i$  **then**

**return** *true*

**return** *false*

Algorithm 8.29: Checks if the ballot list  $B$  contains an entry for voter  $v$ .

**Algorithm:** CheckBallotProof( $\pi, \hat{x}, \mathbf{a}, pk$ )

**Input:** Ballot proof  $\pi = (t, s)$ ,  $t = (t_1, t_2, t_3) \in \mathbb{G}_{\hat{q}} \times \mathbb{G}_q \times \mathbb{G}_q$ ,

$s = (s_1, s_2, s_3) \in \mathbb{Z}_{\hat{q}} \times \mathbb{G}_q \times \mathbb{Z}_q$

Public voting credential  $\hat{x} \in \mathbb{Z}_{\hat{q}}$

Encrypted selections  $\mathbf{a} = (a_1, \dots, a_k)$ ,  $a_j = (a_{j,1}, a_{j,2}) \in \mathbb{G}_q^2$

Encryption key  $pk \in \mathbb{G}_q$

$y \leftarrow (\hat{x}, \mathbf{a}, pk)$

$c \leftarrow \text{GetNIZKPChallenge}(y, t, \tau)$

// see Alg. 8.4

$a_1 \leftarrow \prod_{j=1}^k a_{j,1} \bmod p$ ,  $a_2 \leftarrow \prod_{j=1}^k a_{j,2} \bmod p$

$t'_1 \leftarrow \hat{x}^c \cdot \hat{g}^{s_1} \bmod \hat{p}$

$t'_2 \leftarrow a_1^c \cdot s_2 \cdot pk^{s_3} \bmod p$

$t'_3 \leftarrow a_2^c \cdot g^{s_3} \bmod p$

**return**  $(t_1 = t'_1) \wedge (t_2 = t'_2) \wedge (t_3 = t'_3)$

Algorithm 8.30: Checks the correctness of a NIZKP  $\pi$  generated by Alg.8.27. The public values of this proof are the public voting credential  $\hat{x}$  and the OT query  $\mathbf{a} = (a_1, \dots, a_k)$ .

**Algorithm:** GenResponse( $v, \mathbf{a}, pk, \mathbf{n}, \mathbf{k}, \mathbf{E}, \mathbf{P}$ )

**Input:** Voter index  $v \in \{1, \dots, N_E\}$

Queries  $\mathbf{a} = (a_1, \dots, a_k)$ ,  $a_j \in \mathbb{G}_q$

Encryption key  $pk \in \mathbb{G}_q$

Number of candidates  $\mathbf{n} = (n_1, \dots, n_t)$ ,  $n_j \geq 2$ ,  $n = \sum_{j=1}^t n_j$

Number of selections  $\mathbf{k} = (k_1, \dots, k_t)$ ,  $0 < k_j < n_j$

Eligibility matrix  $\mathbf{E} = (e_{ij}) \in \mathbb{B}^{N_E \times t}$

Points  $\mathbf{P} = (p_{ij})_{N_E \times n}$ ,  $p_{ij} = (x_{ij}, y_{ij}) \in \mathbb{Z}_q^2$

$z_1, z_2 \in_R \mathbb{Z}_q$

**for**  $j = 1, \dots, k$  **do**

$\beta_j \in_R \mathbb{G}_q$   
 $b_j \leftarrow a_{j,1}^{z_1} a_{j,2}^{z_2} \beta_j \pmod p$

$\ell_M \leftarrow \lceil L_M/L \rceil$

$\mathbf{p} \leftarrow \text{GetPrimes}(n)$

//  $\mathbf{p} = (p_1, \dots, p_n)$ , see Alg. 8.1

$n' \leftarrow 0$ ,  $k' \leftarrow 0$

**for**  $l = 1, \dots, t$  **do**

**for**  $i = n' + 1, \dots, n' + n_l$  **do**

// loop for  $i = 1, \dots, n$

**if**  $e_{vl} \neq 0$  **then**

$p'_i \leftarrow p_i^{z_1} \pmod p$

$M_i \leftarrow \text{ToByteArray}(x_{vi}, \frac{L_M}{2}) \parallel \text{ToByteArray}(y_{vi}, \frac{L_M}{2})$

// see Alg. 4.4

**for**  $j = 1, \dots, k$  **do**

**if**  $j \in \{k' + 1, \dots, k' + e_{vl}k_l\}$  **then**

$k_{ij} \leftarrow p'_i \beta_j \pmod p$

$K_{ij} \leftarrow \text{Truncate}(\parallel_{c=1}^{\ell_M} \text{RecHash}_L(k_{ij}, c), L_M)$

// see Alg. 4.9

$C_{ij} \leftarrow M_i \oplus K_{ij}$

**else**

$C_{ij} \leftarrow \emptyset$

$n' \leftarrow n' + n_l$ ,  $k' \leftarrow k' + e_{vl}k_l$

$\mathbf{b} \leftarrow (b_1, \dots, b_k)$ ,  $\mathbf{C} \leftarrow (C_{ij})_{n \times k}$ ,  $d \leftarrow pk^{z_1} g^{z_2} \pmod p$

$\beta \leftarrow (\mathbf{b}, \mathbf{C}, d)$

$z = (z_1, z_2)$

**return**  $(\beta, z)$

//  $\beta \in \mathbb{G}_q^k \times (\mathcal{B}^{L_M} \cup \{\emptyset\})^{n \times k} \times \mathbb{G}_q$ ,  $z \in \mathbb{Z}_q^2$

Algorithm 8.31: Generates the response  $\beta$  for the given OT query  $\mathbf{a}$ . The messages to transfer are byte array representations of the  $n$  points  $(p_{v,1}, \dots, p_{v,n})$ . Along with  $\beta$ , the algorithm also returns the randomizations  $z$  used to generate the response.

**Algorithm:** GetPointMatrix( $\beta, \mathbf{s}, \mathbf{r}$ )

**Input:** OT responses  $\beta = (\beta_1, \dots, \beta_s)$ ,  $\beta_j \in \mathbb{G}_q^k \times (\mathcal{B}^{L_M \cup \{\emptyset\}})^{n \times k} \times \mathbb{G}_q$

Selection  $\mathbf{s} = (s_1, \dots, s_k)$ ,  $1 \leq s_1 < \dots < s_k \leq n$

Randomizations  $\mathbf{r} = (r_1, \dots, r_k) \in \mathbb{Z}_q^k$

**for**  $i = 1, \dots, s$  **do**

$\mathbf{p}_i \leftarrow \text{GetPoints}(\beta_i, \mathbf{s}, \mathbf{r})$  //  $\mathbf{p}_j = (p_{i,1}, \dots, p_{i,k})$ , see Alg. 8.33

$\mathbf{P}_s \leftarrow (p_{ij})_{s \times k}$

**return**  $\mathbf{P}_s$  //  $\mathbf{P}_s \in (\mathbb{Z}_p^2)^{s \times k}$

Algorithm 8.32: Computes the  $s$ -by- $k$  matrix  $\mathbf{P}_s = (p_{ij})_{s \times k}$  of the points obtained from the  $s$  authorities for the selection  $\mathbf{s}$ . The points are derived from the messages included in the OT responses  $\beta = (\beta_1, \dots, \beta_s)$ .

**Algorithm:** GetPoints( $\beta, \mathbf{s}, \mathbf{r}$ )

**Input:** OT response  $\beta = (\mathbf{b}, \mathbf{C}, d)$ ,  $\mathbf{b} = (b_1, \dots, b_k) \in \mathbb{G}_q^k$ ,

$\mathbf{C} = (C_{ij}) \in (\mathcal{B}^{L_M \cup \{\emptyset\}})^{n \times k}$ ,  $d \in \mathbb{G}_q$

Selection  $\mathbf{s} = (s_1, \dots, s_k)$ ,  $1 \leq s_1 < \dots < s_k \leq n$

Randomizations  $\mathbf{r} = (r_1, \dots, r_k) \in \mathbb{Z}_q^k$

$\ell_M \leftarrow \lceil L_M/L \rceil$

**for**  $j = 1, \dots, k$  **do**

$k_j \leftarrow b_j \cdot d^{-r_j} \text{ mod } p$

$K_j \leftarrow \text{Truncate}(\|_{c=1}^{\ell_M} \text{RecHash}_L(k_j, c), L_M)$  // see Alg. 4.9

**if**  $C_{s_j, j} = \emptyset$  **then**

**return**  $\perp$  // invalid matrix entry

$M_j \leftarrow C_{s_j, j} \oplus K_j$

$x_j \leftarrow \text{ToInteger}(\text{Truncate}(M_j, \frac{L_M}{2}))$  // see Alg. 4.5

$y_j \leftarrow \text{ToInteger}(\text{Skip}(M_j, \frac{L_M}{2}))$  // see Alg. 4.5

**if**  $x_j \geq \hat{q}$  **or**  $y_j \geq \hat{q}$  **then**

**return**  $\perp$  // point not in  $\mathbb{Z}_q^2$

$p_j \leftarrow (x_j, y_j)$

$\mathbf{p} \leftarrow (p_1, \dots, p_k)$

**return**  $\mathbf{p}$  //  $\mathbf{p} \in (\mathbb{Z}_q^2)^k$

Algorithm 8.33: Computes the  $k$  transferred points  $\mathbf{p} = (p_1, \dots, p_k)$  from the OT response  $\beta$  using the random values  $\mathbf{r}$  from the OT query and the selection  $\mathbf{s}$ . The algorithm returns  $\perp$ , if some transferred point lies outside  $\mathbb{Z}_q^2$ .

**Algorithm:** GetReturnCodes( $\mathbf{s}, \mathbf{P}_\mathbf{s}$ )

**Input:** Selection  $\mathbf{s} = (s_1, \dots, s_k)$ ,  $1 \leq s_1 < \dots < s_k \leq n$   
 Points  $\mathbf{P}_\mathbf{s} = (p_{ij}) \in (\mathbb{Z}_q^2)^{s \times k}$

**for**  $j = 1, \dots, k$  **do**

**for**  $i = 1, \dots, s$  **do**

$R_{ij} \leftarrow \text{Truncate}(\text{RecHash}_L(p_{ij}), L_R)$  // see Alg. 4.9

$R_j \leftarrow \text{MarkByteArray}(\bigoplus_{i=1}^s R_{ij}, s_j - 1, n_{\max})$  // see Alg. 4.1

$RC_{s_j} \leftarrow \text{ToString}(R, A_R)$  // see Alg. 4.8

$\mathbf{rc}_\mathbf{s} \leftarrow (RC_{s_1}, \dots, RC_{s_k})$

**return**  $\mathbf{rc}_\mathbf{s}$  //  $\mathbf{rc} \in (A_R^{\ell_R})^k$

Algorithm 8.34: Computes the  $k$  verification codes  $\mathbf{rc}_\mathbf{s} = (RC_{s_1}, \dots, RC_{s_k})$  for the selected candidates by combining the hash values of the transferred points  $p_{ij} \in \mathbf{P}_\mathbf{s}$  from different authorities.

**Algorithm:** CheckReturnCodes( $\mathbf{rc}, \mathbf{rc}', \mathbf{s}$ )

**Input:** Printed verification codes  $\mathbf{rc} = (RC_1, \dots, RC_n) \in (A_R^{\ell_R})^n$

    Displayed verification codes  $\mathbf{rc}' = (RC'_1, \dots, RC'_k) \in (A_R^{\ell_R})^n$

    Selections  $\mathbf{s} = (s_1, \dots, s_k)$ ,  $1 \leq s_1 < \dots < s_k \leq n$

**return**  $\bigwedge_{j=1}^k (RC_{s_j} = RC'_j)$

Algorithm 8.35: Checks if every displayed verification code  $RC'_i$  matches with the verification code  $RC_{s_i}$  of the selected candidate  $s_i$  as printed on the voting card. Note that this algorithm is executed by humans.

**Algorithm:** GenConfirmation( $Y, \mathbf{P}$ )

**Input:** Confirmation code  $Y \in A_Y^{\ell_Y}$

    Points  $\mathbf{P} = (p_{ij}) \in (\mathbb{Z}_q^2)^{s \times k}$

$y \leftarrow \text{ToInteger}(Y) \bmod \hat{q}$

**for**  $i = 1, \dots, s$  **do**

$\mathbf{p}_i \leftarrow \text{Row}(\mathbf{P}, i)$

$y'_i \leftarrow \text{GetValue}(\mathbf{p}_i)$  // see Alg. 8.37

$y' \leftarrow \sum_{i=1}^s y'_i \bmod \hat{q}$  // see Alg. 4.7

$y^* \leftarrow y + y' \bmod \hat{q}$

$\hat{y} \leftarrow \hat{g}^{y^*} \bmod \hat{p}$

$\pi \leftarrow \text{GenConfirmationProof}(y^*, \hat{y})$  // see Alg. 8.38

$\gamma \leftarrow (\hat{y}, \pi)$

**return**  $\gamma$  //  $\gamma \in \mathbb{G}_{\hat{q}} \times (\mathbb{G}_{\hat{q}} \times \mathbb{Z}_{\hat{q}})$

Algorithm 8.36: Generates the confirmation  $\gamma$ , which consists of the public vote approval credential  $\hat{y}$  and a NIZKP of knowledge  $\pi$  of the private vote approval credential  $y^*$ .

**Algorithm:** GetValue( $\mathbf{p}$ )

**Input:** Points  $\mathbf{p} = (p_1, \dots, p_k)$ ,  $p_j = (x_j, y_j) \in \mathbb{Z}_{\hat{q}}^2$

$y \leftarrow 0$

**for**  $i = 1, \dots, k$  **do**

$n \leftarrow 1, d \leftarrow 1$

**for**  $j = 1, \dots, k$  **do**

**if**  $i \neq j$  **then**

$n \leftarrow n \cdot x_j \bmod \hat{q}$

$d \leftarrow d \cdot (x_j - x_i) \bmod \hat{q}$

$y \leftarrow y + y_i \cdot \frac{n}{d} \bmod \hat{q}$

**return**  $y$

//  $y \in \mathbb{Z}_{\hat{q}}$

Algorithm 8.37: Computes a polynomial  $A(X)$  of degree  $k - 1$  from given points  $\mathbf{p} = (p_1, \dots, p_k)$  using Lagrange's interpolation method and returns the value  $y = A(0)$ .

**Algorithm:** GenConfirmationProof( $y^*, \hat{y}$ )

**Input:** Private vote approval credential  $y^* \in \mathbb{Z}_{\hat{q}}$

Public vote approval credential  $\hat{y} \in \mathbb{G}_{\hat{q}}$

$\omega \in_R \mathbb{Z}_{\hat{q}}$

$t \leftarrow \hat{y}^\omega \bmod \hat{p}$

$c \leftarrow \text{GetNIZKPChallenge}(\hat{y}, t, \tau)$

// see Alg. 8.4

$s \leftarrow \omega - c \cdot y^* \bmod \hat{q}$

$\pi \leftarrow (t, s)$

**return**  $\pi$

//  $\pi \in \mathbb{G}_{\hat{q}} \times \mathbb{Z}_{\hat{q}}$

Algorithm 8.38: Generates a NIZKP of knowledge of the private vote approval credential  $y^*$  that matches with a given public vote approval credential  $\hat{y}$ . Note that this proof is equivalent to a Schnorr identification proof [52]. For the verification of  $\pi$ , see Alg. 8.41.

```

Algorithm: CheckConfirmation( $v, \gamma, \hat{y}, B, C$ )
Input: Voter index  $v \in \{1, \dots, N_E\}$ 
          Confirmation  $\gamma = (\hat{y}, \pi)$ ,  $\hat{y} \in \mathbb{G}_{\hat{q}}$ ,  $\pi \in \mathbb{G}_{\hat{q}} \times \mathbb{Z}_{\hat{q}}$ 
          Public vote approval credentials  $\hat{\mathbf{y}} = (\hat{y}_1, \dots, \hat{y}_{N_E}) \in \mathbb{G}_{\hat{q}}^{N_E}$ 
          Ballot list  $B = \langle (v_i, \alpha_i, z_i) \rangle_{i=0}^{N_B-1}$ ,  $v_i \in \{1, \dots, N_E\}$ 
          Confirmation list  $C = \langle (v_i, \gamma_i) \rangle_{i=0}^{N_C-1}$ ,  $v_i \in \{1, \dots, N_E\}$ 
if HasBallot( $v, B$ ) and  $\neg$ HasConfirmation( $v, C$ ) and  $\hat{y} = \hat{y}_v$  then // see Alg. 8.29,
8.40
  if CheckConfirmationProof( $\pi, \hat{y}$ ) then // see Alg. 8.41
    return true
  return false

```

Algorithm 8.39: Checks if a confirmation  $\gamma$  obtained from voter  $i$  is valid. For this, voter  $v$  must have submitted a valid ballot before, but not a valid confirmation. The check then succeeds if  $\pi$  is valid and if  $\hat{y}$  is the public vote approval credential of voter  $v$ .

```

Algorithm: HasConfirmation( $v, C$ )
Input: Voter index  $v \in \mathbb{N}$ 
          Confirmation list  $C = \langle (v_j, \gamma_j) \rangle_{j=0}^{N_C-1}$ ,  $v_j \in \mathbb{N}$ 
foreach  $(v_j, \gamma_j) \in C$  do // use binary search or hash table for better performance
  if  $v = v_j$  then
    return true
return false

```

Algorithm 8.40: Checks if the confirmation list  $C$  contains an entry for voter  $v$ .

```

Algorithm: CheckConfirmationProof( $\pi, \hat{y}$ )
Input: Confirmation proof  $\pi = (t, s) \in \mathbb{G}_{\hat{q}} \times \mathbb{Z}_{\hat{q}}$ 
          Public vote approval credential  $\hat{y} \in \mathbb{G}_{\hat{q}}$ 
 $c \leftarrow$  GetNIZKPChallenge( $\hat{y}, t, \tau$ ) // see Alg. 8.4
 $t' \leftarrow \hat{y}^c \cdot \hat{g}^s \bmod \hat{p}$ 
return ( $t = t'$ )

```

Algorithm 8.41: Checks the correctness of a NIZKP  $\pi$  generated by Alg. 8.38. The public value of this proof is the public vote approval credential  $\hat{y}$ .

```

Algorithm: GetFinalization( $v, \mathbf{P}, B$ )
Input: Voter index  $v \in \{1, \dots, N_E\}$ 
          Points  $\mathbf{P} = (p_{ij}) \in (\mathbb{Z}_q^2)^{N_E \times n}$ 
          Ballot list  $B = \langle (v_i, \alpha_i, z_i) \rangle_{i=0}^{N_E-1}, v_i \in \{1, \dots, N_E\}$ 
 $\mathbf{p} \leftarrow \text{GetRow}(\mathbf{P}, v)$ 
 $F \leftarrow \text{Truncate}(\text{RecHash}_L(\mathbf{p}), L_F)$  // see Alg. 4.9
foreach  $(v_i, \alpha_i, z_i) \in B$  do // use binary search or hash table for better performance
    if  $v = v_i$  then
         $\delta \leftarrow (F, z_i)$ 
        return  $\delta$  //  $\delta \in \mathcal{B}^{L_F} \times \mathbb{Z}_q^2$ 
return  $\perp$  // no entry for  $v$  in  $B$ 

```

Algorithm 8.42: Computes the finalization code  $F$  for voter  $v$  from the given points  $(p_{v,1}, \dots, p_{v,n})$  and returns  $F$  together with the randomizations used in the creation of the OT response.

```

Algorithm: GetFinalizationCode( $\delta$ )
Input: Finalizations  $\delta = (\delta_1, \dots, \delta_s), \delta_j = (F_j, z_j) \in \mathcal{B}^{L_F} \times \mathbb{Z}_q^2$ 
 $FC \leftarrow \text{ToString}(\oplus_{j=1}^s F_j, A_F)$  // see Alg. 4.8
return  $FC$  //  $FC \in A_F^{L_F}$ 

```

Algorithm 8.43: Computes a finalization code  $FC$  by combining the values  $F_j$  received from the authorities.

```

Algorithm: CheckFinalizationCode( $FC, FC'$ )
Input: Printed finalization code  $FC \in A_F^{L_F}$ 
          Displayed finalization code  $FC' \in A_F^{L_F}$ 
return  $(FC = FC')$ 

```

Algorithm 8.44: Checks if the displayed finalization code  $FC'$  matches with the finalization code  $FC$  from the voting card. Note that this algorithm is executed by humans.

## 8.4. Post-Election Phase

The main actors in the process at the end of an election are the election authorities. Corresponding algorithms are shown in Table 8.4. To initiate the mixing process, the first election authority calls Alg. 8.45 to cleanse the list of submitted ballots and to extract a sorted list of encrypted votes to shuffle. By calling Algs. 8.48 and 8.51, this list is shuffled according to a random permutation and a NIZKP of shuffle is generated. This step is repeated by every election authority. The final result obtained from the last shuffle is the list of encrypted votes that will be decrypted. Before computing corresponding partial decryptions, each election authority calls Alg. 8.54 to check the correctness of the whole shuffle process. The partial decryptions are then computed using Alg. 8.56 and corresponding decryption proofs are generated using Alg. 8.57. The information exchange during this whole process goes over the bulletin board. After terminating all tasks, the process is handed over from the election authorities to the election administrator, who calls Alg. 8.58 to check all decryption proofs and Alg. 8.61 to obtain the final election result. We refer to Section 7.3 for a more detailed description of this process.

Nr.	Algorithm	Called by	Protocol
8.48	$\text{GenShuffle}(e, pk)$	Election authority	7.7
8.49	$\hookrightarrow \text{GenPermutation}(N)$		
8.50	$\hookrightarrow \text{GenReEncryption}(e, pk)$		
8.51	$\text{GenShuffleProof}(e, \tilde{e}, \tilde{r}, \psi, pk)$		
8.52	$\hookrightarrow \text{GenPermutationCommitment}(\psi, \mathbf{h})$		
8.53	$\hookrightarrow \text{GenCommitmentChain}(\tilde{\mathbf{u}})$		
8.45	$\text{GetEncryptions}(B, C, \mathbf{n}, \mathbf{k}, \mathbf{E}, \mathbf{u}, \mathbf{w})$	Election authority	7.7, 7.8
8.46	$\hookrightarrow \text{GetDefaultEligibilityMatrix}(w, \mathbf{w}, \mathbf{E})$		
8.47	$\hookrightarrow \text{GetDefaultCandidates}(j, \mathbf{n}, \mathbf{k}, \mathbf{u})$		
8.40	$\hookrightarrow \text{HasConfirmation}(v, C)$		
8.54	$\text{CheckShuffleProofs}(\tilde{\pi}, \tilde{e}_0, \tilde{\mathbf{E}}, pk, j)$	Election authority	7.8
8.55	$\hookrightarrow \text{CheckShuffleProof}(\tilde{\pi}, e, \tilde{e}, pk)$		
8.56	$\text{GetPartialDecryptions}(e, sk)$		
8.57	$\text{GenDecryptionProof}(sk, pk, e, c)$		
8.58	$\text{CheckDecryptionProofs}(\pi, \mathbf{pk}, e, \mathbf{C})$	Election administrator	7.9
8.59	$\hookrightarrow \text{CheckDecryptionProof}(\pi, pk, e, c)$		
8.60	$\text{GetDecryptions}(e, \mathbf{C})$		
8.61	$\text{GetVotes}(\mathbf{m}, \mathbf{n}, \mathbf{w})$		

Table 8.4.: Overview of algorithms and sub-algorithms of the post-election phase.

**Algorithm:** GetEncryptions( $B, C, \mathbf{n}, \mathbf{k}, \mathbf{E}, \mathbf{u}, \mathbf{w}$ )

**Input:** Ballot list  $B = \langle (v_i, \alpha_i, z_i) \rangle_{i=0}^{N_E-1}$ ,  $v_i \in \{1, \dots, N_E\}$

Confirmation list  $C = \langle (v_i, \gamma_i) \rangle_{i=0}^{N_C-1}$ ,  $v_i \in \{1, \dots, N_E\}$

Number of candidates  $\mathbf{n} = (n_1, \dots, n_t)$ ,  $n_j \geq 2$ ,  $n = \sum_{j=1}^t n_j$

Number of selections  $\mathbf{k} = (k_1, \dots, k_t)$ ,  $0 < k_j < n_j$

Eligibility matrix  $\mathbf{E} = (e_{ij}) \in \mathbb{B}^{N_E \times t}$

Default candidates  $\mathbf{u} = \{u_1, \dots, u_n\} \in \mathbb{B}^n$

Counting circles  $\mathbf{w} = (w_1, \dots, w_{N_E}) \in \mathbb{N}^{N_E}$

$w \leftarrow \max_{i=1}^{N_E} w_i$

$\mathbf{p} \leftarrow \text{GetPrimes}(n + w)$

//  $\mathbf{p} = (p_1, \dots, p_{n+w})$ , see Alg. 8.1

$\mathbf{E}^* \leftarrow \text{GetDefaultEligibilityMatrix}(w, \mathbf{w}, \mathbf{E})$

//  $\mathbf{E}^* = (e_{cj}^*)_{w \times t}$ , see Alg. 8.46

**for**  $j = 1, \dots, t$  **do**

$I_j \leftarrow \text{GetDefaultCandidates}(j, \mathbf{n}, \mathbf{k}, \mathbf{u})$

// see Alg. 8.47

$\mathbf{U} \leftarrow (0)_{w \times n}$

//  $\mathbf{U} = (u_{ij})_{w \times n}$ ,  $u_{ij} = 0$

$i \leftarrow 1$

// loop over  $i = 1, \dots, N_C$

**foreach**  $(v, \alpha, z) \in B$  **do**

//  $\alpha = (\hat{x}, ((a_1, b_1), \dots, (a_k, b_k)), \pi)$ ,  $(a_j, b_j) \in \mathbb{G}_q^2$

**if**  $\text{HasConfirmation}(v, C)$  **then**

// see Alg. 8.40

$c \leftarrow w_v$

$a \leftarrow p_{n+c} \cdot \prod_{j=1}^k a_j \pmod p$

// add counting circle

**for**  $j = 1, \dots, t$  **do**

**if**  $e_{vj} < e_{cj}^*$  **then**

// check for restricted eligibility

**foreach**  $d \in I_j$  **do**

$a \leftarrow a \cdot p_d \pmod p$

// add default candidate

$u_{cd} \leftarrow u_{cd} + 1$

// count added default candidate

$b \leftarrow \prod_{j=1}^k b_j \pmod p$

$e_i \leftarrow (a, b)$

$i \leftarrow i + 1$

$\mathbf{e} \leftarrow \text{Sort}_{\leq}(e_1, \dots, e_{N_C})$

**return**  $(\mathbf{e}, \mathbf{U})$

//  $\mathbf{e} \in (\mathbb{G}_q^2)^{N_C}$ ,  $\mathbf{U} \in \{0, \dots, N_C\}^{w \times n}$

Algorithm 8.45: Computes a sorted list of ElGamal encryptions from the list of submitted ballots, for which a valid confirmation is available. The counting circles are added to the encryptions. Default candidates are added for voters with restricted eligibility. The added default candidates are counted and stored in the matrix  $\mathbf{U}$ . Sorting the resulting list  $\mathbf{e}$  of encrypted votes is necessary to guarantee a unique order. For this, we define a total order over  $\mathbb{G}_q^2$  by  $e_i \leq e_j \Leftrightarrow (a_i < a_j) \vee (a_i = a_j \wedge b_i \leq b_j)$ , for  $e_i = (a_i, b_i)$  and  $e_j = (a_j, b_j)$ .

**Algorithm:** GetDefaultEligibilityMatrix( $w, \mathbf{w}, \mathbf{E}$ )

**Input:** Number of counting circles  $w \geq 1$

Counting circles  $\mathbf{w} = (w_1, \dots, w_{N_E}) \in \{1, \dots, w\}^{N_E}$

Eligibility matrix  $\mathbf{E} = (e_{ij}) \in \mathbb{B}^{N_E \times t}$

**for**  $j = 1, \dots, t$  **do**

**for**  $c = 1, \dots, w$  **do**

$e_{cj}^* \leftarrow 0$

**for**  $i = 1, \dots, N_E$  **do**

$c \leftarrow w_i$

$e_{cj}^* \leftarrow 1 - (1 - e_{cj}^*)(1 - e_{ij})$

// logical or

$\mathbf{E}^* \leftarrow (e_{cj}^*)_{w \times t}$

**return**  $\mathbf{E}^*$

//  $\mathbf{E}^* \in \mathbb{B}^{w \times t}$

Algorithm 8.46: Computes the default eligibility of all counting circles.

**Algorithm:** GetDefaultCandidates( $j, \mathbf{n}, \mathbf{k}, \mathbf{u}$ )

**Input:** Election index  $j \in \{1, \dots, t\}$

Number of candidates  $\mathbf{n} = (n_1, \dots, n_t)$ ,  $n_j \geq 2$ ,  $n = \sum_{j=1}^t n_j$

Number of selections  $\mathbf{k} = (k_1, \dots, k_t)$ ,  $0 < k_j < n_j$

Default candidates  $\mathbf{u} = \{u_1, \dots, u_n\} \in \mathbb{B}^n$

$k \leftarrow 0$ ,  $I \leftarrow \emptyset$

$i_{\min} \leftarrow \sum_{l=1}^{j-1} n_l + 1$ ,  $i_{\max} \leftarrow \sum_{l=1}^j n_l$

**for**  $i = i_{\min}, \dots, i_{\max}$  **do**

**if**  $u_i = 1$  **then**

$I \leftarrow I \cup \{i\}$

$k \leftarrow k + 1$

**if**  $k = k_j$  **then**

**return**  $I$

//  $I \in \{1, \dots, n\}^{k_j}$

**return**  $\perp$

// not enough default candidates

Algorithm 8.47: Computes set of indices of the first  $k_j$  default candidates of election  $j$ . The algorithm returns an error symbol  $\perp$ , if  $\mathbf{u}$  contains less than  $k_j$  default candidates for the given election. Therefore, testing corresponding constraints from Table 6.2 can be omitted.

**Algorithm:** GenShuffle( $\mathbf{e}, pk$ )

**Input:** Encryptions  $\mathbf{e} = (e_1, \dots, e_N)$ ,  $e_i \in \mathbb{G}_q^2$

Encryption key  $pk \in \mathbb{G}_q$

$\psi \leftarrow \text{GenPermutation}(N)$

//  $\psi = (j_1, \dots, j_N) \in \Psi_N$ , see Alg. 8.49

**for**  $i = 1, \dots, N$  **do**

$(\tilde{e}_i, \tilde{r}_i) \leftarrow \text{GenReEncryption}(e_i, pk)$

// see Alg. 8.50

$\tilde{\mathbf{e}} \leftarrow (\tilde{e}_{j_1}, \dots, \tilde{e}_{j_N})$

$\tilde{\mathbf{r}} \leftarrow (\tilde{r}_1, \dots, \tilde{r}_N)$

**return**  $(\tilde{\mathbf{e}}, \tilde{\mathbf{r}}, \psi)$

//  $\tilde{\mathbf{e}} \in (\mathbb{G}_q^2)^N$ ,  $\tilde{\mathbf{r}} \in \mathbb{Z}_q^N$ ,  $\psi \in \Psi_N$

Algorithm 8.48: Generates a random permutation  $\psi \in \Psi_N$  and uses it to shuffle a given list  $\mathbf{e} = (e_1, \dots, e_N)$  of encryptions  $e_i = (a_i, b_i) \in \mathbb{G}_q^2$ . With  $\Psi_N = \{(j_1, \dots, j_N) : j_i \in \{1, \dots, N\}, j_{i_1} \neq j_{i_2}, \forall i_1 \neq i_2\}$  we denote the set of all  $N!$  possible permutations of the indices  $\{1, \dots, N\}$ .

**Algorithm:** GenPermutation( $N$ )

**Input:** Permutation size  $N \in \mathbb{N}$

$I \leftarrow \langle 1, \dots, N \rangle$

**for**  $i = 0, \dots, N - 1$  **do**

$k \in_R \{i, \dots, N - 1\}$

$j_{i+1} \leftarrow I[k]$

$I[k] \leftarrow I[i]$

$\psi \leftarrow (j_1, \dots, j_N)$

**return**  $\psi$

//  $\psi \in \Psi_N$

Algorithm 8.49: Generates a random permutation  $\psi \in \Psi_N$  following Knuth's shuffle algorithm [38, pp. 139–140].

**Algorithm:** GenReEncryption( $e, pk$ )

**Input:** Encryption  $e = (a, b) \in \mathbb{G}_q^2$

Encryption key  $pk \in \mathbb{G}_q$

$\tilde{r} \in_R \mathbb{Z}_q$

$\tilde{a} \leftarrow a \cdot pk^{\tilde{r}} \bmod p$

$\tilde{b} \leftarrow b \cdot g^{\tilde{r}} \bmod p$

$\tilde{e} \leftarrow (\tilde{a}, \tilde{b})$

**return**  $(\tilde{e}, \tilde{r})$

//  $\tilde{e} \in \mathbb{G}_q^2$ ,  $\tilde{r} \in \mathbb{Z}_q$

Algorithm 8.50: Generates a re-encryption  $e' = (a \cdot pk^{r'}, b \cdot g^{r'})$  of the given encryption  $e = (a, b) \in \mathbb{G}_q^2$ . The re-encryption  $\tilde{e}$  is returned together with the randomization  $\tilde{r} \in \mathbb{Z}_q$ .

**Algorithm:** GenShuffleProof( $\mathbf{e}, \tilde{\mathbf{e}}, \tilde{\mathbf{r}}, \psi, pk$ )

**Input:** Encryptions  $\mathbf{e} \in (\mathbb{G}_q^2)^N$   
 Shuffled encryptions  $\tilde{\mathbf{e}} = (\tilde{e}_1, \dots, \tilde{e}_N)$ ,  $\tilde{e}_i = (\tilde{a}_i, \tilde{b}_i) \in \mathbb{G}_q^2$   
 Re-encryption randomizations  $\tilde{\mathbf{r}} = (\tilde{r}_1, \dots, \tilde{r}_N) \in \mathbb{Z}_q^N$   
 Permutation  $\psi = (j_1, \dots, j_N) \in \Psi_N$   
 Encryption key  $pk \in \mathbb{G}_q$

$\mathbf{h} \leftarrow \text{GetGenerators}(N)$  // see Alg. 8.3  
 $(\mathbf{c}, \mathbf{r}) \leftarrow \text{GenPermutationCommitment}(\psi, \mathbf{h})$  //  $\mathbf{c} = (c_1, \dots, c_N)$ , see Alg. 8.52  
 $\mathbf{u} \leftarrow \text{GetNIZKPChallenges}(N, (\mathbf{e}, \tilde{\mathbf{e}}, \mathbf{c}), \tau)$  //  $\mathbf{u} = (u_1, \dots, u_N)$ , see Alg. 8.5  
**for**  $i = 1, \dots, N$  **do**  
   $\tilde{u}_i \leftarrow u_{j_i}$   
 $\tilde{\mathbf{u}} \leftarrow (\tilde{u}_1, \dots, \tilde{u}_N)$   
 $(\hat{\mathbf{c}}, \hat{\mathbf{r}}) \leftarrow \text{GenCommitmentChain}(\tilde{\mathbf{u}})$  //  $\hat{\mathbf{c}} = (\hat{c}_1, \dots, \hat{c}_N)$ , see Alg. 8.53  
 $\omega_1 \in_R \mathbb{Z}_q, \omega_2 \in_R \mathbb{Z}_q, \omega_3 \in_R \mathbb{Z}_q, \omega_4 \in_R \mathbb{Z}_q$   
**for**  $i = 1, \dots, N$  **do**  
   $\hat{\omega}_i \in_R \mathbb{Z}_q, \tilde{\omega}_i \in_R \mathbb{Z}_q$   
 $t_1 \leftarrow g^{\omega_1} \bmod p$   
 $t_2 \leftarrow g^{\omega_2} \bmod p$   
 $t_3 \leftarrow g^{\omega_3} \prod_{i=1}^N h_i^{\tilde{\omega}_i} \bmod p$   
 $(t_{4,1}, t_{4,2}) \leftarrow (pk^{-\omega_4} \prod_{i=1}^N \tilde{a}_i^{\tilde{\omega}_i} \bmod p, g^{-\omega_4} \prod_{i=1}^N \tilde{b}_i^{\tilde{\omega}_i} \bmod p)$   
 $\hat{c}_0 \leftarrow h$   
**for**  $i = 1, \dots, N$  **do**  
   $\hat{t}_i \leftarrow g^{\hat{\omega}_i} \hat{c}_{i-1}^{\tilde{\omega}_i} \bmod p$   
 $t \leftarrow (t_1, t_2, t_3, (t_{4,1}, t_{4,2}), (\hat{t}_1, \dots, \hat{t}_N))$   
 $y \leftarrow (\mathbf{e}, \tilde{\mathbf{e}}, \mathbf{c}, \hat{\mathbf{c}}, pk)$   
 $c \leftarrow \text{GetNIZKPChallenge}(y, t, \tau)$  // see Alg. 8.4  
 $\bar{r} \leftarrow \sum_{i=1}^N r_i \bmod q, s_1 \leftarrow \omega_1 - c \cdot \bar{r} \bmod q$   
 $v_N \leftarrow 1$   
**for**  $i = N - 1, \dots, 1$  **do**  
   $v_i \leftarrow \tilde{u}_{i+1} v_{i+1} \bmod q$   
 $\hat{r} \leftarrow \sum_{i=1}^N \hat{r}_i v_i \bmod q, s_2 \leftarrow \omega_2 - c \cdot \hat{r} \bmod q$   
 $r \leftarrow \sum_{i=1}^N r_i u_i \bmod q, s_3 \leftarrow \omega_3 - c \cdot r \bmod q$   
 $\tilde{r} \leftarrow \sum_{i=1}^N \tilde{r}_i u_i \bmod q, s_4 \leftarrow \omega_4 - c \cdot \tilde{r} \bmod q$   
**for**  $i = 1, \dots, N$  **do**  
   $\hat{s}_i \leftarrow \hat{\omega}_i - c \cdot \hat{r}_i \bmod q, \tilde{s}_i \leftarrow \tilde{\omega}_i - c \cdot \tilde{u}_i \bmod q$   
 $s \leftarrow (s_1, s_2, s_3, s_4, (\hat{s}_1, \dots, \hat{s}_N), (\tilde{s}_1, \dots, \tilde{s}_N))$   
 $\tilde{\pi} \leftarrow (t, s, \mathbf{c}, \hat{\mathbf{c}})$   
**return**  $\tilde{\pi}$  //  $\tilde{\pi} \in (\mathbb{G}_q \times \mathbb{G}_q \times \mathbb{G}_q \times \mathbb{G}_q^2 \times \mathbb{G}_q^N) \times (\mathbb{Z}_q \times \mathbb{Z}_q \times \mathbb{Z}_q \times \mathbb{Z}_q \times \mathbb{Z}_q^N \times \mathbb{Z}_q^N) \times \mathbb{G}_q^N \times \mathbb{G}_q^N$

Algorithm 8.51: Generates a shuffle proof  $\tilde{\pi}$  relative to encryptions  $\mathbf{e}$  and  $\tilde{\mathbf{e}}$ , which is equivalent to proving knowledge of a permutation  $\psi$  and randomizations  $\tilde{\mathbf{r}}$  such that  $\tilde{\mathbf{e}} = \text{Shuffle}_{pk}(\mathbf{e}, \tilde{\mathbf{r}}, \psi)$ . The algorithm implements Wikström's proof of a shuffle [54, 56], except for the fact that the offline and online phases are merged. For the proof verification, see Alg. 8.55. For further background information we refer to Section 5.5.

**Algorithm:** GenPermutationCommitment( $\psi, \mathbf{h}$ )

**Input:** Permutation  $\psi = (j_1, \dots, j_N) \in \Psi_N$   
 Independent generators  $\mathbf{h} = (h_1, \dots, h_N) \in (\mathbb{G}_q \setminus \{1\})^N$

**for**  $i = 1, \dots, N$  **do**

$r_{j_i} \in_R \mathbb{Z}_q$   
      $c_{j_i} \leftarrow g^{r_{j_i}} \cdot h_i \text{ mod } p$

$\mathbf{c} \leftarrow (c_1, \dots, c_N)$

$\mathbf{r} \leftarrow (r_1, \dots, r_N)$

**return**  $(\mathbf{c}, \mathbf{r})$

//  $\mathbf{c} \in \mathbb{G}_q^N, \mathbf{r} \in \mathbb{Z}_q^N$

Algorithm 8.52: Generates a commitment  $\mathbf{c} = \text{com}(\psi, \mathbf{r})$  to a permutation  $\psi$  by committing to the columns of the corresponding permutation matrix. This algorithm is used in Alg. 8.51.

**Algorithm:** GenCommitmentChain( $\tilde{\mathbf{u}}$ )

**Input:** Permuted public challenges  $\tilde{\mathbf{u}} = (\tilde{u}_1, \dots, \tilde{u}_N) \in \mathbb{Z}_q^N$

$\hat{c}_0 \leftarrow h$

**for**  $i = 1, \dots, N$  **do**

$\hat{r}_i \in_R \mathbb{Z}_q$   
      $\hat{c}_i \leftarrow g^{\hat{r}_i} \cdot \hat{c}_{i-1}^{\tilde{u}_i} \text{ mod } p$

$\hat{\mathbf{c}} \leftarrow (\hat{c}_1, \dots, \hat{c}_N)$

$\hat{\mathbf{r}} \leftarrow (\hat{r}_1, \dots, \hat{r}_N)$

**return**  $(\hat{\mathbf{c}}, \hat{\mathbf{r}})$

//  $\hat{\mathbf{c}} \in \mathbb{G}_q^N, \hat{\mathbf{r}} \in \mathbb{Z}_q^N$

Algorithm 8.53: Generates a commitment chain  $\hat{c}_0 \rightarrow \hat{c}_1 \rightarrow \dots \rightarrow \hat{c}_N$  relative to a list of public challenges  $\tilde{\mathbf{u}}$ . The chain starts with  $\hat{c}_0 = h$ , where  $h \in \mathbb{G}_q$  denotes the second public generator of the group. This algorithm is used in Alg. 8.51.

**Algorithm:** CheckShuffleProofs( $\tilde{\boldsymbol{\pi}}, \tilde{\mathbf{e}}_0, \tilde{\mathbf{E}}, pk, i$ )

**Input:** Shuffle proofs  $\tilde{\boldsymbol{\pi}} = (\tilde{\pi}_1, \dots, \tilde{\pi}_s)$

    Encryptions  $\tilde{\mathbf{e}}_0 \in (\mathbb{G}_q^2)^N$

    Shuffled encryptions  $\tilde{\mathbf{E}} \in (\mathbb{G}_q^2)^{N \times s}$

    Encryption key  $pk \in \mathbb{G}_q$

    Authority index  $i \in \{1, \dots, s\}$

**for**  $j = 1, \dots, s$  **do**

**if**  $i \neq j$  **then**

        // check proofs from others only

$\tilde{\mathbf{e}}_j \leftarrow \text{GetCol}(\tilde{\mathbf{E}}, j)$

**if**  $\neg \text{CheckShuffleProof}(\tilde{\pi}_j, \tilde{\mathbf{e}}_{j-1}, \tilde{\mathbf{e}}_j, pk)$  **then**

            // see Alg. 8.55

**return false**

**return true**

Algorithm 8.54: Checks if a chain of shuffle proofs generated by  $s$  authorities is correct.

**Algorithm:** CheckShuffleProof( $\tilde{\pi}, \mathbf{e}, \tilde{\mathbf{e}}, pk$ )

**Input:** Shuffle proof  $\tilde{\pi} = (t, s, \mathbf{c}, \hat{\mathbf{c}})$ ,  $s = (s_1, s_2, s_3, s_4, (\hat{s}_1, \dots, \hat{s}_N), (\tilde{s}_1, \dots, \tilde{s}_N))$ ,  
 $\mathbf{c} = (c_1, \dots, c_N)$ ,  $\hat{\mathbf{c}} = (\hat{c}_1, \dots, \hat{c}_N)$   
Encryptions  $\mathbf{e} = (e_1, \dots, e_N)$ ,  $e_i = (a_i, b_i) \in \mathbb{G}_q^2$   
Shuffled encryptions  $\tilde{\mathbf{e}} = (\tilde{e}_1, \dots, \tilde{e}_N)$ ,  $\tilde{e}_i = (\tilde{a}_i, \tilde{b}_i) \in \mathbb{G}_q^2$   
Encryption key  $pk \in \mathbb{G}_q$

$\mathbf{h} \leftarrow \text{GetGenerators}(N)$  // see Alg. 8.3  
 $\mathbf{u} \leftarrow \text{GetNIZKPChallenges}(N, (\mathbf{e}, \tilde{\mathbf{e}}, \mathbf{c}), \tau)$  //  $\mathbf{u} = (u_1, \dots, u_N)$ , see Alg. 8.5  
 $y \leftarrow (\mathbf{e}, \tilde{\mathbf{e}}, \mathbf{c}, \hat{\mathbf{c}}, pk)$   
 $c \leftarrow \text{GetNIZKPChallenge}(y, t, \tau)$  // see Alg. 8.4  
 $\bar{c} \leftarrow \prod_{i=1}^N c_i / \prod_{i=1}^N h_i \bmod p$   
 $u \leftarrow \prod_{i=1}^N u_i \bmod q$   
 $\hat{c} \leftarrow \hat{c}_N / h^u \bmod p$   
 $\tilde{c} \leftarrow \prod_{i=1}^N \tilde{c}_i^{u_i} \bmod p$   
 $t'_1 \leftarrow \bar{c}^c \cdot g^{s_1} \bmod p$   
 $t'_2 \leftarrow \hat{c}^c \cdot g^{s_2} \bmod p$   
 $t'_3 \leftarrow \tilde{c}^c \cdot g^{s_3} \prod_{i=1}^N h_i^{\tilde{s}_i} \bmod p$   
 $(a, b) \leftarrow (\prod_{i=1}^N a_i^{u_i} \bmod p, \prod_{i=1}^N b_i^{u_i} \bmod p)$   
 $(t'_{4,1}, t'_{4,2}) \leftarrow (a^c \cdot pk^{-s_4} \prod_{i=1}^N \tilde{a}_i^{\tilde{s}_i} \bmod p, b^c \cdot g^{-s_4} \prod_{i=1}^N \tilde{b}_i^{\tilde{s}_i} \bmod p)$   
 $\hat{c}_0 \leftarrow h$   
**for**  $i = 1, \dots, N$  **do**  
     $\hat{t}'_i \leftarrow \hat{c}_i^c \cdot g^{\hat{s}_i} \cdot \hat{c}_{i-1}^{\tilde{s}_i} \bmod p$   
 $t' \leftarrow (t'_1, t'_2, t'_3, (t'_{4,1}, t'_{4,2}), (\hat{t}'_1, \dots, \hat{t}'_N))$   
**return**  $(t = t')$

Algorithm 8.55: Checks the correctness of a shuffle proof  $\tilde{\pi}$  generated by Alg. 8.51. The public values are the ElGamal encryptions  $\mathbf{e}$  and  $\tilde{\mathbf{e}}$  and the public encryption key  $pk$ .

**Algorithm:** GetPartialDecryptions( $\mathbf{e}, sk$ )

**Input:** Encryptions  $\mathbf{e} = (e_1, \dots, e_N)$ ,  $e_i = (a_i, b_i) \in \mathbb{G}_q^2$   
Decryption key share  $sk \in \mathbb{Z}_q$

**for**  $i = 1, \dots, N$  **do**  
     $c_i \leftarrow b_i^{sk} \bmod p$   
 $\mathbf{c} \leftarrow (c_1, \dots, c_N)$   
**return**  $\mathbf{c}$  //  $\mathbf{c} \in \mathbb{G}_q^N$

Algorithm 8.56: Computes the partial decryptions of a given input list  $\mathbf{e}$  of encryptions using a share  $sk$  of the private decryption key.

**Algorithm:** GenDecryptionProof( $sk, pk, \mathbf{e}, \mathbf{c}$ )

**Input:** Decryption key share  $sk \in \mathbb{Z}_q$

Encryption key share  $pk \in \mathbb{G}_q$

Encryptions  $\mathbf{e} = (e_1, \dots, e_N)$ ,  $e_i = (a_i, b_i) \in \mathbb{G}_q^2$

Partial decryptions  $\mathbf{c} = (c_1, \dots, c_N) \in \mathbb{G}_q^N$

$\omega \in_R \mathbb{Z}_q$

$t_0 \leftarrow g^\omega \bmod p$

**for**  $i = 1, \dots, N$  **do**

$t_i \leftarrow b_i^\omega \bmod p$

$\mathbf{t} \leftarrow (t_0, t_1, \dots, t_N)$

$y \leftarrow (pk, \mathbf{e}, \mathbf{c})$

$c \leftarrow \text{GetNIZKPChallenge}(y, \mathbf{t}, \tau)$

// see Alg. 8.4

$s \leftarrow \omega - c \cdot sk \bmod q$

$\pi \leftarrow (\mathbf{t}, s)$

**return**  $\pi$

//  $\pi \in \mathbb{G}_q^{N+1} \times \mathbb{Z}_q$

Algorithm 8.57: Generates a decryption proof relative to encryptions  $\mathbf{e}$  and partial decryptions  $\mathbf{c}$ . This is essentially a NIZKP of knowledge of the private key  $sk$  satisfying  $c_i = b_i^{sk}$  for all input encryptions  $e_i = (a_i, b_i)$  and  $pk = g^{sk}$ . For the proof verification, see Alg. 8.59.

**Algorithm:** CheckDecryptionProofs( $\pi, \mathbf{pk}, \mathbf{e}, \mathbf{C}$ )

**Input:** Decryption proofs  $\pi = (\pi_1, \dots, \pi_s) \in (\mathbb{G}_q^{N+1} \times \mathbb{Z}_q)^s$

Encryption key shares  $\mathbf{pk} = (pk_1, \dots, pk_s) \in \mathbb{G}_q^s$

Encryptions  $\mathbf{e} \in (\mathbb{G}_q^2)^N$

Partial decryptions  $\mathbf{C} \in \mathbb{G}_q^{N \times s}$

**for**  $j = 1, \dots, s$  **do**

$\mathbf{c}_j \leftarrow \text{GetCol}(\mathbf{C}, j)$

//  $\mathbf{c}_j \in \mathbb{G}_q^N$

**if**  $\neg \text{CheckDecryptionProof}(\pi_j, pk_j, \mathbf{e}, \mathbf{c}_j)$  **then**

// see Alg. 8.59

**return** *false*

**return** *true*

Algorithm 8.58: Checks if all  $s$  decryption proofs generated by the authorities are correct.

**Algorithm:** CheckDecryptionProof( $\pi, pk, \mathbf{e}, \mathbf{c}$ )

**Input:** Decryption proof  $\pi = (\mathbf{t}, s) \in \mathbb{G}_q^{N+1} \times \mathbb{Z}_q$   
Encryption key share  $pk \in \mathbb{G}_q$   
Encryptions  $\mathbf{e} = (e_1, \dots, e_N)$ ,  $e_i = (a_i, b_i) \in \mathbb{G}_q^2$   
Partial decryptions  $\mathbf{c} = (c_1, \dots, c_N) \in \mathbb{G}_q^N$

$y \leftarrow (pk, \mathbf{e}, \mathbf{c})$   
 $c \leftarrow \text{GetNIZKPChallenge}(y, \mathbf{t}, \tau)$  // see Alg. 8.4  
 $t'_0 \leftarrow pk^c \cdot g^s \bmod p$   
**for**  $i = 1, \dots, N$  **do**  
     $t'_i \leftarrow c_i^c \cdot b_i^s \bmod p$   
 $\mathbf{t}' \leftarrow (t'_0, t'_1, \dots, t'_N)$   
**return** ( $\mathbf{t} = \mathbf{t}'$ )

Algorithm 8.59: Checks the correctness of a decryption proof  $\pi$  generated by Alg. 8.57. The public values are the encryptions  $\mathbf{e}$ , the partial decryptions  $\mathbf{c}$ , and the share  $pk$  of the public encryption key.

**Algorithm:** GetDecryptions( $\mathbf{e}, \mathbf{C}$ )

**Input:** Encryptions  $\mathbf{e} = (e_1, \dots, e_N)$ ,  $e_i = (a_i, b_i) \in \mathbb{G}_q^2$   
Partial decryptions  $\mathbf{C} = (c_{ij}) \in \mathbb{G}_q^{N \times s}$

**for**  $i = 1, \dots, N$  **do**  
     $c_i \leftarrow \prod_{j=1}^s c_{ij} \bmod p$   
     $m_i \leftarrow a_i \cdot c_i^{-1} \bmod p$   
 $\mathbf{m} \leftarrow (m_1, \dots, m_N)$   
**return**  $\mathbf{m}$  //  $\mathbf{m} \in \mathbb{G}_q^N$

Algorithm 8.60: Computes the list of decrypted plaintexts  $\mathbf{m} = (m_1, \dots, m_N)$  by assembling the partial decryptions  $c_{ij}$  obtained from  $s$  different authorities.

```

Algorithm: GetVotes( $\mathbf{m}, \mathbf{n}, \mathbf{w}$ )
Input: Encoded selections  $\mathbf{m} = (m_1, \dots, m_N) \in \mathbb{G}_q^N$ 
          Number of candidates  $\mathbf{n} = (n_1, \dots, n_t)$ 
          Counting circles  $\mathbf{w} = (w_1, \dots, w_{N_E}) \in \mathbb{N}^{N_E}$ 
 $n \leftarrow \sum_{j=1}^t n_j$ 
 $w \leftarrow \max_{i=1}^{N_E} w_i$ 
 $\mathbf{p} \leftarrow \text{GetPrimes}(n + w)$  //  $\mathbf{p} = (p_1, \dots, p_{n+w})$ , see Alg. 8.1
for  $i = 1, \dots, N$  do
    for  $j = 1, \dots, n$  do
        if  $m_i \bmod p_j = 0$  then
             $v_{ij} \leftarrow 1$ 
        else
             $v_{ij} \leftarrow 0$ 
    for  $c = 1, \dots, w$  do
        if  $m_i \bmod p_{n+c} = 0$  then
             $w_{ic} \leftarrow 1$ 
        else
             $w_{ic} \leftarrow 0$ 
 $\mathbf{V} \leftarrow (v_{ij})_{N \times n}$ ,  $\mathbf{W} \leftarrow (w_{ic})_{N \times w}$ 
return ( $\mathbf{V}, \mathbf{W}$ ) //  $\mathbf{V} \in \mathbb{B}^{N \times n}$ ,  $\mathbf{W} \in \mathbb{B}^{N \times w}$ 

```

Algorithm 8.61: Computes the election result matrix  $\mathbf{V} = (v_{ij})_{N \times n}$  and corresponding counting circles  $\mathbf{W} = (w_{ic})_{N \times w}$  from the products of encoded selections  $\mathbf{m} = (m_1, \dots, m_N)$  by retrieving the prime factors of each  $m_i$ . Each resulting vector  $\mathbf{v}_i = (v_{i,1}, \dots, v_{i,n})$  represents somebody's vote, and each value  $v_{ij} = 1$  represents somebody's vote for a specific candidate  $j \in \{1, \dots, n\}$ .

## 8.5. Channel Security

The additional protocol steps to achieve the necessary channel security have already been discussed in Section 7.4. Four algorithms for generating and verifying digital signatures and for encrypting and decrypting some data are required. Recall that corresponding algorithm calls are not explicitly depicted in the protocol illustrations of Chapter 7, but an exhaustive list of all necessary calls is given in Tables 7.2 and 7.3. In Table 8.5, we summarize the contents of these lists.

Nr.	Algorithm	Called by	Protocols
8.62	$\text{GenSignature}(sk, U, m)$	Election administrator	7.1, 7.9
		Election authority	7.1, 7.2, 7.3, 7.5, 7.6, 7.7, 7.8
8.63	$\text{VerifySignature}(pk, \sigma, U, m)$	Election administrator	7.9
		Election authority	7.1, 7.3, 7.8
		Printing authority	7.2
		Voting client	7.4, 7.5, 7.6
8.64	$\text{GenCiphertext}_\phi(pk, U, m)$	Election authority	7.2
8.65	$\text{GetPlaintext}_\phi(sk, c)$	Printing authority	7.2

Table 8.5.: Overview of algorithms used to establish channel security.

In all algorithms listed above, the message space is not further specified. In case of the signature generation and verification algorithms, which implement the Schnorr signature scheme over  $\mathbb{G}_{\hat{q}}$  (see Section 5.6), we call  $\text{RecHash}_L(t, m)$  as a sub-routine for computing a hash value that depends on the message  $m$ . Therefore, the message space supported by Alg. 4.9 determines the message space of the signature scheme. If multiple messages  $m_1, \dots, m_n$  need to be signed, we form the tuple  $m = (m_1, \dots, m_n)$  for calling the algorithms with a single message as parameter.

In case of the encryption and decryption algorithms, which implement a hybrid encryption scheme based on the key-encapsulation mechanism over  $\mathbb{G}_{\hat{q}}$  of Section 5.7, we assume that an invertible function  $\phi : M \rightarrow A_{\text{ucs}}^*$  exists for converting messages  $m \in M$  into strings  $\phi(m) \in A_{\text{ucs}}^*$  and vice versa. As long as  $\phi^{-1}(\phi(m)) = m$  holds for all  $m \in M$ , any mapping that is efficiently computable in both directions is suitable. The actual choice of  $\phi$  is therefore a technical detail of minor importance, which needs not to be specified in this document. In practice, standard string formats such as XML or JSON are often used for this purpose.

Another assumption in the following two algorithms is the availability of an AES-256 block cipher implementation in combination with the CTR mode of operation.<sup>2</sup> For a 256-bit key  $k \in \mathcal{B}^{32}$  (32 bytes), we use  $B' \leftarrow \text{AES-CTR}(k, B)$  to denote the encryption of a byte array  $B \in \mathcal{B}^*$  of length  $L$  into a byte array  $B' \in \mathcal{B}^*$  of the same length  $L$ , and  $B \leftarrow \text{AES-CTR}^{-1}(k, B')$  for the corresponding decryption. To solve the problem mentioned in [15, Section 10.9], we use  $k$  also to encrypt the election event identifier  $U$  and include its encryption in the ciphertext.

<sup>2</sup>Using the largest possible AES key length (256 bits instead of 192 or 128 bits) guarantees maximal compatibility with current and future security levels of Chapter 10.

**Algorithm:** GenSignature( $sk, U, m$ )

**Input:** Signature key  $sk \in \mathbb{Z}_{\hat{q}}$   
Election event identifier  $U \in A_{\text{ucs}}^*$   
Message  $m \in M$ ,  $M$  unspecified

**repeat**

$r \leftarrow_R \mathbb{Z}_{\hat{q}}$   
     $t \leftarrow \hat{q}^r \bmod \hat{p}$   
     $c \leftarrow \text{ToInteger}(\text{RecHash}_L(t, U, m)) \bmod \hat{q}$  // see Algs. 4.5 and 4.9  
     $s \leftarrow r - c \cdot sk \bmod \hat{q}$

**until**  $c \neq 0$  and  $s \neq 0$

$\sigma \leftarrow (c, s)$

**return**  $\sigma$

//  $\sigma \in \mathbb{Z}_{\hat{q}}^2$

Algorithm 8.62: Computes a Schnorr signature for a given election event identifier  $U$ , message  $m$ , and signature key  $sk$ . For the verification of this signature, see Alg. 8.63. Using tuples  $m = (m_1, \dots, m_r)$  as input, the algorithm can be used to sign multiple messages simultaneously.

**Algorithm:** VerifySignature( $pk, \sigma, U, m$ )

**Input:** Verification key  $pk \in \mathbb{G}_{\hat{q}}$   
Signature  $\sigma = (c, s) \in \mathbb{Z}_{\hat{q}}^2$   
Election event identifier  $U \in A_{\text{ucs}}^*$   
Message  $m \in M$ ,  $M$  unspecified

$t' \leftarrow \hat{g}^s \cdot pk^c \bmod \hat{p}$

$c' \leftarrow \text{ToInteger}(\text{RecHash}_L(t', U, m)) \bmod \hat{q}$  // see Algs. 4.5 and 4.9

**return**  $c = c'$

Algorithm 8.63: Verifies a Schnorr signature  $\sigma = (c, s)$  generated by Alg. 8.62 using a given public verification key  $pk$ .

**Algorithm:** GenCiphertext $_{\phi}(pk, U, m)$

**Input:** Encryption key  $pk \in \mathbb{G}_{\hat{q}}$   
Election event identifier  $U \in A_{\text{ucs}}^*$   
Message  $m \in M$ ,  $M$  unspecified

$r \in_R \mathbb{Z}_{\hat{q}}$

$k \leftarrow \text{RecHash}_{32}(pk^r \bmod \hat{p})$  // see Alg. 4.9

$c_1 \leftarrow \hat{g}^r \bmod \hat{p}$

$c_2 \leftarrow \text{AES-CTR}(k, \text{UTF8}(U))$

$c_3 \leftarrow \text{AES-CTR}(k, \text{UTF8}(\phi(m)))$

$c \leftarrow (c_1, c_2, c_3)$

**return**  $c$

//  $c \in \mathbb{G}_{\hat{q}} \times \mathcal{B}^* \times \mathcal{B}^*$

Algorithm 8.64: Computes a hybrid encryption for an election event identifier  $U$ , a message  $m$ , and a public encryption key  $pk$ . With  $\phi : M \rightarrow A_{\text{ucs}}^*$  we denote an invertible mapping for converting messages into UCS strings. Alg. 8.65 is the corresponding decryption algorithm.

**Algorithm:** GetPlaintext $_{\phi}(sk, c)$

**Input:** Private decryption key  $sk \in \mathbb{Z}_{\hat{q}}$   
Ciphertext  $c = (c_1, c_2, c_3) \in \mathbb{G}_{\hat{q}} \times \mathcal{B}^* \times \mathcal{B}^*$

$k \leftarrow \text{RecHash}_{32}(c_1^{sk} \bmod \hat{p})$  // see Alg. 4.9

$U \leftarrow \text{UTF8}^{-1}(\text{AES-CTR}^{-1}(k, c_2))$

$m \leftarrow \phi^{-1}(\text{UTF8}^{-1}(\text{AES-CTR}^{-1}(k, c_3)))$

**return**  $(U, m)$

//  $U \in A_{\text{ucs}}^*$ ,  $m \in M$ ,  $M$  unspecified

Algorithm 8.65: Decrypts a ciphertext  $c = (c_1, c_2, c_3)$  for a given private decryption key  $sk$ . The algorithm uses the inverse mapping  $\phi^{-1} : A_{\text{ucs}}^* \rightarrow M$  from Alg. 8.64.

## 9. Write-Ins

In some cantons, voters are allowed to vote for arbitrary candidates, i.e., even for candidates not included in the official candidate list. They can do so by writing the first and last names of the chosen candidates (together with other identifying information) onto the ballot. Such votes for arbitrary candidates are commonly called *write-ins* and corresponding elections are called *write-in elections*. Practical experience from paper-based write-in elections in Switzerland shows that write-ins are not submitted very frequently. Usually, they are irrelevant for determining the winners of an election. Nevertheless, to comply with electoral laws, write-ins must be supported equally by all voting channels.

The challenge of implementing write-ins into the CHVote protocol—or into cryptographic voting protocols in general—is to provide the same level of cast-as-intended verifiability as for regular votes. At the moment, we are not aware of any technique that would offer cast-as-intended verifiability for write-ins as required by VEleS in combination with reasonable usability. Given that the number of write-ins are usually insignificantly low in real elections, the Swiss Federal Chancellery has approved a restricted level of cast-as-intended verifiability along the following procedure. If a voter submits one or multiple write-ins, then verification codes are displayed to the voter for checking that the correct number of write-ins have been submitted. Therefore, if a malware-infected computer is used for vote casting, then changing the voter’s intention to submit a certain amount of write-ins would lead to mismatched verification codes, which could be detected by the voter by the standard verification procedure. This measure, however, does not prevent the malware from changing that actual contents of a write-in, for example replacing the selected candidate names by any other names. At this point, cast-as-intended verifiability is limited, but only for the small percentage of voters submitting write-ins. This limits the scalability of corresponding attacks to a degree that seems to be compliant with the given legal framework and the requirements of the Federal Chancellery.

### 9.1. General Protocol Design

Due to the fact that write-ins are only allowed in some cantons, we decided to describe their inclusion as an optional protocol add-on. In this chapter, we provide all the necessary information for implementing write-ins on top of an existing implementation of the basic protocol. To maximize the compatibility between the basic and the extended protocol, we implemented some minor modifications to the basic protocol and to some algorithms (see Section A.2). Unfortunately, one incompatibility between default candidates and write-in candidates has resisted our attempts of providing a perfectly smooth integration. We circumvent this problem by switching off the mechanism for handling default candidates in elections with write-ins. Our solution to the privacy problem encountered in [15, Recommendation 10.6] is therefore ineffective in election with write-ins, but we do not have a better

solution at the moment. Further information on this issue is given at other places in this chapter.

### 9.1.1. System Parameters

Cantons allowing write-ins do so on all political levels. It is therefore possible, that multiple write-in elections are conducted simultaneously within a single election event. Therefore, let  $Z \subseteq \{1, \dots, t\}$  denote the set of indices of the elections in an election event of size  $t$ , in which write-in candidates are allowed. In all practical use cases, the allowed number of write-ins in a single  $k_j$ -out-of- $n_j$  write-in election  $j \in Z$  corresponds to the number of allowed selections  $k_j$ , i.e., voters may choose up to  $k_j$  many write-ins. We propose to handle these cases by adding  $k_j$  special *write-in candidates* to the candidate list of election  $j$  (i.e.,  $z = \sum_{j \in Z} k_j$  special write-in candidates in total), which are treated in the same way as regular candidates, including the generation of corresponding verification codes. Recall that blank votes are handled similarly (see Section 2.2.3). Write-in candidates are specified by a Boolean vector  $\mathbf{v} = \{v_1, \dots, v_n\} \in \mathbb{B}^n$  of length  $n$ , where  $v_i = 1$  means that candidate  $i$  is a write-in candidate. As in Section 6.3.2, let

$$I_j = \left\{ \sum_{i=1}^{j-1} n_i + 1, \dots, \sum_{i=1}^j n_i \right\}$$

denote the set of indices of all candidates of a given election  $j$ . To ensure that the right amount of write-in candidates is available in every write-in election,  $\sum_{i \in I_j} v_i = k_j$  must hold for all  $j \in Z$  and  $\sum_{i \in I_j} v_i = 0$  must hold for all  $j \notin Z$ .

A single write-in consists of two text fields of  $\ell_W$  characters from an alphabet  $A_W$ . We expect  $A_W$  to contain mainly lower-case and upper-case Latin letters with optional accents and special letters from common Western European languages. The size of such an alphabet size is approximately  $|A_W| = 130$  characters, i.e., slightly more than 7 bits are necessary for representing a single character  $c \in A_W$  (without applying compression algorithms). This means that for  $\ell_W = 100$ , approximately 1400 bits are necessary for representing the two text fields of a write-in. As we will see below, we will encrypt write-ins individually using the multi-recipient ElGamal encryption scheme. In security level  $\lambda = 2$ , the group size of 2047 bits will therefore be sufficiently large for this purpose (see Section 10.1).

For encoding a write-in as a group element of  $\mathbb{G}_q$ , a particular *padding character*  $c_W \notin A_W$  will be used for extending the two strings as entered by the voter to the maximal length of  $\ell_W$  characters. To ensure that the encoding is injective, it is important that  $c_W$  is not a regular character from  $A_W$ . Therefore, the general constraint to consider when choosing  $\ell_W$  and  $A_W$  is  $(|A_W| + 1)^{2\ell_W} \leq q$ . We will see in Alg. 9.1 that if the rank of  $c_W$  in the extended alphabet  $A_W \cup \{c_W\}$  is 0, then encoding an empty write-in  $S = ("", "")$  will lead to the identity element  $1 \in \mathbb{G}_q$ . We refrain from introducing  $\text{rank}_{A_W \cup \{c_W\}}(c_W) = 0$  as a general constraint, but it may help to simplify some algorithms in an actual implementation.

For an election event of size  $t$  with election parameters  $\mathbf{k}$ ,  $\mathbf{E}$ , and  $Z$ , we can compute the total number

$$z'_i = \sum_{j \in Z} e_{ij} k_j \leq k'_i$$

of allowed write-in candidates of voter  $i \in \{1, \dots, N_E\}$  and the maximum number

$$z_{\max} = \max_{i=1}^{N_E} z'_i \leq z$$

of allowed write-in candidates over the whole electorate. In our approach, every voter will add a multi-recipient ElGamal encryption  $e'$  of size  $z'_i$  to the ballot, even if the actual number of chosen write-ins is smaller than  $z'_i$ . Some of the encrypted write-ins will therefore be empty, i.e., the voter needs to generate a NIZKP to ensure that  $e'$  contains the right amount of empty write-ins. For establishing a consistent input to the mixnet over all voters,  $z_{\max} - z'_i$  additional trivial encryptions are later added to  $e'$ , thus enlarging the size of  $e'$  from  $z'_i$  to  $z_{\max}$ . For this reason,  $z_{\max}$  is a very important additional election parameter of a given election event. Keeping it as small as possible is crucial for the efficiency of the mixnet. In the election use cases that we have to consider, we expect upper bounds  $z_{\max} = 14$  for the whole election event and  $k_j = 7$  for an individual write-in election  $j \in Z$ . In an election event without write-ins, we have  $Z = \emptyset$  and therefore  $z_{\max} = 0$ .

Parameters		Constraints
$A_W$	Alphabet of permitted characters	$ A_W  \geq 2$
$c_W$	Padding character	$c_W \notin A_W$
$\ell_W$	Length of write-in text fields	$( A_W  + 1)^{2\ell_W} \leq q$
$Z$	Indices of write-in elections	$Z \subseteq \{1, \dots, t\}$
$\mathbf{v} = (v_1, \dots, v_n)$	Write-in candidates	$v_i \in \mathbb{B}$ $\sum_{i \in I_j} v_i = k_j$ , for $j \in Z$ $\sum_{i \in I_j} v_i = 0$ , for $j \notin Z$

Table 9.1.: List of additional system and election parameters for handling write-ins. We assume that the first three parameters are fixed and publicly known to every party participating in the protocol in addition to the security parameters given in Table 6.1. The other two parameters are additional election parameters, which are defined by the election administrator along with the parameters from Table 6.2.

### 9.1.2. Technical Preliminaries

Implementing the extended protocol requires a few additional cryptographic techniques to achieve the desired security. In order to facilitate the exposition of the extended protocol and corresponding pseudo-code algorithms, we introduce them beforehand.

#### 9.1.2.1. Encoding and Encrypting Write-Ins

For improved performance, we use the multi-recipient ElGamal encryption scheme from Section 5.1.3 for encrypting write-ins. Let  $A_W^L = \bigcup_{\ell \in L} A_W^\ell$  denote the set of all strings of length  $\ell \in L$ , for example  $A_W^{\{0, \dots, \ell_W\}}$  for strings of length  $\ell_W$  or less, i.e., including the empty string ""  $\in A_W^0$ . Furthermore, let

$$\Gamma : A_W^{\{0, \dots, \ell_W\}} \times A_W^{\{0, \dots, \ell_W\}} \rightarrow \mathbb{G}_q$$

denote an injective mapping from pairs of strings of length  $\ell_W$  or less into elements of  $\mathbb{G}_q$ . If  $\mathbf{s} = (S_1, \dots, S_z)$  denotes a vector of write-ins  $S_i = (S_{i,1}, S_{i,2}) \in A_W^{\{0, \dots, \ell_W\}} \times A_W^{\{0, \dots, \ell_W\}}$ , then a single random value  $r \in \mathbb{Z}_q$  is sufficient for encrypting  $\mathbf{s}$  into

$$e = \text{Enc}_{\mathbf{pk}}((\Gamma(S_1), \dots, \Gamma(S_z)), r) = ((\Gamma(S_1) \cdot pk_1^r, \dots, \Gamma(S_z) \cdot pk_z^r), g^r) \in \mathbb{G}_q^z \times \mathbb{G}_q.$$

In this context,  $\mathbf{pk} = (pk_1, \dots, pk_z)$  denotes a vector of  $z$  different ElGamal public keys. The resulting encryption  $e = (\mathbf{a}, b)$  consists of a vector  $\mathbf{a} = (a_1, \dots, a_z) \in \mathbb{G}_q^z$  and a single value  $b \in \mathbb{G}_q$ . Note that every pair  $(a_j, b)$  defines an ordinary ElGamal encryption for the corresponding public key pair  $(sk_j, pk_j)$ , which can be decrypted in the usual way.

The injective mapping  $\Gamma$  is constructed as a composition of the following three injective mappings:

$$\begin{aligned} \Gamma_1 &: A_W^{\{0, \dots, \ell_W\}} \times A_W^{\{0, \dots, \ell_W\}} \rightarrow (A_W \cup \{c_W\})^{2\ell_W}, \\ \Gamma_2 &: (A_W \cup \{c_W\})^{2\ell_W} \rightarrow \mathbb{Z}_q, \\ \Gamma_3 &: \mathbb{Z}_q \rightarrow \mathbb{G}_q. \end{aligned}$$

For  $\Gamma_1$ , we extend the two input strings to the maximal length  $\ell_W$  using the padding character  $c_W$ . The resulting padded strings are concatenated to a single string of length  $2\ell_W$ . For  $\Gamma_2$ , we use the string-to-integer conversion method from Section 4.2.2, and for  $\Gamma_3$ , we use the property that  $\mathbb{G}_q$  corresponds to the set  $\{1, 4, 9, \dots, q^2 \bmod p\}$  of quadratic residues modulo  $p$ . If  $y = \Gamma(S) = \Gamma_3(\Gamma_2(\Gamma_1(S)))$  denotes the group element obtained from applying the composed mapping to a single write-in  $S$ , then  $S = \Gamma^{-1}(y) = \Gamma_1^{-1}(\Gamma_2^{-1}(\Gamma_3^{-1}(y)))$  defines the reverse process from  $y$  to  $S$ . Further details are given in Algs. 9.1 and 9.2.

### 9.1.2.2. Proving Vote Validity

In an election event of size  $t$ , let write-ins be allowed in all elections  $Z = \{1, \dots, t\}$  and let voters have unrestricted voting rights.<sup>1</sup> This implies that all voters submit exactly  $k = k'_i = \sum_{j=1}^t k_j$  votes. Furthermore, they can all submit up to  $z = z'_i = \sum_{j=1}^t k_j$  write-ins. The vector  $\mathbf{s} = (s_1, \dots, s_k)$  of selected candidates  $s_i \in \{1, \dots, n\}$  and the vector  $\mathbf{s}' = (S'_1, \dots, S'_z)$  of write-ins  $S'_i \in A_W^{\{0, \dots, \ell_W\}} \times A_W^{\{0, \dots, \ell_W\}}$  are therefore of equal length  $z = k$ . This allows us to write  $\mathbf{s} = (s_1, \dots, s_z)$  as a vector of length  $z$ , and similarly

$$\begin{aligned} \mathbf{e} &= (\text{Enc}_{pk}(\Gamma(s_1), r_1), \dots, \text{Enc}_{pk}(\Gamma(s_z), r_k)) = ((a_1, b_1), \dots, (a_z, b_z)), \\ \mathbf{e}' &= \text{Enc}_{\mathbf{pk}'}((\Gamma'(S'_1), \dots, \Gamma'(S'_z)), r') = ((a'_1, \dots, a'_z), b'). \end{aligned}$$

For purposes of disambiguation, we use the prime symbol  $'$  to strictly differentiate between the encryptions of  $\mathbf{s}$  and  $\mathbf{s}'$ , respectively. Therefore,  $\Gamma(s_i)$  in the first line above refers to the mapping  $\Gamma : \{1, \dots, n\} \rightarrow \mathbb{P} \cap \mathbb{G}_q$  explained in Section 6.4.1, whereas  $\Gamma'(S'_i)$  in the second line refers to the string encoding from the previous subsection. Note that in the context of the OT protocol from Section 5.3 and in Algs. 8.24 and 8.26, the vector  $\mathbf{e} = (e_1, \dots, e_z)$  of pairs

---

<sup>1</sup>In the general case, when some values in eligibility matrix are set to 0, the actual numbers of selections and allowed write-ins will be slightly smaller for some voters. However, this does not affect the principle behind the technique presented in this subsection. We hide this additional technical complication here for making the presentation more comprehensible.

$e_i = (a_i, b_i)$  is denoted as a vector  $\mathbf{a} = (a_1, \dots, a_z)$  of pairs  $a_i = (a_{i,1}, a_{i,2})$ . For improved clarity,  $\mathbf{e} = ((a_1, b_1), \dots, (a_z, b_z))$  is the preferred notation in the current context.

By submitting  $\mathbf{e}$  as part of a ballot  $\alpha = (\hat{x}, \mathbf{e}, \pi)$  according to Alg. 8.24, the basic protocol guarantees that exactly  $k_j$  different valid selections have been chosen for every election  $j \in \{1, \dots, t\}$  and thus that  $\mathbf{e}$  contains a valid vote. Clearly, this is not necessarily true if  $e'$  is submitted along with  $\alpha$  in an extended ballot  $\alpha' = (\hat{x}, \mathbf{e}, e', \pi)$ , because  $e'$  may contain non-empty write-ins even if no write-in candidates have been selected in  $\mathbf{s}$ .<sup>2</sup> To avoid that such invalid ballots are accepted by the election authorities, we propose to add a second NIZKP  $\pi'$  to the ballot, thus to submit a tuple  $\alpha' = (\hat{x}, \mathbf{e}, e', \pi, \pi')$ . The exact purpose of  $\pi'$  will be discussed below. Note that in principle,  $\pi$  and  $\pi'$  could be merged into a single composed proof, but in the spirit of implementing write-ins as an add-on to the current protocol, we prefer to keep them separate.

To start with, consider the simplest case of an election event with only  $t = 1$  election. Each of the voter's selections  $\mathbf{s} = (s_1, \dots, s_z)$  may be one of the  $z$  write-in candidates. If this is the case for selection  $s_i$ , then  $S'_i$  can take any of the admitted pairs of strings, including the pair  $S' = ("", "")$  of empty strings. Otherwise, if  $s_i$  is a selection for a regular candidate, we require that  $S'_i = S'$  is set to a pair of empty strings. The idea of this particular choice is that not submitting a write-in means to leave the two text fields empty. Note that  $v_{s_i} = 1$  means that a write-in candidate has been selected and  $v_{s_i} = 0$  that a regular candidate has been selected.

Let  $\mathbf{p} = (p_1, \dots, p_z)$  be the vector of encoded write-in candidates  $p_i = \Gamma(i)$  for all  $i \in \{1, \dots, n\}$  satisfying  $v_i = 1$ . Furthermore, let  $m' = \Gamma'(S') \in \mathbb{G}_q$  denote the encoded pair of empty strings. The rule that guarantees that  $e_i = (a_i, b_i)$  together with  $e'_i = (a'_i, b'_i)$  is a valid vote can then be expressed as follows:

$$(e_i = \text{Enc}_{pk}(p_1, r_i) \vee \dots \vee e_i = \text{Enc}_{pk}(p_z, r_i)) \vee e'_i = \text{Enc}_{pk'_i}(m', r').$$

The intuition of this rule is to exclude the case where a regular candidate is selected together with a non-empty write-in. As this rule must hold for all encryptions, vote validity relative to  $\mathbf{e}$  and  $e'$  can be proven by the following non-interactive CNF-proof:

$$\text{NIZKP} \left[ (\mathbf{r}, r') : \bigwedge_{i=1}^z \left( \bigvee_{j=1}^z e_i = \text{Enc}_{pk}(p_j, r_i) \vee e'_i = \text{Enc}_{pk'_i}(m', r') \right) \right].$$

Note that the inner OR-composition of the above proof can be extended to an OR-composition of size  $z + 1$  with different public keys, messages, and encryptions. Therefore, we can see this proof as a special case of a more general CNF-proof for public keys  $\mathbf{PK}^* = (pk_{ij}^*) \in \mathbb{G}_q^{n \times m}$ , messages  $\mathbf{M}^* = (m_{ij}^*) \in \mathbb{G}_q^{n \times m}$ , and encryptions  $\mathbf{E}^* = (e_{ij}^*) \in (\mathbb{G}_q^2)^{n \times m}$  with  $e_{ij}^* = (a_{ij}^*, b_{ij}^*)$ :

$$\begin{aligned} & \text{NIZKP} \left[ (\mathbf{r}^*) : \bigwedge_{i=1}^n \bigvee_{j=1}^n e_{ij}^* = \text{Enc}_{pk_{ij}^*}(m_{ij}^*, r_i^*) \right] \\ & = \text{NIZKP} \left[ (\mathbf{r}^*) : \bigwedge_{i=1}^n \bigvee_{j=1}^n \left( \frac{a_{ij}^*}{m_{ij}^*} = (pk_{ij}^*)^{r_i^*} \wedge b_{ij}^* = g^{r_i^*} \right) \right]. \end{aligned}$$

<sup>2</sup>To the best of our knowledge, ballots containing such invalid combinations of selections and write-ins are invalid, see Federal Act on Political Rights, Art.12.1.

To get the vector of randomizations  $\mathbf{r}^* = (r_1^*, \dots, r_n^*) \in \mathbb{Z}_q^n$ , we select  $r_i^* = r_i$  if  $s_i$  is a write-in candidate and  $r_i^* = r'$  if  $s_i$  is a regular candidate. For example for  $z = 3$ , we get the following 3-by-4 matrices

$$\mathbf{PK}^* = \begin{pmatrix} pk & pk & pk & pk'_1 \\ pk & pk & pk & pk'_2 \\ pk & pk & pk & pk'_3 \end{pmatrix}, \mathbf{M}^* = \begin{pmatrix} p_1 & p_2 & p_3 & m' \\ p_1 & p_2 & p_3 & m' \\ p_1 & p_2 & p_3 & m' \end{pmatrix}, \mathbf{E}^* = \begin{pmatrix} e_1 & e_1 & e_1 & e'_1 \\ e_2 & e_2 & e_2 & e'_2 \\ e_3 & e_3 & e_3 & e'_3 \end{pmatrix},$$

and a vector  $\mathbf{r}^* = (r_1^*, r_2^*, r_3^*)$  of randomizations  $r_i^* \in \{r_i, r'\}$ , for example  $\mathbf{r}^* = (r', r_2, r_3)$  if two write-ins have been selected for  $i = 2$  and  $i = 3$ .

CNF-proofs of this kind can be constructed using the techniques presented in Section 5.4.2. The methods presented in Algs. 9.14 and 9.17 are even slightly more general. They support the possibility that some public input values are empty, which corresponds to entries  $pk_{ij}^* = m_{ij}^* = e_{ij}^* = \emptyset$  in the public input matrices. With this extension, we can construct a single CNF-proof for general election events with  $t \geq 1$  elections (instead of constructing a conjunction of  $t$  such CNF-proofs). For  $t = 2$  and  $\mathbf{k} = (2, 2)$ , for example, we get  $z = 4$  and the following 4-by-5 matrices:

$$\mathbf{PK}^* = \begin{pmatrix} pk & pk & \emptyset & \emptyset & pk'_1 \\ pk & pk & \emptyset & \emptyset & pk'_2 \\ \emptyset & \emptyset & pk & pk & pk'_3 \\ \emptyset & \emptyset & pk & pk & pk'_4 \end{pmatrix}, \mathbf{M}^* = \begin{pmatrix} p_1 & p_2 & \emptyset & \emptyset & m' \\ p_1 & p_2 & \emptyset & \emptyset & m' \\ \emptyset & \emptyset & p_3 & p_4 & m' \\ \emptyset & \emptyset & p_3 & p_4 & m' \end{pmatrix}, \mathbf{E}^* = \begin{pmatrix} e_1 & e_1 & \emptyset & \emptyset & e'_1 \\ e_2 & e_2 & \emptyset & \emptyset & e'_2 \\ \emptyset & \emptyset & e_3 & e_3 & e'_3 \\ \emptyset & \emptyset & e_4 & e_4 & e'_4 \end{pmatrix},$$

To map the setting of generating a ballot in the most general case into this particular proof pattern, some preparatory work is needed. For example, encryptions of elections not permitting write-ins must be sorted out. This preparatory work is the main purpose of Algs. 9.13 and 9.16, which then call Algs. 9.14 and 9.17 as respective sub-routines.

### 9.1.2.3. Cryptographic Shuffle

In the presence of write-ins, the cryptographic shuffle performed by the mix-net must be extended to a new type of encryption. Recall that two ElGamal encryptions are included in each ballot, a regular ElGamal encryption  $(a, b)$  of the selected candidates, which is derived from the OT query  $\mathbf{a}$  included in the ballot, and a multi-recipient ElGamal encryption  $(\mathbf{a}', b')$  of the chosen write-ins. For making the processing through the mix-net as simple as possible, we first normalize the size of  $\mathbf{a}'$  from  $z'_v = |\mathbf{a}'|$  to the maximal size  $z_{\max}$  by appending  $z_{\max} - z'_v$  identity elements  $1 \in \mathbb{G}_q$  to it.<sup>3</sup> In the following discussion, we assume that  $\mathbf{a}'$  is already normalized and that  $z = z_{\max}$  denotes its size. This allows us to merge the two encryptions into a single tuple  $e = (a, b, \mathbf{a}', b') \in \mathbb{E}_z$ , where  $\mathbb{E}_z = \mathbb{G}_q \times \mathbb{G}_q \times \mathbb{G}_q^z \times \mathbb{G}_q$  denotes the combined ciphertext space. The new input to the mix-net is therefore a list  $\mathbf{e} = (e_1, \dots, e_N)$  of such normalized and combined ElGamal encryptions, all of them consisting of exactly  $z + 3$  group elements. We call them *augmented ElGamal encryptions*.

<sup>3</sup>Appending identity elements to  $\mathbf{a}'$  is a somewhat arbitrary choice. Decrypting such an extended encryption  $e'$  will then lead to randomly looking plaintexts  $(b')^{-s^{k_i}}$ , from which nothing meaningful can be inferred. This is not a problem, because they will be skipped anyway during tallying.

To shuffle a list of augmented ElGamal encryptions, the first technical problem to look at is re-encryption. Note that  $e = (a, b, (a'_1, \dots, a'_z), b')$  contains commitments to two randomizations  $r \in \mathbb{Z}_q$  (in  $b = g^r$ ) and  $r' \in \mathbb{Z}_q$  (in  $b' = g^{r'}$ ).<sup>4</sup> Therefore, re-encrypting  $e$  requires picking two fresh randomizations  $\tilde{r}$  and  $\tilde{r}'$  from  $\mathbb{Z}_q$ , which can then be used to encrypt the identity element  $1_z = (1, (1, \dots, 1)) \in \mathbb{G}_q \times \mathbb{G}_q^z$  into

$$\text{Enc}_{pk, \mathbf{pk}'}(1_z, \tilde{r}, \tilde{r}') = (pk^{\tilde{r}}, g^{\tilde{r}}, ((pk'_1)^{\tilde{r}'}, \dots, (pk'_z)^{\tilde{r}'}), g^{\tilde{r}'}).$$

The re-encryption of an augmented ElGamal encryption  $e \in \mathbb{E}_z$  can then be defined as follows:

$$\begin{aligned} \tilde{e} &= \text{ReEnc}_{pk, \mathbf{pk}'}(e, \tilde{r}, \tilde{r}') = e \cdot \text{Enc}_{pk, \mathbf{pk}'}(1_z, \tilde{r}, \tilde{r}') \\ &= (a, b, (a'_1, \dots, a'_z), b') \cdot (pk^{\tilde{r}}, g^{\tilde{r}}, ((pk'_1)^{\tilde{r}'}, \dots, (pk'_z)^{\tilde{r}'}), g^{\tilde{r}'}) \\ &= (a \cdot pk^{\tilde{r}}, b \cdot g^{\tilde{r}}, (a'_1 \cdot (pk'_1)^{\tilde{r}'}, \dots, a'_z \cdot (pk'_z)^{\tilde{r}'}), b' \cdot g^{\tilde{r}'}) \\ &= (\tilde{a}, \tilde{b}, (\tilde{a}'_1, \dots, \tilde{a}'_z), \tilde{b}'). \end{aligned}$$

Using this extended re-encryption method, shuffling a list  $\mathbf{e} = (e_1, \dots, e_N)$  of augmented ElGamal encryptions works in the same way as described in Section 5.5 for regular ElGamal encryptions, except that two randomization lists  $\tilde{\mathbf{r}} = (\tilde{r}_1, \dots, \tilde{r}_N)$  and  $\tilde{\mathbf{r}}' = (\tilde{r}'_1, \dots, \tilde{r}'_N)$  must be provided:

$$\tilde{\mathbf{e}} \leftarrow \text{Shuffle}_{pk, \mathbf{pk}'}(\mathbf{e}, \tilde{\mathbf{r}}, \tilde{\mathbf{r}}', \psi)$$

Extending Wikström's shuffle proof for this extended situation is not very difficult, because only the online part of the proof is affected, i.e., the part that deals with the shuffled re-encryptions. This follows from the proof description of (5.6), which shows exactly the part that is responsible for handling the re-encryptions. In the adjusted expression

$$\text{NIZKP} \left[ \begin{array}{l} \bar{c} = g^{\bar{r}} \wedge \hat{c} = g^{\hat{r}} \wedge \tilde{c} = \text{Com}(\tilde{\mathbf{u}}, r) \\ (\bar{r}, \hat{r}, r, (\tilde{r}, \tilde{r}'), \hat{\mathbf{r}}, \tilde{\mathbf{u}}) : \wedge \tilde{e} = \text{ReEnc}_{pk, \mathbf{pk}'}(\prod_{i=1}^N (\tilde{e}_i)^{\tilde{u}_i}, -\bar{r}, -\tilde{r}') \\ \wedge \left[ \bigwedge_{i=1}^N (\hat{c}_i = g^{\hat{r}_i} \hat{c}_{i-1}^{\tilde{u}_i}) \right] \end{array} \right], \quad (9.1)$$

we obtain  $\tilde{e} = \prod_{j=1}^N e_j^{u_j}$  from the augmented encryptions  $\mathbf{e}$  and  $\tilde{r}' = \sum_{j=1}^N \tilde{r}'_j u_j$  from the additional re-encryption randomizations  $\tilde{\mathbf{r}}'$ . The core changes from Algs. 8.51 and 8.55 to the extended Algs. 9.21 and 9.23 are therefore mainly related to the commitment pair  $(t_{4,1}, t_{4,2})$ , which has to be extended into an element  $(t_{4,1}, t_{4,2}, \mathbf{t}_{4,3}, t_{4,4}) \in \mathbb{E}_z$  of size  $z + 3$ , and to the value  $s_4 \in \mathbb{Z}_q$ , which becomes a pair  $(s_4, s'_4) \in \mathbb{Z}_q^2$ .

#### 9.1.2.4. Decryption Proof

The partial decryption of an augmented ElGamal encryption  $e = (a, b, \mathbf{a}', b') \in \mathbb{E}_z$  with private keys  $sk$  and  $\mathbf{sk}' = (sk'_1, \dots, sk'_z)$  is a simple composition of the partial decryption

<sup>4</sup>Under the condition that  $pk \neq pk'_j$  holds for all  $j \in \{1, \dots, z\}$ , a single fresh randomization would be sufficient for conducting the re-encryption of an augmented ElGamal encryption. In the extended key generation method presented in Alg. 9.3, this condition is actually satisfied. However, since conducting the re-encryption shuffle and proving its correctness is only slightly more expensive with two fresh randomizations, we prefer not to introduce additional assumptions and dependencies, which at some point could easily get forgotten and lead to unwanted side-effects.

$c = b^{sk}$  of the regular ElGamal ciphertext  $(a, b)$  using  $sk$  and of the partial decryption  $(c'_1, \dots, c'_z) = ((b')^{sk'_1}, \dots, (b')^{sk'_z})$  of the multi-recipient ElGamal ciphertext  $(\mathbf{a}', b')$  using  $\mathbf{sk}'$ . Decrypting multiple augmented ElGamal encryptions  $\mathbf{e} = (e_1, \dots, e_N)$  using the same keys  $sk$  and  $\mathbf{sk}'$  therefore produces a vector  $\mathbf{c} = (c_1, \dots, c_n)$  and a matrix  $\mathbf{C}' = (c'_{ij})_{N \times z}$  of partial decryptions  $c_i = b_i^{sk}$  and  $c'_{ij} = (b'_i)^{sk'_j}$ , respectively. For proving the correctness of this operation, we generate the following cryptographic proof:

$$NIZKP \left[ (sk, \mathbf{sk}') : pk = g^{sk} \wedge \left( \bigwedge_{j=1}^z pk'_j = g^{sk'_j} \right) \wedge \left( \bigwedge_{i=1}^N c_i = b_i^{sk} \right) \wedge \left( \bigwedge_{i=1}^N \bigwedge_{j=1}^z c'_{ij} = (b'_i)^{sk'_j} \right) \right].$$

Note that the above proof is a conjunction of  $(N+1)(z+1)$  single Schnorr proofs. Therefore, we can arrange the above proof as a  $(N+1)$ -by- $(z+1)$  matrix,

$$NIZKP \left[ (sk, \mathbf{sk}') : \begin{pmatrix} pk & pk'_1 & \cdots & pk'_z \\ c_1 & c'_{1,1} & \cdots & c'_{1,z} \\ \vdots & \vdots & \ddots & \vdots \\ c_N & c'_{N,1} & \cdots & c'_{N,z} \end{pmatrix} = \begin{pmatrix} g^{sk} & g^{sk'_1} & \cdots & g^{sk'_z} \\ b_1^{sk} & (b'_1)^{sk'_1} & \cdots & (b'_1)^{sk'_z} \\ \vdots & \vdots & \ddots & \vdots \\ b_N^{sk} & (b'_N)^{sk'_1} & \cdots & (b'_N)^{sk'_z} \end{pmatrix} \right],$$

which can be processed accordingly as a double loop that iterates over  $(N+1)(z+1)$  steps. This is the general idea behind the decryption proof generation and verification in Algs. 9.26 and 9.28.

### 9.1.3. Election Outcome

The main additional election outcome of an election event with write-ins is the matrix  $\mathbf{S}' = (S'_{ik})_{N \times z}$ , which contains all submitted write-ins  $S'_{ik}$  consisting of two strings of length smaller or equal to  $\ell_W$ . Each row of the matrix  $\mathbf{S}'$  belongs to the corresponding row in the election outcome matrix  $\mathbf{V} = (v_{ik})_{N \times n}$ . Let  $\mathbf{s}'_i = (S'_{i,1}, \dots, S'_{i,z})$  and  $\mathbf{v}_i = (v_{i,1}, \dots, v_{i,n})$  denote a pair of such connected rows, which together represent some voter's intention. The structure of  $\mathbf{s}'_i$  is as follows: the first  $z'_i$  values are regular pairs of strings and the last  $z - z'_i$  values are equal to  $\emptyset$ :

$$\mathbf{s}_i = (S'_{i,1}, \dots, S'_{i,z'_i}, \underbrace{\emptyset, \dots, \emptyset}_{z-z'_i}), \text{ for } 0 \leq z'_i \leq z.$$

The value  $z'_i$  represents therefore the number of write-in string pairs submitted by the voter. Furthermore, recall from Section 9.1.2.2 that two empty strings  $S'_{ik} = ("", "")$  are submitted whenever a regular candidate have been selected. Many values  $S'_{ik}$  will therefore be such pairs of empty strings. If  $\mathbf{v}_i$  only contains votes for regular candidates, then  $\mathbf{s}_i$  will look as follows:

$$\mathbf{s}_i = (\underbrace{("", ""), \dots, ("", "")}_{z'_i}, \underbrace{\emptyset, \dots, \emptyset}_{z-z'_i}), \text{ for } 0 \leq z'_i \leq z.$$

Given the observation that write-ins are only submitted rarely in elections with write-ins, this seemingly exceptional case will actually be the most common one. In other words, we expect  $\mathbf{S}'$  to be a sparse matrix with only a few values different from  $(("", ""))$  and  $\emptyset$ .

The second additional election outcome  $\mathbf{T}' = (t_{ik})_{N \times z}$  assigns each write-in  $S'_{ik} \neq \emptyset$  to one of the write-in elections. The assignments  $t'_{ik} \in Z$  contained in  $\mathbf{t}'_i$  (the  $i$ -th row of  $\mathbf{T}'$ ) can be derived from the  $\mathbf{v}_i$ ,  $\mathbf{n}$ , and  $Z$  based on the increasing candidate ordering over all  $t$  elections (see Alg. 9.30).<sup>5</sup> Note that exactly the same values remain unassigned in  $\mathbf{S}'$  and  $\mathbf{T}'$ , i.e.,  $S'_{ik} = \emptyset$  whenever  $t'_{ik} = \emptyset$ .

The two matrices  $\mathbf{S}' = (S_{ik})_{N \times z}$  and  $\mathbf{T}' = (t_{ik})_{N \times z}$  extend the raw outcome of an election event with write-ins. They can be used to obtain the following aggregated results for each write-election election. If necessary,  $\mathbf{W} = (w_{ic})_{N \times w}$  can be used to derive local results for each counting circle:

- Set of write-ins submitted to election  $j \in Z$ :

$$S'(j) = \{S'_{ik} \in \mathbf{S}' : t'_{ik} = j\} \setminus \{("", ""), \emptyset\}.$$

- Number of votes for write-in  $S' \in S'(j)$  in election  $j \in \{1, \dots, t\}$  and counting circle  $c \in \{1, \dots, w\}$ :

$$V'(S', j, c) = \sum_{i=1}^N \sum_{k=1}^z b_{ik}(S', j, c), \text{ for } b_{ik}(S', j, c) = \begin{cases} 1, & \text{if } S'_{ik} = S', t'_{ik} = j, w_{ic} = 1, \\ 0, & \text{otherwise.} \end{cases}$$

- Total number of votes for write-in  $S' \in S(j)$  in election  $j \in \{1, \dots, t\}$ :

$$V'(S', j) = \sum_{c=1}^w V'(S', j, c).$$

Note that some voters may have chosen the option of submitting a write-in, but without entering text into the two write-in text fields, i.e., the submitted write-in is a pair  $( "", "" )$  of empty strings. To the best of our understanding, such empty write-ins must be interpreted as blank votes. The problem with such *blank write-ins* is that they cannot be located unambiguously in the matrix  $\mathbf{S}'$ , because the same pair of empty strings is submitted by default when no write-in candidates are selected.<sup>6</sup> However, we can deduce the number of submitted blank write-ins by subtracting the number of submitted write-ins different from  $( "", "" )$  from the total number of submitted write-in candidates. For this, let

$$I'_j = \{i \in I_j : v_i = 1\} \subseteq I_j$$

denote that set of indices of the write-in candidates of election  $j$ . The number of blank write-ins can then be computed as follows:

---

<sup>5</sup>Adding default candidates to ballots from voters with restricted eligibility by Alg. 8.45 may break up the matching order between candidates and write-ins. An unambiguous assignment of write-ins to elections is then no longer possible. As discussed in the beginning of Section 9.1, we have no better solution other than switching off the default candidate mechanism for write-in elections (see Alg. 9.18). Note that this may restrict vote privacy in some rare cases. For further details on this issue, we refer to the discussion of Recommendation 10.6 in Section A.1.

<sup>6</sup>One could think that using two different default values would solve this problem, but this would not prevent a malicious voting client from generating this conflict on purpose.

- Number of blank write-ins in election  $j \in \{1, \dots, t\}$  and counting circle  $c \in \{1, \dots, w\}$ :

$$B'(j, c) = \sum_{i \in I'_j} V(j, c) - \sum_{S' \in S'(j)} V'(S', j, c).$$

- Total number of blank write-ins in election  $j \in \{1, \dots, t\}$ :

$$B'(j) = \sum_{c=1}^w B'(j, c) = \sum_{i \in I'_j} V(j) - \sum_{S' \in S'(j)} V'(S', j).$$

## 9.2. Protocol Description

The general structure of the protocol is not affected by the write-in extension, i.e., we still have three top-level protocol phases (pre-election, election, post-election), and each of them has the same three sub-phases. Therefore, the protocol overview from Table 7.1 and the parties involved in each phase remain exactly the same.

The main difference is the extended information flow. At certain protocol steps, some parties need to provide or compute additional information and include it in the messages sent to the bulletin board or to other parties. Table 9.2 summarizes the changes to the general information flow and Table 9.3 gives an overview of the additional (or modified) computations. The protocol diagrams from Chapter 7 need to be updated accordingly (which should be straightforward based on the information from Tables 9.2 and 9.3).

Protocol	Sending Party	Receiving Party	Old Message	New Message
7.1	Administrator	Bulletin board	$U, \mathbf{d}, \mathbf{w}, \mathbf{c}, \mathbf{n}, \mathbf{k}, \mathbf{u}, \mathbf{E}$	$U, \mathbf{d}, \mathbf{w}, \mathbf{c}, \mathbf{n}, \mathbf{k}, \mathbf{u}, \mathbf{E}, Z, \mathbf{v}$
7.3	Bulletin board	Authority $j$		$Z, \mathbf{v}$
	Authority $j$	Bulletin board	$pk_j, \pi_j$	$pk_j, \mathbf{pk}'_j, \pi_j$
	Bulletin board	Authority $j$	$\mathbf{pk}, \pi$	$\mathbf{pk}, \mathbf{PK}', \pi$
7.4	Bulletin board	Voting client	$U, \mathbf{d}, \mathbf{w}, \mathbf{c}, \mathbf{n}, \mathbf{k}, \mathbf{E}$	$U, \mathbf{d}, \mathbf{w}, \mathbf{c}, \mathbf{n}, \mathbf{k}, \mathbf{E}, Z, \mathbf{v}$
	Voter	Voting client	$X_v, \mathbf{s}$	$X_v, \mathbf{s}, \mathbf{s}'$
7.5	Bulletin board	Voting client	$\mathbf{pk}, \pi$	$\mathbf{pk}, \mathbf{PK}', \pi$
7.8	Authority $j$	Bulletin board	$\mathbf{c}_j, \pi'_j$	$\mathbf{c}_j, \mathbf{C}'_j, \pi'_j$
7.9	Bulletin board	Administrator	$\mathbf{pk}, \pi, \tilde{\mathbf{e}}_s, \mathbf{C}, \pi'$	$\mathbf{pk}, \mathbf{PK}', \pi, \tilde{\mathbf{e}}_s, \mathbf{C}, \mathbf{C}', \pi'$
	Administrator	Bulletin board		$\mathbf{S}', \mathbf{T}'$

Table 9.2.: Changes to the information flow in the extended protocol.

Note that the extended protocol can also be used when no write-ins are allowed at all. In this case, the election administrator defines  $Z = \emptyset$  and therefore  $\mathbf{v} = (0, \dots, 0)$ . This implies  $z'_i = 0$  for all voters  $i \in \{1, \dots, N_E\}$  and therefore  $z_{\max} = 0$ . In the information computed and exchanged during the extended protocol, this leads to empty vectors  $\mathbf{pk}'_j, \mathbf{s}'$ , and  $\tilde{\mathbf{r}}'_j$ , and empty matrices  $\mathbf{PK}', \mathbf{C}'_j, \mathbf{C}', \mathbf{M}', \mathbf{S}'$ , and  $\mathbf{T}'$ . Empty vectors and empty matrices also arise internally in some other values, for example in each augmented encryption or in the

proofs  $\pi_j$ ,  $\tilde{\pi}_j$ , and  $\pi'_j$ . The protocol and the algorithms are designed to deal with such empty vectors and matrices appropriately as special cases. The same holds from a performance points of view. The necessary computational steps in the extended protocol degenerate into exactly the computational steps of the basic protocol when no write-ins are allowed.

Protocol	Party	Values	Values and Computations in Extended Protocol
7.3	Authority $j$	$(sk_j, pk_j)$	$(sk_j, pk_j, \mathbf{sk}'_j, \mathbf{pk}'_j) \leftarrow \text{GenKeyPairs}(\mathbf{k}, \mathbf{E}, Z)$
		$\pi_j$	$\pi_j \leftarrow \text{GenKeyPairProof}(sk_j, pk_j, \mathbf{sk}'_j, \mathbf{pk}'_j)$
	Bulletin board		$\mathbf{PK}' \leftarrow (\mathbf{pk}'_1, \dots, \mathbf{pk}'_s)$
	Authority $j$		$\text{CheckKeyPairProofs}(\pi, \mathbf{pk}, \mathbf{PK}')$
$pk$		$(pk, \mathbf{pk}') \leftarrow \text{GetEncryptionKeys}(\mathbf{pk}, \mathbf{PK}')$	
7.4	Voting client	$P_v$	$P_v \leftarrow \text{GetVotingPage}(v, \mathbf{d}, \mathbf{w}, \mathbf{c}, \mathbf{n}, \mathbf{k}, \mathbf{E}, Z, \mathbf{v})$
	Voter		$\mathbf{s}' \leftarrow (S'_1, \dots, S'_{z'_v})$
7.5	Voting client		$\text{CheckKeyPairProofs}(\pi, \mathbf{pk}, \mathbf{PK}')$
		$pk$	$(pk, \mathbf{pk}') \leftarrow \text{GetEncryptionKeys}(\mathbf{pk}, \mathbf{PK}')$
		$(\alpha, \mathbf{r})$	$(\alpha, \mathbf{r}) \leftarrow \text{GenBallot}(v, X, \mathbf{s}, \mathbf{s}', pk, \mathbf{pk}', \mathbf{n}, \mathbf{k}, \mathbf{E}, Z, \mathbf{v})$
	Authority $j$		$\text{CheckBallot}(v, \alpha, pk, \mathbf{pk}', \mathbf{n}, \mathbf{k}, \mathbf{E}, Z, \mathbf{v}, \hat{\mathbf{x}}, B)$
7.7	Authority 1	$(\tilde{\mathbf{e}}_0, \mathbf{U})$	$(\tilde{\mathbf{e}}_0, \mathbf{U}) \leftarrow \text{GetEncryptions}(B_1, C_1, \mathbf{n}, \mathbf{k}, \mathbf{E}, \mathbf{u}, \mathbf{w}, Z)$
	Authority $j$	$(\tilde{\mathbf{e}}_j, \tilde{\mathbf{r}}_j, \psi_j)$	$(\tilde{\mathbf{e}}_j, \tilde{\mathbf{r}}_j, \tilde{\mathbf{r}}'_j, \psi_j) \leftarrow \text{GenShuffle}(\tilde{\mathbf{e}}_{j-1}, pk, \mathbf{pk}')$
		$\tilde{\pi}_j$	$\tilde{\pi}_j \leftarrow \text{GenShuffleProof}(\tilde{\mathbf{e}}_{j-1}, \tilde{\mathbf{e}}_j, \tilde{\mathbf{r}}_j, \tilde{\mathbf{r}}'_j, \psi_j, pk, \mathbf{pk}')$
7.8	Authority $j$	$(\tilde{\mathbf{e}}_0, \mathbf{U}')$	$(\tilde{\mathbf{e}}_0, \mathbf{U}') \leftarrow \text{GetEncryptions}(B_j, C_j, \mathbf{n}, \mathbf{k}, \mathbf{E}, \mathbf{u}, \mathbf{w}, Z)$
			$\text{CheckShuffleProofs}(\tilde{\pi}, \tilde{\mathbf{e}}_0, \tilde{\mathbf{E}}, pk, \mathbf{pk}', j)$
		$\mathbf{c}_j$	$(\mathbf{c}_j, \mathbf{C}'_j) \leftarrow \text{GetPartialDecryptions}(\tilde{\mathbf{e}}_s, sk_j, \mathbf{sk}'_j)$
		$\pi'_j$	$\pi'_j \leftarrow \text{GenDecryptionProof}(sk_j, pk_j, \mathbf{sk}'_j, \mathbf{pk}'_j, \tilde{\mathbf{e}}_s, \mathbf{c}_j, \mathbf{C}'_j)$
	Bulletin board		$\mathbf{C}' \leftarrow (\mathbf{C}'_1, \dots, \mathbf{C}'_s)$
7.9	Administrator		$\text{CheckKeyPairProofs}(\pi, \mathbf{pk}, \mathbf{PK}')$
			$\text{CheckDecryptionProofs}(\pi', \mathbf{pk}, \mathbf{PK}', \tilde{\mathbf{e}}_s, \mathbf{C}, \mathbf{C}')$
		$\mathbf{m}$	$(\mathbf{m}, \mathbf{M}') \leftarrow \text{GetDecryptions}(\tilde{\mathbf{e}}_s, \mathbf{C}, \mathbf{C}')$
			$(\mathbf{S}', \mathbf{T}') \leftarrow \text{GetWritelns}(\mathbf{M}', \mathbf{V}, \mathbf{n}, Z)$

Table 9.3.: Modified and additional computations in the extended protocol.

### 9.3. Pseudo-Code Algorithms

In this section, we give all the algorithmic details of the extended protocol that supports write-ins. We give updates of some algorithms from Chapter 8 to reflect the changes listed in Table 9.3. Some of them require calls to additional sub-algorithms for dealing with the particularities of processing the write-ins. The section is structured according to the three phases of the protocol. At the beginning of corresponding subsections, we give an overview

of all algorithms and sub-algorithms presented. The overview also links the algorithms of the extended protocol to their counterparts in the basic protocol. If the extended protocol is implemented on top of an existing implementation of the basic protocol, then these algorithms need to be adjusted accordingly.

### 9.3.1. General Algorithms

We propose two new general algorithms for encoding pairs of strings into elements of the group  $\mathbb{G}_q$  and vice versa. They implement the injective mapping from Section 9.1.2.1, which consists of three nested encoding steps.

```

Algorithm: GetEncodedStrings( $S, A, \ell, c$ )
Input: Strings  $S = (S_1, S_2) \in A^{\{0, \dots, \ell\}} \times A^{\{0, \dots, \ell\}}$ 
           Alphabet  $A, |A| \geq 2$ 
           Maximal string length  $\ell \geq 0, (|A| + 1)^{2\ell} < q$ 
           Padding symbol  $c \notin A$ 
while  $|S_1| < \ell$  do
   $S_1 \leftarrow \langle c \rangle \| S_1$ 
while  $|S_2| < \ell$  do
   $S_2 \leftarrow \langle c \rangle \| S_2$ 
 $x \leftarrow \text{ToInteger}(S_1 \| S_2, A \cup \{c\})$  //  $x \in \mathbb{Z}_q$ , see Alg. 4.7
 $y \leftarrow (x + 1)^2 \bmod q$ 
return  $y$  //  $y \in \mathbb{G}_q$ 

```

Algorithm 9.1: Encodes a pair of strings  $S$  from an alphabet  $A$  into a group element  $y \in \mathbb{G}_q$ .

```

Algorithm: GetDecodedStrings( $y, A, \ell, c$ )
Input: Group element  $y \in \mathbb{G}_q$ 
          Alphabet  $A, |A| \geq 2$ 
          Maximal string length  $\ell \geq 0, (|A| + 1)^{2\ell} < q$ 
          Padding symbol  $c \notin A$ 
 $x \leftarrow y^{\frac{q+1}{2}} \bmod p$ 
 $x \leftarrow \min(x, p - x) - 1$  //  $x \in \mathbb{Z}_q$ 
 $S \leftarrow \text{ToString}(x, 2\ell, A \cup \{c\})$  //  $S \in (A \cup \{c\})^{2\ell}$ , see Alg. 4.6
 $S_1 \leftarrow \text{Truncate}(S, \ell), S_2 \leftarrow \text{Skip}(S, \ell)$ 
while  $|S_1| > 0$  and  $S_1[0] = c$  do
   $S_1 \leftarrow \text{Skip}(S_1, 1)$ 
while  $|S_2| > 0$  and  $S_2[0] = c$  do
   $S_2 \leftarrow \text{Skip}(S_2, 1)$ 
 $S \leftarrow (S_1, S_2)$ 
return  $S$  //  $S \in A^{\{0, \dots, \ell\}} \times A^{\{0, \dots, \ell\}}$ 

```

Algorithm 9.2: Decodes a given group element  $y \in \mathbb{G}_q$  into a pair of strings  $S = (S_1, S_2)$  of length  $|S_i| \leq \ell$ .

### 9.3.2. Pre-Election Phase

In the pre-election phase, the main extension to the basic protocol is the computation of additional key pairs. As discussed in Section 9.1.2.1, we use the multi-recipient ElGamal encryption scheme to encrypt the write-ins. The maximal number of write-ins is determined by the value  $z_{\max}$ , which can be derived from  $\mathbf{k}$ ,  $\mathbf{E}$ , and  $Z$ . At the end of the key generation process,  $z_{\max}$  many additional public keys  $\mathbf{pk}'$  are known to each election authority, and each of them holds share  $\mathbf{s}'_j$  of corresponding private keys. Moving from a single key to  $z_{\max} + 1$  keys also means to increase the proofs  $\pi_j$  accordingly. Clearly, this affects both the generation and the verification of the proofs. The full set of new algorithms for dealing with this particular issue is depicted in Table 9.4.

Nr.	Algorithm	Called by	Protocol
8.18 $\Rightarrow$ 9.3	GenKeyPairs( $\mathbf{k}$ , $\mathbf{E}$ , $Z$ )	Election authority	7.3
8.19 $\Rightarrow$ 9.4	GenKeyPairProof( $sk$ , $pk$ , $\mathbf{sk}'$ , $\mathbf{pk}'$ )	Election authority	
8.20 $\Rightarrow$ 9.5	CheckKeyPairProofs( $\pi$ , $\mathbf{pk}$ , $\mathbf{PK}'$ )	Election authority	
8.21 $\Rightarrow$ 9.6	$\hookrightarrow$ CheckKeyPairProof( $\pi$ , $pk$ , $\mathbf{pk}'$ )		
8.22 $\Rightarrow$ 9.7	GetEncryptionKeys( $\mathbf{pk}$ , $\mathbf{PK}'$ )	Election authority	

Table 9.4.: Overview of pre-election phase algorithms used to implement write-ins.

<p><b>Algorithm:</b> GenKeyPairs(<math>\mathbf{k}</math>, <math>\mathbf{E}</math>, <math>Z</math>)</p> <p><b>Input:</b> Number of selections <math>\mathbf{k} = (k_1, \dots, k_t)</math>, <math>0 &lt; k_j</math>  Eligibility matrix <math>\mathbf{E} = (e_{ij}) \in \mathbb{B}^{N_E \times t}</math>  Indices of write-in elections <math>Z \subseteq \{1, \dots, t\}</math></p> <p><math>sk \in_R \mathbb{Z}_q</math>, <math>pk \leftarrow g^{sk} \bmod p</math></p> <p><math>z_{\max} \leftarrow \max_{i=1}^{N_E} \sum_{j \in Z} e_{ij} k_j</math></p> <p><b>for</b> <math>i = 1, \dots, z_{\max}</math> <b>do</b></p> <p>  <math>sk'_i \in_R \mathbb{Z}_q</math>, <math>pk'_i \leftarrow g^{sk'_i} \bmod p</math></p> <p><math>\mathbf{sk}' \leftarrow (sk'_1, \dots, sk'_{z_{\max}})</math>, <math>\mathbf{pk}' \leftarrow (pk'_1, \dots, pk'_{z_{\max}})</math></p> <p><b>return</b> (<math>sk</math>, <math>pk</math>, <math>\mathbf{sk}'</math>, <math>\mathbf{pk}'</math>) <span style="float: right;">// <math>sk \in \mathbb{Z}_q</math>, <math>pk \in \mathbb{G}_q</math>, <math>\mathbf{sk}' \in \mathbb{Z}_q^{z_{\max}}</math>, <math>\mathbf{pk}' \in \mathbb{G}_q^{z_{\max}}</math></span></p>
---

Algorithm 9.3: Generates the necessary amount of ElGamal key pairs or shares of such key pairs. This algorithm is an extension of Alg. 8.18 from Section 8.2.

**Algorithm:** GenKeyPairProof( $sk, pk, \mathbf{sk}', \mathbf{pk}'$ )

**Input:** Decryption key  $sk \in \mathbb{Z}_q$

Encryption key  $pk \in \mathbb{G}_q$

Write-in decryption keys  $\mathbf{sk}' = (sk'_1, \dots, sk'_z) \in \mathbb{Z}_q^z$

Write-in encryption keys  $\mathbf{pk}' \in \mathbb{Z}_q^z$

$\omega \in_R \mathbb{Z}_q$

$t \leftarrow g^\omega \bmod p$

**for**  $i = 1, \dots, z$  **do**

$\omega_i \in_R \mathbb{Z}_q$   
     $t_i \leftarrow g^{\omega_i} \bmod p$

$\mathbf{t} = (t_1, \dots, t_z)$

$c \leftarrow \text{GetNIZKPChallenge}((pk, \mathbf{pk}'), (t, \mathbf{t}), \tau)$

// see Alg. 8.4

$s \leftarrow \omega - c \cdot sk \bmod q$

**for**  $i = 1, \dots, z$  **do**

$s_i \leftarrow \omega_i - c \cdot sk'_i \bmod q$

$\mathbf{s} = (s_1, \dots, s_z)$

$\pi \leftarrow (t, s, \mathbf{t}, \mathbf{s})$

**return**  $\pi$

//  $\pi \in \mathbb{G}_q \times \mathbb{Z}_q \times \mathbb{G}_q^z \times \mathbb{Z}_q^z$

Algorithm 9.4: Generates a proof of knowing the decryption keys. For the proof verification, see Alg. 9.6. This algorithm is an extension of Alg. 8.19 from Section 8.2.

**Algorithm:** CheckKeyPairProofs( $\pi, \mathbf{pk}, \mathbf{PK}'$ )

**Input:** Key pair proofs  $\pi = (\pi_1, \dots, \pi_s) \in (\mathbb{G}_q \times \mathbb{Z}_q \times \mathbb{G}_q^z \times \mathbb{Z}_q^z)^s$

Encryption key shares  $\mathbf{pk} = (pk_1, \dots, pk_s) \in \mathbb{G}_q^s$

Write-in encryption key shares  $\mathbf{PK}' \in \mathbb{G}_q^{z \times s}$

**for**  $j = 1, \dots, s$  **do**

$\mathbf{pk}'_j \leftarrow \text{GetRow}(\mathbf{PK}', j)$   
    **if**  $\neg \text{CheckKeyPairProof}(\pi_j, pk_j, \mathbf{pk}'_j)$  **then**  
        **return** *false*

// see Alg. 9.6

**return** *true*

Algorithm 9.5: Checks if all  $s$  key pair proofs generated by the authorities are correct. This algorithm is an extension of Alg. 8.20 from Section 8.2.

**Algorithm:** CheckKeyPairProof( $\pi, pk, \mathbf{pk}'$ )

**Input:** Key pair proof  $\pi = (t, s, \mathbf{t}, (s_1, \dots, s_z)) \in \mathbb{G}_q \times \mathbb{Z}_q \times \mathbb{G}_q^z \times \mathbb{Z}_q^z$   
Encryption key  $pk \in \mathbb{G}_q$   
Write-in encryption keys  $\mathbf{pk}' = (pk'_1, \dots, pk'_z) \in \mathbb{G}_q^z$

$c \leftarrow \text{GetNIZKPChallenge}((pk, \mathbf{pk}'), (t, \mathbf{t}), \tau)$  // see Alg. 8.4

$t' \leftarrow pk^c \cdot g^s \bmod p$

**for**  $j = 1, \dots, z$  **do**

$t'_j \leftarrow (pk'_j)^c \cdot g^{s_j} \bmod p$

$\mathbf{t}' \leftarrow (t'_1, \dots, t'_z)$

**return**  $(t = t') \wedge (\mathbf{t} = \mathbf{t}')$

Algorithm 9.6: Checks the correctness of a key pair proof  $\pi$  generated by Alg. 9.4. This algorithm is an extension of Alg. 8.21 from Section 8.2

**Algorithm:** GetEncryptionKeys( $\mathbf{pk}, \mathbf{PK}'$ )

**Input:** Encryption key shares  $\mathbf{pk} = (pk_1, \dots, pk_s) \in \mathbb{G}_q^s$   
Write-in encryption key shares  $\mathbf{PK}' = (pk'_{ij}) \in \mathbb{G}_q^{z \times s}$

$pk \leftarrow \prod_{j=1}^s pk_j \bmod p$

**for**  $i = 1, \dots, z$  **do**

$pk'_i \leftarrow \prod_{j=1}^s pk'_{ij} \bmod p$

$\mathbf{pk}' \leftarrow (pk'_1, \dots, pk'_z)$

**return**  $(pk, \mathbf{pk}')$  //  $pk \in \mathbb{G}_q, \mathbf{pk}' \in \mathbb{G}_q^z$

Algorithm 9.7: Computes public encryption keys from given shares. This algorithm is an extension of Alg. 8.22 from Section 8.2

### 9.3.3. Election Phase

In the election phase, the main extension compared to the basic protocol deals with the encryption of the chosen write-ins  $\mathbf{s}'$ . For this, the two main algorithms **GenBallot** and **CheckBallot** obtain some additional arguments, for example the write-in public keys  $\mathbf{pk}'$  and the additional election parameters  $Z$  and  $\mathbf{v}$ . From a technical point of view, the most complex new algorithms deal with the generation and verification of the additional zero-knowledge proof  $\pi'$ , which is added to the ballot  $\alpha$  along with the multi-recipient ElGamal encryption  $e'$ . Corresponding algorithms **GenWriteInProof** and **CheckWriteInProof** implement the method described in Section 9.1.2.2. The full set of modified and new algorithms of the election phase is depicted in Table 9.5.

Nr.	Algorithm	Called by	Protocol
8.23 $\Rightarrow$ 9.8	<b>GetVotingPage</b> ( $v, \mathbf{d}, \mathbf{w}, \mathbf{c}, \mathbf{n}, \mathbf{k}, \mathbf{E}, Z$ )	Voting client	7.4
8.24 $\Rightarrow$ 9.9	<b>GenBallot</b> ( $v, X, \mathbf{s}, \mathbf{s}', pk, \mathbf{pk}', \mathbf{n}, \mathbf{k}, \mathbf{E}, Z, \mathbf{v}$ )	Voting client	7.5
8.25	$\hookrightarrow$ <b>GetEncodedSelections</b> ( $\mathbf{s}, \mathbf{p}$ )		
8.26	$\hookrightarrow$ <b>GenQuery</b> ( $\mathbf{m}, pk$ )		
8.27	$\hookrightarrow$ <b>GenBallotProof</b> ( $x, m, r, \hat{x}, \mathbf{a}, pk$ )		
9.10	$\hookrightarrow$ <b>GetEncodedWriteIns</b> ( $\mathbf{s}$ )		
9.1	$\hookrightarrow$ <b>GetEncodedStrings</b> ( $S, A, \ell, c$ )		
9.11	$\hookrightarrow$ <b>GenWriteInEncryption</b> ( $\mathbf{pk}, \mathbf{s}$ )		
9.12	$\hookrightarrow$ <b>GetWriteInIndices</b> ( $v, \mathbf{n}, \mathbf{k}, \mathbf{E}, Z, \mathbf{v}$ )		
9.13	$\hookrightarrow$ <b>GenWriteInProof</b> ( $pk, \mathbf{m}, \mathbf{e}, \mathbf{r}, \mathbf{pk}', \mathbf{m}', e', r', \mathbf{p}, \mathbf{k}$ )		
9.1	$\hookrightarrow$ <b>GetEncodedStrings</b> ( $S, A, \ell, c$ )		
9.14	$\hookrightarrow$ <b>GenCNFProof</b> ( $\mathbf{Y}, \mathbf{r}, \mathbf{w}$ )		
8.28 $\Rightarrow$ 9.15	<b>CheckBallot</b> ( $v, \alpha, pk, \mathbf{pk}', \mathbf{n}, \mathbf{k}, \mathbf{E}, Z, \mathbf{v}, \hat{\mathbf{x}}, B$ )	Election authority	
8.29	$\hookrightarrow$ <b>HasBallot</b> ( $v, B$ )		
8.30	$\hookrightarrow$ <b>CheckBallotProof</b> ( $\pi, \hat{x}, \mathbf{a}, pk$ )		
9.12	$\hookrightarrow$ <b>GetWriteInIndices</b> ( $v, \mathbf{n}, \mathbf{k}, \mathbf{E}, Z, \mathbf{v}$ )		
9.16	$\hookrightarrow$ <b>CheckWriteInProof</b> ( $\pi, pk, \mathbf{e}, \mathbf{pk}', e', \mathbf{p}, \mathbf{k}$ )		
9.1	$\hookrightarrow$ <b>GetEncodedStrings</b> ( $S, A, \ell, c$ )		
9.17	$\hookrightarrow$ <b>CheckCNFProof</b> ( $\pi, \mathbf{Y}$ )		

Table 9.5.: Overview of election phase algorithms used to implement write-ins.

```

Algorithm: GetVotingPage( $v, \mathbf{d}, \mathbf{w}, \mathbf{c}, \mathbf{n}, \mathbf{k}, \mathbf{E}, Z$ )
Input: Voter index  $v \in \{1, \dots, N_E\}$ 
          Voter descriptions  $\mathbf{d} = (D_1, \dots, D_{N_E}), D_i \in A_{\text{ucs}}^*$ 
          Counting circles  $\mathbf{w} = (w_1, \dots, w_{N_E}) \in \mathbb{N}^{N_E}$ 
          Candidate descriptions  $\mathbf{c} = (C_1, \dots, C_n), C_i \in A_{\text{ucs}}^*$ 
          Number of candidates  $\mathbf{n} = (n_1, \dots, n_t), n_j \geq 2, n = \sum_{j=1}^t n_j$ 
          Number of selections  $\mathbf{k} = (k_1, \dots, k_t), 0 < k_j < n_j$ 
          Eligibility matrix  $\mathbf{E} = (e_{ij}) \in \mathbb{B}^{N_E \times t}$ 
          Indices of write-in elections  $Z \subseteq \{1, \dots, t\}$ 
 $P \leftarrow \dots$  // compose string to be displayed to the voter
return  $P$  //  $P \in A_{\text{ucs}}^*$ 

```

Algorithm 9.8: Computes a string  $P \in A_{\text{ucs}}^*$ , which represents the voting page displayed to voter  $v$ . This algorithm is an extension of Alg. 8.23 from Section 8.3 with an additional parameter  $Z$ . The information from  $Z$  is important to let the voter know about the elections that support write-ins.

**Algorithm:** GenBallot( $v, X, \mathbf{s}, \mathbf{s}', pk, \mathbf{pk}', \mathbf{n}, \mathbf{k}, \mathbf{E}, Z, \mathbf{v}$ )

**Input:** Voter index  $v \in \{1, \dots, N_E\}$

Voting code  $X \in A_X^{\ell_X}$

Selection  $\mathbf{s} = (s_1, \dots, s_k)$ ,  $1 \leq s_1 < \dots < s_k \leq n$ ,  $k = \sum_{j=1}^t e_{vj} k_j$

Write-ins  $\mathbf{s}' \in (A_W^{\{0, \dots, \ell_W\}} \times A_W^{\{0, \dots, \ell_W\}})^z$ ,  $z = \sum_{j \in Z} e_{vj} k_j$

Encryption key  $pk \in \mathbb{G}_q$

Write-in encryption keys  $\mathbf{pk}' \in \mathbb{G}_q^{z_{\max}}$

Number of candidates  $\mathbf{n} = (n_1, \dots, n_t)$ ,  $n_j \geq 2$ ,  $n = \sum_{j=1}^t n_j$

Number of selections  $\mathbf{k} = (k_1, \dots, k_t)$ ,  $0 < k_j < n_j$

Eligibility matrix  $\mathbf{E} = (e_{ij}) \in \mathbb{B}^{N_E \times t}$

Indices of write-in elections  $Z \subseteq \{1, \dots, t\}$ ,  $z_{\max} = \max_{i=1}^{N_E} \sum_{j \in Z} e_{ij} k_j$

Write-in candidates  $\mathbf{v} \in \mathbb{B}^n$

$x \leftarrow \text{ToInteger}(X)$ ,  $\hat{x} \leftarrow \hat{g}^x \text{ mod } \hat{p}$  // see Alg. 4.7

$\mathbf{p} \leftarrow \text{GetPrimes}(n)$  // see Alg. 8.1

$\mathbf{m} \leftarrow \text{GetEncodedSelections}(\mathbf{s}, \mathbf{p})$  //  $\mathbf{m} = (m_1, \dots, m_k)$ , see Alg. 8.25

$m \leftarrow \prod_{j=1}^k m_j$

**if**  $m \geq p$  **then**

**return**  $\perp$  //  $\mathbf{s}$  and  $\mathbf{n}$  are incompatible with  $p$

$(\mathbf{a}, \mathbf{r}) \leftarrow \text{GenQuery}(\mathbf{m}, pk)$  //  $\mathbf{a} = (a_1, \dots, a_k)$ ,  $\mathbf{r} = (r_1, \dots, r_k)$ , see Alg. 8.26

$r \leftarrow \sum_{j=1}^k r_j \text{ mod } q$

$\pi \leftarrow \text{GenBallotProof}(x, m, r, \hat{x}, \mathbf{a}, pk)$  // see Alg. 8.27

$\mathbf{pk}' \leftarrow \mathbf{pk}'_{\{1, \dots, z\}}$

$\mathbf{m}' \leftarrow \text{GetEncodedWritelns}(\mathbf{s}')$  // see Alg. 9.10

$(e', r') \leftarrow \text{GenWriteInEncryption}(\mathbf{pk}', \mathbf{m}')$  // see Alg. 9.11

$(I, J, L) \leftarrow \text{GetWriteInIndices}(v, \mathbf{n}, \mathbf{k}, \mathbf{E}, Z, \mathbf{v})$  // see Alg. 9.12

$\pi' \leftarrow \text{GenWriteInProof}(pk, \mathbf{m}_I, \mathbf{a}_I, \mathbf{r}_I, \mathbf{pk}', \mathbf{m}', e', r', \mathbf{p}_J, \mathbf{k}_L)$  // see Alg. 9.13

$\alpha \leftarrow (\hat{x}, \mathbf{a}, \pi, e', \pi')$

**return**  $(\alpha, \mathbf{r})$  //  $\alpha \in \mathbb{Z}_{\hat{q}} \times (\mathbb{G}_q^2)^k \times ((\mathbb{G}_{\hat{q}} \times \mathbb{G}_q \times \mathbb{G}_q) \times (\mathbb{Z}_{\hat{q}} \times \mathbb{G}_q \times \mathbb{Z}_{\hat{q}})) \times (\mathbb{G}_q^z \times \mathbb{G}_q)$   
//  $\times ((\mathbb{G}_q^2 \cup \{\emptyset\})^{z \times (z+1)} \times (\mathbb{Z}_{2^{\tau}} \cup \{\emptyset\})^{z \times (z+1)} \times (\mathbb{Z}_q \cup \{\emptyset\})^{z \times (z+1)})$ ,  $\mathbf{r} \in \mathbb{Z}_q^k$

Algorithm 9.9: Generates a ballot based on the selection of candidates  $\mathbf{s}$ , the write-ins  $\mathbf{s}'$ , and the voting code  $X$ . This algorithm is an extension of Alg. 8.24 with additional code for generating the multi-recipient encryption  $e'$  and the write-in proof  $\pi'$ .

**Algorithm:** GetEncodedWritelns( $\mathbf{s}$ )

**Input:** Write-ins  $\mathbf{s} = (S_1, \dots, S_z) \in (A_W^{\{0, \dots, \ell_W\}} \times A_W^{\{0, \dots, \ell_W\}})^z$

**for**  $i = 1, \dots, z$  **do**

$m_i \leftarrow \text{GetEncodedStrings}(S_i, A_W, \ell_W, c_W)$  // see Alg. 9.1

$\mathbf{m} \leftarrow (m_1, \dots, m_z)$

**return**  $\mathbf{m}$  //  $\mathbf{m} \in \mathbb{G}_q^z$

Algorithm 9.10: Encodes the given write-ins as elements of  $\mathbb{G}_q$ .

**Algorithm:** GenWriteInEncryption( $\mathbf{pk}, \mathbf{m}$ )

**Input:** Write-in encryption keys  $\mathbf{pk} = \{pk_1, \dots, pk_z\} \in \mathbb{G}_q^z$   
 Encoded write-ins  $\mathbf{m} = \{m_1, \dots, m_z\} \in \mathbb{G}_q^z$

$r \leftarrow_R \mathbb{Z}_q$

**for**  $i = 1, \dots, z$  **do**

$a_i \leftarrow m_i \cdot pk_i^r \bmod p$

$\mathbf{a} \leftarrow (a_1, \dots, a_z), b \leftarrow g^r \bmod p$

$e \leftarrow (\mathbf{a}, b)$

**return**  $(e, r)$

//  $\mathbf{e} \in \mathbb{G}_q^z \times \mathbb{G}_q, r \in \mathbb{Z}_q$

Algorithm 9.11: Creates a multi-recipient ElGamal encryption from a given list  $\mathbf{m}$  of encoded write-ins and public keys  $\mathbf{pk}$ .

**Algorithm:** GetWriteInIndices( $v, \mathbf{n}, \mathbf{k}, \mathbf{E}, Z, \mathbf{v}$ )

**Input:** Voter index  $v \in \{1, \dots, N_E\}$

Number of candidates  $\mathbf{n} = (n_1, \dots, n_t), n_j \geq 2, n = \sum_{j=1}^t n_j$

Number of selections  $\mathbf{k} = (k_1, \dots, k_t), 0 < k_j < n_j, k = \sum_{i=1}^t e_{vi} k_i$

Eligibility matrix  $\mathbf{E} = (e_{ij}) \in \mathbb{B}^{N_E \times t}$

Indices of write-in elections  $Z \subseteq \{1, \dots, t\}$

Write-in candidates  $\mathbf{v} = (v_1, \dots, v_n) \in \mathbb{B}^n$

$k' \leftarrow 0, n' \leftarrow 0$

$I \leftarrow \emptyset, J \leftarrow \emptyset, L \leftarrow \emptyset$

**for**  $l = 1, \dots, t$  **do**

**if**  $e_{vl} = 1$  **then**

**if**  $l \in Z$  **then**

**for**  $i = k' + 1, \dots, k' + k_l$  **do**

// loop for  $i = 1, \dots, k$

$I \leftarrow I \cup \{i\}$

**for**  $j = n' + 1, \dots, n' + n_l$  **do**

// loop for  $j = 1, \dots, n$

**if**  $v_j = 1$  **then**

$J \leftarrow J \cup \{j\}$

$L \leftarrow L \cup \{l\}$

$k' \leftarrow k' + k_l$

$n' \leftarrow n' + n_l$

**return**  $(I, J, L)$

//  $I \subseteq \{1, \dots, k\}, J \subseteq \{1, \dots, n\}, L \subseteq \{1, \dots, t\}$

Algorithm 9.12: Computes three different sets of indices, which are needed in Alg. 9.9 for selecting in some vectors the entries that are relevant for generating and verifying the write-in proof.

**Algorithm:** GenWriteInProof( $pk, \mathbf{m}, \mathbf{e}, \mathbf{r}, \mathbf{pk}', \mathbf{m}', e', r', \mathbf{p}, \mathbf{k}$ )

**Input:** Public key  $pk \in \mathbb{G}_q$

Encoded selections  $\mathbf{m} = (m_1, \dots, m_z) \in \mathbb{G}_q^z$

Encrypted selections  $\mathbf{e} = (e_1, \dots, e_z) \in (\mathbb{G}_q^2)^z$

Randomizations  $\mathbf{r} = (r_1, \dots, r_z) \in \mathbb{Z}_q^z$

Write-in encryption keys  $\mathbf{pk}' = (pk'_1, \dots, pk'_z) \in \mathbb{G}_q^z$

Encoded write-ins  $\mathbf{m}' = (m'_1, \dots, m'_z) \in \mathbb{G}_q^z$

Encrypted write-ins  $e' = ((a'_1, \dots, a'_z), b') \in \mathbb{G}_q^z \times \mathbb{G}_q$

Randomization  $r' \in \mathbb{Z}_q$

Encoded write-in candidates  $\mathbf{p} = (p_1, \dots, p_z) \in (\mathbb{G}_q \cap \mathbb{P})^z$

Number of selections  $\mathbf{k} = (k_1, \dots, k_t), k_i > 0, z = \sum_{i=1}^t k_i$

$m' \leftarrow \text{GetEncodedStrings}(\text{"", ""}, A_W, \ell_W, c_W)$

// see Alg. 9.1

$k' \leftarrow 0$

**for**  $l = 1, \dots, t$  **do**

**for**  $i = k' + 1, \dots, k' + k_l$  **do**

    // loop for  $i = 1, \dots, z$

$j_i \leftarrow \emptyset$

**for**  $j = 1, \dots, z + 1$  **do**

**if**  $j \in \{k' + 1, \dots, k' + k_l\}$  **then**

$y_{ij}^* \leftarrow (pk, p_j, e_i)$

**if**  $m_i = p_j$  **then**

$r_i^* \leftarrow r_i, j_i \leftarrow j$

**else if**  $j = z + 1$  **then**

$e'_i \leftarrow (a'_i, b')$

$y_{ij}^* \leftarrow (pk'_i, m', e'_i)$

**if**  $m'_i = m'$  **then**

$r_i^* \leftarrow r', j_i \leftarrow j$

**else**

$y_{ij}^* \leftarrow \emptyset$

**if**  $j_i = \emptyset$  **then**

**return**  $\perp$

        // invalid input

$k' \leftarrow k' + k_l$

$\mathbf{Y}^* \leftarrow (y_{ij}^*)_{z \times (z+1)}, \mathbf{r}^* \leftarrow (r_1^*, \dots, r_z^*), \mathbf{j} \leftarrow (j_1, \dots, j_z)$

$\pi \leftarrow \text{GenCNFProof}(\mathbf{Y}^*, \mathbf{r}^*, \mathbf{j})$

// see Alg. 9.14

**return**  $\pi \in (\mathbb{G}_q^2 \cup \{\emptyset\})^{z \times (z+1)} \times (\mathbb{Z}_{2^\tau} \cup \{\emptyset\})^{z \times (z+1)} \times (\mathbb{Z}_q \cup \{\emptyset\})^{z \times (z+1)}$

Algorithm 9.13: Generates a NIZKP, which proves that the write-in candidates and the write-ins have been chosen properly. It normalizes the given private and public values into the particular form of the CNF-proof presented in Section 9.1.2.2. Calling Alg. 9.14 as a sub-routine then generates the CNF-proof.

**Algorithm:** GenCNFProof( $\mathbf{Y}, \mathbf{r}, \mathbf{w}$ )

**Input:** Public inputs  $\mathbf{Y} = (y_{ij})_{n \times m}$ ,  $y_{ij} = \begin{cases} (pk_{ij}, m_{ij}, e_{ij}), & \text{if } y_{ij} \in \mathbb{G}_q \times \mathbb{G}_q \times \mathbb{G}_q^2 \\ \emptyset, & \text{otherwise} \end{cases}$

Known randomizations  $\mathbf{r} = (r_1, \dots, r_n) \in \mathbb{Z}_q^n$

Indices of known randomizations  $\mathbf{j} = (j_1, \dots, j_n) \in \{1, \dots, m\}^n$

**for**  $i = 1, \dots, n$  **do**

$c_i \leftarrow 0$

**for**  $j = 1, \dots, m$  **do**

**if**  $j = j_i$  **then**

**if**  $y_{ij} = \emptyset$  **then**

$\perp$  **return**  $\perp$

**else**

$\omega_i \in_R \mathbb{Z}_q$

$t_{ij} \leftarrow (pk_{ij}^{\omega_i} \bmod p, g^{\omega_i} \bmod p)$

**else**

**if**  $y_{ij} = \emptyset$  **then**

$t_{ij} \leftarrow \emptyset, c_{ij} \leftarrow \emptyset, s_{ij} \leftarrow \emptyset$

**else**

$c_{ij} \in_R \mathbb{Z}_{2^\tau}, s_{ij} \in_R \mathbb{Z}_q$

$t_{ij} \leftarrow (pk_{ij}^{s_{ij}} \cdot (\frac{a_{ij}}{m_{ij}})^{c_{ij}} \bmod p, g^{s_{ij}} \cdot b_{ij}^{c_{ij}} \bmod p)$

$c_i \leftarrow c_i + c_{ij} \bmod 2^\tau$

$\mathbf{T} \leftarrow (t_{ij})_{n \times m}$

$c \leftarrow \text{GetNIZKPChallenge}(\mathbf{Y}, \mathbf{T}, \tau)$

//  $c \in \mathbb{Z}_{2^\tau}$ , see Alg. 8.4

**for**  $i = 1, \dots, n$  **do**

$j \leftarrow j_i$

$c_{ij} \leftarrow c - c_i \bmod 2^\tau$

$s_{ij} \leftarrow \omega_i - c_{ij} \cdot r_i \bmod q$

$\mathbf{C} \leftarrow (c_{ij})_{n \times m}, \mathbf{S} \leftarrow (s_{ij})_{n \times m}$

$\pi \leftarrow (\mathbf{T}, \mathbf{C}, \mathbf{S})$

**return**  $\pi$

//  $\pi \in (\mathbb{G}_q^2 \cup \{\emptyset\})^{n \times m} \times (\mathbb{Z}_{2^\tau} \cup \{\emptyset\})^{n \times m} \times (\mathbb{Z}_q \cup \{\emptyset\})^{n \times m}$

Algorithm 9.14: Generates a CNF proof of knowing at least one randomization in each row of an  $n$ -by- $m$  matrix of ElGamal encryptions. Some values of the matrix may be set to an empty value  $\emptyset$ .

**Algorithm:** CheckBallot( $v, \alpha, pk, \mathbf{pk}', \mathbf{n}, \mathbf{k}, \mathbf{E}, Z, \mathbf{v}, \hat{\mathbf{x}}, B$ )

**Input:** Voter index  $v \in \{1, \dots, N_E\}$   
Ballot  $\alpha = (\hat{x}, \mathbf{a}, \pi, e', \pi')$ ,  $\hat{x} \in \mathbb{Z}_{\hat{q}}$ ,  $\mathbf{a} \in (\mathbb{G}_q^2)^k$ ,  $e' \in \mathbb{G}_q^z \times \mathbb{G}_q$   
Encryption key  $pk \in \mathbb{G}_q$   
Write-in encryption keys  $\mathbf{pk}' \in \mathbb{G}_q^{z_{\max}}$   
Number of candidates  $\mathbf{n} = (n_1, \dots, n_t)$ ,  $n_j \geq 2$ ,  $n = \sum_{j=1}^t n_j$   
Number of selections  $\mathbf{k} = (k_1, \dots, k_t)$ ,  $0 < k_j < n_j$   
Eligibility matrix  $\mathbf{E} = (e_{ij}) \in \mathbb{B}^{N_E \times t}$   
Indices of write-in elections  $Z \subseteq \{1, \dots, t\}$ ,  $z_{\max} = \max_{i=1}^{N_E} \sum_{j \in Z} e_{vj} k_j$   
Write-in candidates  $\mathbf{v} \in \mathbb{B}^n$   
Public voting credentials  $\hat{\mathbf{x}} = (\hat{x}_1, \dots, \hat{x}_{N_E}) \in \mathbb{G}_{\hat{q}}^{N_E}$   
Ballot list  $B = \langle (v_i, \alpha_i, z_i) \rangle_{i=0}^{N_E-1}$ ,  $v_i \in \{1, \dots, N_E\}$

$k' \leftarrow \sum_{j=1}^t e_{vj} k_j$ ,  $z' = \sum_{j \in Z} e_{vj} k_j$

**if** HasBallot( $v, B$ ) **or**  $\hat{x} \neq \hat{x}_v$  **or**  $k \neq k'$  **or**  $z \neq z'$  **then** // see Alg. 8.29  
  **return false**

**if**  $\neg$ CheckBallotProof( $\pi, \hat{x}, \mathbf{a}, pk$ ) **then** // see Alg. 8.30  
  **return false**

$\mathbf{p} \leftarrow$  GetPrimes( $n$ ) // see Alg. 8.1

$\mathbf{pk}' \leftarrow \mathbf{pk}'_{\{1, \dots, z\}}$

$(I, J, L) \leftarrow$  GetWriteInIndices( $v, \mathbf{n}, \mathbf{k}, \mathbf{E}, Z, \mathbf{v}$ ) // see Alg. 9.12

**if**  $\neg$ CheckWriteInProof( $\pi', pk, \mathbf{a}_I, \mathbf{pk}', e', \mathbf{p}_J, \mathbf{k}_L$ ) **then** // see Alg. 9.16  
  **return false**

**return true**

Algorithm 9.15: Checks if a ballot  $\alpha$  obtained from voter  $v$  is valid. This algorithm is an extension of Alg. 8.28 with an additional test for checking the validity of  $\pi'$ .

```

Algorithm: CheckWriteInProof( $\pi, pk, \mathbf{e}, \mathbf{pk}', e', \mathbf{p}, \mathbf{k}$ )
Input: Write-in proof  $\pi \in (\mathbb{G}_q^2 \cup \{\emptyset\})^{z \times (z+1)} \times (\mathbb{Z}_{2^\tau} \cup \{\emptyset\})^{z \times (z+1)} \times (\mathbb{Z}_q \cup \{\emptyset\})^{z \times (z+1)}$ 
    Encryption key  $pk \in \mathbb{G}_q$ 
    Encrypted selections  $\mathbf{e} = (e_1, \dots, e_z), e_i = (a_i, b_i) \in \mathbb{G}_q^2$ 
    Write-in encryption keys  $\mathbf{pk}' = (pk'_1, \dots, pk'_z) \in \mathbb{G}_q^z$ 
    Encrypted write-ins  $e' = ((a'_1, \dots, a'_z), b') \in \mathbb{G}_q^z \times \mathbb{G}_q$ 
    Encoded write-in candidates  $\mathbf{p} = (p_1, \dots, p_z) \in (\mathbb{G}_q \cap \mathbb{P})^z$ 
    Number of selections  $\mathbf{k} = (k_1, \dots, k_t), k_i > 0, z = \sum_{i=1}^t k_i$ 
 $m' \leftarrow \text{GetEncodedStrings}(\text{"", ""}, A_W, \ell_W, c_W)$  // see Alg. 9.1
 $k' \leftarrow 0$ 
for  $l = 1, \dots, t$  do
    for  $i = k' + 1, \dots, k' + k_l$  do // loop for  $i = 1, \dots, z$ 
        for  $j = 1, \dots, z + 1$  do
            if  $j \in \{k' + 1, \dots, k' + k_l\}$  then
                 $y_{ij} \leftarrow (pk, p_j, e_i)$ 
            else if  $j = z + 1$  then
                 $e'_i \leftarrow (a'_i, b')$ 
                 $y_{ij} \leftarrow (pk'_i, m', e'_i)$ 
            else
                 $y_{ij} \leftarrow \emptyset$ 
         $k' \leftarrow k' + k_l$ 
 $\mathbf{Y} \leftarrow (y_{ij})_{z \times (z+1)}$ 
 $b \leftarrow \text{CheckCNFProof}(\pi, \mathbf{Y})$  // see Alg. 9.17
return  $b$ 

```

Algorithm 9.16: Checks the correctness of a NIZKP  $\pi$  generated by Alg. 9.13. Essentially the same preparatory steps are conducted to normalize the input into the particular form of the CNF-proof of Section 9.1.2.2, which can then be verified by calling Alg. 9.17 as a sub-routine.

**Algorithm:** CheckCNFProof( $\pi, \mathbf{Y}$ )

**Input:** CNF proof  $\pi = (\mathbf{T}, \mathbf{C}, \mathbf{S})$ ,  $\mathbf{T} \in (\mathbb{G}_q^2 \cup \{\emptyset\})^{n \times m}$ ,  $\mathbf{C} = (c_{ij}) \in (\mathbb{Z}_{2^\tau} \cup \{\emptyset\})^{n \times m}$ ,  
 $\mathbf{S} = (s_{ij}) \in (\mathbb{Z}_q \cup \{\emptyset\})^{n \times m}$

Public values  $\mathbf{Y} = (y_{ij})_{n \times m}$ ,  $y_{ij} = \begin{cases} (pk_{ij}, m_{ij}, e_{ij}), & \text{if } y_{ij} \in \mathbb{G}_q \times \mathbb{G}_q \times \mathbb{G}_q^2 \\ \emptyset, & \text{otherwise} \end{cases}$

$c \leftarrow \text{GetNIZKPChallenge}(\mathbf{Y}, \mathbf{T}, \tau)$  //  $c \in \mathbb{Z}_{2^\tau}$ , see Alg. 8.4

**for**  $i = 1, \dots, n$  **do**

$c' \leftarrow 0$

**for**  $j = 1, \dots, m$  **do**

**if**  $y_{ij} \neq \emptyset$  **then**

**if**  $c_{ij} = \emptyset$  **or**  $s_{ij} = \emptyset$  **then**

└ **return false**

**else**

$t'_{ij} \leftarrow (pk_{ij}^{s_{ij}} \cdot (\frac{a_{ij}}{m_{ij}})^{c_{ij}} \bmod p, g^{s_{ij}} \cdot b_{ij}^{c_{ij}} \bmod p)$

$c' \leftarrow c' + c_{ij} \bmod 2^\tau$

**if**  $c \neq c'$  **then**

└ **return false**

$\mathbf{T}' \leftarrow (t'_{ij})_{n \times m}$

**return**  $(\mathbf{T} = \mathbf{T}')$

Algorithm 9.17: Checks the correctness of a NIZKP  $\pi$  generated by Alg. 9.14.

### 9.3.4. Post-Election Phase

Most protocol changes in the post-election phase are necessary to enable the processing of the augmented ElGamal encryptions  $e_i \in \mathbb{E}_z$  contained on the ballots  $\alpha_i$ . This affects the algorithm `GetEncryptions`, which is responsible for normalizing the size of the submitted augmented encryptions from  $z$  to the maximal number of write-ins  $z_{\max}$  (see explanations given at the beginning of Section 9.1.2.3). It also affects the shuffling algorithm `GenShuffle`, which performs the re-encryptions, and the shuffle proof algorithms `GenShuffleProof` and `CheckShuffleProof`, which have to be modified according to the discussion in Section 9.1.2.3. Similar modifications are necessary in the algorithms `GetPartialDecryptions` and `GetDecryptions`, which perform the (partial) decryption of the votes and the write-ins. Clearly, this also affects the algorithms `GenDecryptionProof` and `CheckDecryptionProof`, which generate and verify corresponding decryption proofs. A new algorithm `GetWriteIns` is added to decode and select the submitted write-ins from a bare matrix  $\mathbf{M}$  of decrypted plaintext write-ins.

Nr.	Algorithm	Called by	Protocol
8.48⇒9.19	<code>GenShuffle(e, pk, pk')</code>	Election authority	7.7
8.49	↳ <code>GenPermutation(N)</code>		
8.50⇒9.20	↳ <code>GenReEncryption(e, pk, pk')</code>		
8.51⇒9.21	<code>GenShuffleProof(e, ẽ, r̃, r̃', ψ, pk, pk')</code>	Election authority	
8.52	↳ <code>GenPermutationCommitment(ψ, h)</code>		
8.53	↳ <code>GenCommitmentChain(ū)</code>		
8.45⇒9.18	<code>GetEncryptions(B, C, n, k, E, u, w, Z)</code>	Election authority	7.7, 7.8
8.46	↳ <code>GetDefaultEligibilityMatrix(w, w, E)</code>		
8.47	↳ <code>GetDefaultCandidates(j, n, k, u)</code>		
8.40	↳ <code>HasConfirmation(v, C)</code>		
8.54⇒9.22	<code>CheckShuffleProofs(π̃, ẽ₀, Ẽ, pk, pk', j)</code>	Election authority	7.8
8.55⇒9.23	↳ <code>CheckShuffleProof(π̃, e, ẽ, pk, pk')</code>		
8.56⇒9.24	<code>GetPartialDecryptions(e, sk, sk')</code>	Election authority	
9.25	↳ <code>GetPartialDecryption(e, sk, sk')</code>		
8.57⇒9.26	<code>GenDecryptionProof(sk, pk, sk', pk', e, c, C')</code>	Election authority	
8.58⇒9.27	<code>CheckDecryptionProofs(π, pk, PK', e, C, C')</code>	Election administrator	7.9
8.59⇒9.28	↳ <code>CheckDecryptionProof(π, pk, pk', e, c, C')</code>		
8.60⇒9.29	<code>GetDecryptions(e, C, C')</code>	Election administrator	
9.30	<code>GetWriteIns(M, V, n, Z)</code>	Election administrator	
9.2	↳ <code>GetDecodedStrings(y, A, ℓ, c)</code>		

Table 9.6.: Overview of post-election phase algorithms used to implement write-ins.

```

Algorithm: GetEncryptions( $B, C, \mathbf{n}, \mathbf{k}, \mathbf{E}, \mathbf{u}, \mathbf{w}, Z$ )
Input: Ballot list  $B = \langle (v_i, \alpha_i, z_i) \rangle_{i=0}^{N_B-1}$ ,  $v_i \in \{1, \dots, N_E\}$ 
          Confirmation list  $C = \langle (v_i, \gamma_i) \rangle_{i=0}^{N_C-1}$ ,  $v_i \in \{1, \dots, N_E\}$ 
          Number of candidates  $\mathbf{n} = (n_1, \dots, n_t)$ ,  $n_j \geq 2$ ,  $n = \sum_{j=1}^t n_j$ 
          Number of selections  $\mathbf{k} = (k_1, \dots, k_t)$ ,  $0 < k_j < n_j$ 
          Eligibility matrix  $\mathbf{E} = (e_{ij}) \in \mathbb{B}^{N_E \times t}$ 
          Default candidates  $\mathbf{u} = \{u_1, \dots, u_n\} \in \mathbb{B}^n$ 
          Counting circles  $\mathbf{w} = (w_1, \dots, w_{N_E}) \in \mathbb{N}^{N_E}$ 
          Indices of write-in elections  $Z \subseteq \{1, \dots, t\}$ 
 $w \leftarrow \max_{i=1}^{N_E} w_i$ ,  $z_{\max} \leftarrow \max_{i=1}^{N_E} \sum_{j \in Z} e_{ij} k_j$ 
 $\mathbf{p} \leftarrow \text{GetPrimes}(n + w)$  //  $\mathbf{p} = (p_1, \dots, p_{n+w})$ , see Alg. 8.1
 $\mathbf{E}^* \leftarrow \text{GetDefaultEligibilityMatrix}(w, \mathbf{w}, \mathbf{E})$  //  $\mathbf{E}^* = (e_{cj}^*)_{w \times t}$ , see Alg. 8.46
for  $j = 1, \dots, t$  do
   $I_j \leftarrow \text{GetDefaultCandidates}(j, \mathbf{n}, \mathbf{k}, \mathbf{u})$  // see Alg. 8.47
 $\mathbf{U} \leftarrow (0)_{w \times n}$  //  $\mathbf{U} = (u_{ij})_{w \times n}$ ,  $u_{ij} = 0$ 
 $i \leftarrow 1$  // loop over  $i = 1, \dots, N_C$ 
foreach  $(v, \alpha, z) \in B$  do //  $\alpha = (\hat{x}, ((a_1, b_1), \dots, (a_k, b_k)), \pi, ((a'_1, \dots, a'_{z'}), b'), \pi')$ 
  if  $\text{HasConfirmation}(v, C)$  then // see Alg. 8.40
     $c \leftarrow w_v$ 
     $a \leftarrow p_{n+c} \cdot \prod_{j=1}^k a_j \bmod p$  // add counting circle
    for  $j = 1, \dots, t$  do
      if  $j \notin Z$  and  $e_{vj} < e_{cj}^*$  then // check for restricted eligibility
        foreach  $d \in I_j$  do
           $a \leftarrow a \cdot p_d \bmod p$  // add default candidate
           $u_{cd} \leftarrow u_{cd} + 1$  // count added default candidate
     $b \leftarrow \prod_{j=1}^k b_j \bmod p$ 
    for  $j = z' + 1, \dots, z_{\max}$  do // extend write-in encryption to maximal size
       $a'_j \leftarrow 1$ 
     $e_i \leftarrow (a, b, (a'_1, \dots, a'_{z_{\max}}), b')$ 
     $i \leftarrow i + 1$ 
 $\mathbf{e} \leftarrow \text{Sort}_{\leq}(e_1, \dots, e_{N_C})$ 
return  $(\mathbf{e}, \mathbf{U})$  //  $\mathbf{e} \in (\mathbb{E}_{z_{\max}})^{N_C}$ ,  $\mathbf{U} \in \{0, \dots, N_C\}^{w \times n}$ 

```

Algorithm 9.18: Computes a sorted list of encryptions from the list of submitted ballots. This algorithm is an extension of Alg. 8.45 from Section 8.4 with additional code for handling the augmented ElGamal encryptions. It differs from Alg. 8.45 by restricting the attachment of default candidates to elections  $j \notin Z$ , in which write-ins are not accepted (see Footnote 5 on Page 128).

**Algorithm:** GenShuffle( $\mathbf{e}, pk, \mathbf{pk}'$ )

**Input:** Augmented encryptions  $\mathbf{e} = (e_1, \dots, e_N) \in \mathbb{E}_z^N$

Encryption key  $pk \in \mathbb{G}_q$

Write-in encryption keys  $\mathbf{pk}' \in \mathbb{G}_q^z$

$\psi \leftarrow \text{GenPermutation}(N)$

//  $\psi = (j_1, \dots, j_N) \in \Psi_N$ , see Alg. 8.49

**for**  $i = 1, \dots, N$  **do**

$(\tilde{e}_i, \tilde{r}_i, \tilde{r}'_i) \leftarrow \text{GenReEncryption}(e_i, pk, \mathbf{pk}')$

// see Alg. 9.20

$\tilde{\mathbf{e}} \leftarrow (\tilde{e}_{j_1}, \dots, \tilde{e}_{j_N})$

$\tilde{\mathbf{r}} \leftarrow (\tilde{r}_1, \dots, \tilde{r}_N), \tilde{\mathbf{r}}' \leftarrow (\tilde{r}'_1, \dots, \tilde{r}'_N)$

**return**  $(\tilde{\mathbf{e}}, \tilde{\mathbf{r}}, \tilde{\mathbf{r}}')$

//  $\tilde{\mathbf{e}} \in (\mathbb{E}_z)^N, \tilde{\mathbf{r}} \in \mathbb{Z}_q^N, \tilde{\mathbf{r}}' \in \mathbb{Z}_q^z, \psi \in \Psi_N$

Algorithm 9.19: Generates a random permutation  $\psi \in \Psi_N$  and uses it to shuffle a given list  $\mathbf{e} = (e_1, \dots, e_N)$  of augmented ElGamal encryptions  $e_i \in \mathbb{E}_z$ . This algorithm is an extension of Alg. 8.48 from Section 8.4.

**Algorithm:** GenReEncryption( $e, pk, \mathbf{pk}'$ )

**Input:** Augmented encryption  $e = (a, b, (a'_1, \dots, a'_z), b') \in \mathbb{E}_z$

Encryption key  $pk \in \mathbb{G}_q$

Write-in encryption keys  $\mathbf{pk}' = (pk'_1, \dots, pk'_z) \in \mathbb{G}_q^z$

$\tilde{r} \in_R \mathbb{Z}_q, \tilde{r}' \in_R \mathbb{Z}_q$

$\tilde{a} \leftarrow a \cdot pk^{\tilde{r}} \bmod p$

$\tilde{b} \leftarrow b \cdot g^{\tilde{r}} \bmod p$

**for**  $i = 1 \dots, z$  **do**

$\tilde{a}'_i \leftarrow a'_i \cdot (pk'_i)^{\tilde{r}'_i} \bmod p$

$\tilde{b}' \leftarrow b' \cdot g^{\tilde{r}'_i} \bmod p$

$\tilde{e} \leftarrow (\tilde{a}, \tilde{b}, (\tilde{a}'_1, \dots, \tilde{a}'_z), \tilde{b}')$

**return**  $(\tilde{e}, \tilde{r}, \tilde{r}')$

//  $\tilde{e} \in \mathbb{E}_z, \tilde{r} \in \mathbb{Z}_q, \tilde{r}' \in \mathbb{Z}_q$

Algorithm 9.20: Generates a re-encryption of the given augmented ElGamal encryption  $e \in \mathbb{E}_z$ . This algorithm is an extension of Alg. 8.50 of Section 8.4.

**Algorithm:** GenShuffleProof( $\mathbf{e}, \tilde{\mathbf{e}}, \tilde{\mathbf{r}}, \tilde{\mathbf{r}}', \psi, pk, \mathbf{pk}'$ )

**Input:** Augmented encryptions  $\mathbf{e} \in \mathbb{E}_z^N$

Shuffled encryptions  $\tilde{\mathbf{e}} = (\tilde{e}_1, \dots, \tilde{e}_N)$ ,  $\tilde{e}_i = (\tilde{a}_i, \tilde{b}_i, (\tilde{a}'_{i,1}, \dots, \tilde{a}'_{i,z}), \tilde{b}'_i) \in \mathbb{E}_z$

Re-encryption randomizations  $\tilde{\mathbf{r}} = (\tilde{r}_1, \dots, \tilde{r}_N) \in \mathbb{Z}_q^N$

Re-encryption randomizations  $\tilde{\mathbf{r}}' = (\tilde{r}'_1, \dots, \tilde{r}'_N) \in \mathbb{Z}_q^N$

Permutation  $\psi = (j_1, \dots, j_N) \in \Psi_N$

Encryption key  $pk \in \mathbb{G}_q$

Write-in encryption keys  $\mathbf{pk}' = (pk'_1, \dots, pk'_z) \in \mathbb{G}_q^z$

```

    : // same code as in Alg. 8.51
 $\omega_1 \in_R \mathbb{Z}_q, \omega_2 \in_R \mathbb{Z}_q, \omega_3 \in_R \mathbb{Z}_q, \omega_4 \in_R \mathbb{Z}_q, \omega'_4 \in_R \mathbb{Z}_q$ 
    : // same code as in Alg. 8.51
for  $j = 1, \dots, z$  do
    |  $t_{4,3,j} \leftarrow (pk'_j)^{-\omega'_4} \prod_{i=1}^N (\tilde{a}'_{ij})^{\tilde{\omega}_i} \bmod p$ 
 $\mathbf{t}_{4,3} \leftarrow (t_{4,3,1}, \dots, t_{4,3,z})$ 
 $t_{4,4} \leftarrow g^{-\omega'_4} \prod_{i=1}^N (\tilde{b}'_i)^{\tilde{\omega}_i} \bmod p$ 
    : // same code as in Alg. 8.51
 $t \leftarrow (t_1, t_2, t_3, (t_{4,1}, t_{4,2}, \mathbf{t}_{4,3}, t_{4,4}), (\hat{t}_1, \dots, \hat{t}_N))$ 
 $y \leftarrow (\mathbf{e}, \tilde{\mathbf{e}}, \mathbf{c}, \hat{\mathbf{c}}, pk, \mathbf{pk}')$ 
    : // same code as in Alg. 8.51
 $\tilde{r}' \leftarrow \sum_{i=1}^N \tilde{r}'_i u_i \bmod q, s'_4 \leftarrow \omega'_4 - c \cdot \tilde{r}' \bmod q$ 
    : // same code as in Alg. 8.51
 $s \leftarrow (s_1, s_2, s_3, (s_4, s'_4), (\hat{s}_1, \dots, \hat{s}_N), (\tilde{s}_1, \dots, \tilde{s}_N))$ 
 $\tilde{\pi} \leftarrow (t, s, \mathbf{c}, \hat{\mathbf{c}})$ 
return  $\tilde{\pi}$  //  $\tilde{\pi} \in (\mathbb{G}_q \times \mathbb{G}_q \times \mathbb{G}_q \times \mathbb{E}_z \times \mathbb{G}_q^N) \times (\mathbb{Z}_q \times \mathbb{Z}_q \times \mathbb{Z}_q \times \mathbb{Z}_q^2 \times \mathbb{Z}_q^N \times \mathbb{Z}_q^N) \times \mathbb{G}_q^N \times \mathbb{G}_q^N$ 

```

Algorithm 9.21: Generates a shuffle proof  $\tilde{\pi}$  relative to augmented ElGamal encryptions  $\mathbf{e}$  and  $\tilde{\mathbf{e}}$ , which is equivalent to proving knowledge of a permutation  $\psi$  and randomizations  $\tilde{\mathbf{r}}$  and  $\tilde{\mathbf{r}}'$  such that  $\tilde{\mathbf{e}} = \text{Shuffle}_{pk, \mathbf{pk}'}(\mathbf{e}, \tilde{\mathbf{r}}, \tilde{\mathbf{r}}', \psi)$ . This algorithm is an extension of Alg. 8.51 from Section 8.4. Here we only show the necessary code lines for extending the proof generation from regular to augmented ElGamal encryptions. For the proof verification, see Alg. 9.23.

**Algorithm:** CheckShuffleProofs( $\tilde{\pi}, \tilde{\mathbf{e}}_0, \tilde{\mathbf{E}}, pk, \mathbf{pk}', i$ )

**Input:** Shuffle proofs  $\tilde{\pi} = (\tilde{\pi}_1, \dots, \tilde{\pi}_s)$   
 ElGamal encryptions  $\tilde{\mathbf{e}}_0 \in \mathbb{E}_z^N$   
 Shuffled ElGamal encryptions  $\tilde{\mathbf{E}} \in \mathbb{E}_z^{N \times s}$   
 Encryption key  $pk \in \mathbb{G}_q$   
 Write-in encryption keys  $\mathbf{pk}' \in \mathbb{G}_q^z$   
 Authority index  $i \in \{1, \dots, s\}$

```

for  $j = 1, \dots, s$  do
  if  $i \neq j$  then                                     // check proofs from others only
  |    $\tilde{\mathbf{e}}_j \leftarrow \text{GetCol}(\tilde{\mathbf{E}}, j)$ 
  |   if  $\neg \text{CheckShuffleProof}(\tilde{\pi}_j, \tilde{\mathbf{e}}_{j-1}, \tilde{\mathbf{e}}_j, pk, \mathbf{pk}')$  then           // see Alg. 8.55
  |   |   return false
return true

```

Algorithm 9.22: Checks if a chain of shuffle proofs generated by  $s$  authorities is correct. By adding an additional parameter  $\mathbf{pk}'$  and passing it to Alg. 9.23, this algorithm is only slightly different from Alg. 8.54 from Section 8.4.

**Algorithm:** CheckShuffleProof( $\tilde{\pi}, \mathbf{e}, \tilde{\mathbf{e}}, pk, \mathbf{pk}'$ )

**Input:** Shuffle proof  $\tilde{\pi} = (t, s, \mathbf{c}, \hat{\mathbf{c}})$ ,  $s = (s_1, s_2, s_3, (s_4, s'_4), (\hat{s}_1, \dots, \hat{s}_N), (\tilde{s}_1, \dots, \tilde{s}_N))$ ,  
 $\mathbf{c} = (c_1, \dots, c_N)$ ,  $\hat{\mathbf{c}} = (\hat{c}_1, \dots, \hat{c}_N)$   
 Augmented encryptions  $\mathbf{e} = (e_1, \dots, e_N)$ ,  $e_i = (a_i, b_i, (a'_{i,1}, \dots, a'_{i,z}), b'_i) \in \mathbb{E}_z$   
 Shuffled encryptions  $\tilde{\mathbf{e}} = (\tilde{e}_1, \dots, \tilde{e}_N)$ ,  $\tilde{e}_i = (\tilde{a}_i, \tilde{b}_i, (\tilde{a}'_{i,1}, \dots, \tilde{a}'_{i,z}), \tilde{b}'_i) \in \mathbb{E}_z$   
 Encryption key  $pk \in \mathbb{G}_q$   
 Write-in encryption keys  $\mathbf{pk}' = (pk'_1, \dots, pk'_z) \in \mathbb{G}_q^z$

```

 $\vdots$                                      // same code as in Alg. 8.55
 $y \leftarrow (\mathbf{e}, \tilde{\mathbf{e}}, \mathbf{c}, \hat{\mathbf{c}}, pk, \mathbf{pk}')$ 
 $\vdots$                                      // same code as in Alg. 8.55
for  $j = 1, \dots, z$  do
  |    $a'_j \leftarrow \prod_{i=1}^N (a'_{ij})^{u_i} \bmod p$ 
  |    $t'_{4,3,j} \leftarrow (a'_j)^c \cdot (pk'_j)^{-s'_4} \prod_{i=1}^N (\tilde{a}'_{ij})^{\tilde{s}_i} \bmod p$ 
 $\mathbf{t}'_{4,3} \leftarrow (t'_{4,3,1}, \dots, t'_{4,3,z})$ 
   $b' \leftarrow \prod_{i=1}^N (b'_i)^{u_i} \bmod p$ 
   $t'_{4,4} \leftarrow (b')^c \cdot g^{-s'_4} \prod_{i=1}^N (\tilde{b}'_i)^{\tilde{s}_i} \bmod p$ 
   $\vdots$                                      // same code as in Alg. 8.55
 $t' \leftarrow (t'_1, t'_2, t'_3, (t'_{4,1}, t'_{4,2}, \mathbf{t}'_{4,3}, t'_{4,4}), (\hat{t}'_1, \dots, \hat{t}'_N))$ 
return  $(t = t')$ 

```

Algorithm 9.23: Checks the correctness of a shuffle proof  $\tilde{\pi}$  generated by Alg. 9.21. This algorithm is an extension of Alg. 8.55 from Section 8.4. Here we only show the necessary code lines for extending the proof verification from regular to augmented ElGamal encryptions.

```

Algorithm: GetPartialDecryptions( $\mathbf{e}, sk, \mathbf{sk}'$ )
Input: Augmented encryptions  $\mathbf{e} = (e_1, \dots, e_N) \in \mathbb{E}_z^N$ 
          Decryption key share  $sk \in \mathbb{Z}_q$ 
          Write-in decryption key shares  $\mathbf{sk}' \in \mathbb{Z}_q^z$ 
for  $i = 1, \dots, N$  do
   $\lfloor (c_i, \mathbf{c}'_i) \leftarrow \text{GetPartialDecryption}(e_i, sk, \mathbf{sk}')$  //  $c_i \in \mathbb{G}_q, \mathbf{c}'_i \in \mathbb{G}_q^z$ , see Alg. 9.25
 $\mathbf{c} \leftarrow (c_1, \dots, c_N), \mathbf{C}' \leftarrow (\mathbf{c}'_1, \dots, \mathbf{c}'_N)$ 
return  $(\mathbf{c}, \mathbf{C}')$  //  $\mathbf{c} \in \mathbb{G}_q^N, \mathbf{C}' \in \mathbb{G}_q^{N \times z}$ 

```

Algorithm 9.24: Computes the partial decryptions of a given input list  $\mathbf{e}$  of augmented encryptions using the shares  $sk$  and  $\mathbf{sk}'$  of the private decryption keys. This algorithm is an extension of Alg. 8.56 from Section 8.4.

```

Algorithm: GetPartialDecryption( $e, sk, \mathbf{sk}'$ )
Input: Augmented encryption  $e = (a, b, \mathbf{a}', b') \in \mathbb{E}_z$ 
          Decryption key share  $sk \in \mathbb{Z}_q$ 
          Write-in decryption key shares  $\mathbf{sk}' = (sk'_1, \dots, sk'_z) \in \mathbb{Z}_q^z$ 
 $c \leftarrow b^{sk} \bmod p$ 
for  $j = 1, \dots, z$  do
   $\lfloor c'_j \leftarrow (b')^{sk'_j} \bmod p$ 
 $\mathbf{c}' \leftarrow (c'_1, \dots, c'_z)$ 
return  $(c, \mathbf{c}')$  //  $c \in \mathbb{G}_q, \mathbf{c}' \in \mathbb{G}_q^z$ 

```

Algorithm 9.25: Computes the partial decryptions of a given augmented encryption  $e$  using the shares  $sk$  and  $\mathbf{sk}'$  of the private decryption keys.

```

Algorithm: GenDecryptionProof( $sk, pk, \mathbf{sk}', \mathbf{pk}', \mathbf{e}, \mathbf{c}, \mathbf{C}'$ )
Input: Decryption key share  $sk \in \mathbb{Z}_q$ 
          Encryption key share  $pk \in \mathbb{G}_q$ 
          Write-in decryption key share  $\mathbf{sk}' = (sk'_1, \dots, sk'_z) \in \mathbb{Z}_q^z$ 
          Write-in encryption key shares  $\mathbf{pk}' \in \mathbb{Z}_q^z$ 
          Augmented encryptions  $\mathbf{e} = (e_1, \dots, e_N)$ ,  $e_i = (a_i, b_i, \mathbf{a}'_i, \mathbf{b}'_i) \in \mathbb{E}_z$ 
          Partial decryptions  $\mathbf{c} \in \mathbb{G}_q^N$ 
          Partial write-in decryptions  $\mathbf{C}' \in \mathbb{G}_q^{N \times z}$ 
for  $j = 0, \dots, z$  do
     $\omega_j \in_R \mathbb{Z}_q$ 
    for  $i = 0, \dots, N$  do
      if  $i = 0$  then
         $t_{ij} \leftarrow g^{\omega_j} \bmod p$ 
      else if  $j = 0$  then
         $t_{ij} \leftarrow b_i^{\omega_j} \bmod p$ 
      else
         $t_{ij} \leftarrow (b'_i)^{\omega_j} \bmod p$ 
    T  $\leftarrow (t_{ij})_{(N+1) \times (z+1)}$ 
     $y \leftarrow (pk, \mathbf{pk}', \mathbf{e}, \mathbf{c}, \mathbf{C}')$ 
     $c \leftarrow \text{GetNIZKPChallenge}(y, \mathbf{T}, \tau)$  // see Alg. 8.4
    for  $j = 0, \dots, z$  do
      if  $j = 0$  then
         $s_j \leftarrow \omega_j - c \cdot sk \bmod q$ 
      else
         $s_j \leftarrow \omega_j - c \cdot sk'_j \bmod q$ 
     $\mathbf{s} \leftarrow (s_0, \dots, s_z)$ 
     $\pi \leftarrow (\mathbf{T}, \mathbf{s})$ 
return  $\pi$  //  $\pi \in \mathbb{G}_q^{(N+1) \times (z+1)} \times \mathbb{Z}_q^{z+1}$ 

```

Algorithm 9.26: Generates a decryption proof relative to augmented encryptions  $\mathbf{e}$  and partial decryptions  $\mathbf{c}$  and  $\mathbf{C}'$ . This algorithm is an extension of Alg. 8.57 from Section 8.4. For the proof verification, see Alg. 9.28.

```

Algorithm: CheckDecryptionProofs( $\boldsymbol{\pi}, \mathbf{pk}, \mathbf{PK}', \mathbf{e}, \mathbf{C}, \mathbf{C}'$ )
Input: Decryption proofs  $\boldsymbol{\pi} = (\pi_1, \dots, \pi_s) \in (\mathbb{G}_q^{(N+1) \times (z+1)} \times \mathbb{Z}_q^{z+1})^s$ 
          Encryption key shares  $\mathbf{pk} = (pk_1, \dots, pk_s) \in \mathbb{G}_q^s$ 
          Write-in encryption key shares  $\mathbf{PK}' \in \mathbb{G}_q^{z \times s}$ 
          Augmented Encryptions  $\mathbf{e} \in \mathbb{E}_z^N$ 
          Partial decryptions  $\mathbf{C} \in \mathbb{G}_q^{N \times s}$ 
          Partial write-in decryptions  $\mathbf{C}' \in \mathbb{G}_q^{N \times z \times s}$ 
for  $j = 1, \dots, s$  do
   $\mathbf{pk}'_j \leftarrow \text{GetCol}(\mathbf{PK}', j)$  //  $\mathbf{pk}'_j \in \mathbb{G}_q^z$ 
   $\mathbf{c}_j \leftarrow \text{GetCol}(\mathbf{C}, j)$  //  $\mathbf{c}_j \in \mathbb{G}_q^N$ 
   $\mathbf{C}'_j \leftarrow \text{GetPage}(\mathbf{C}', j)$  //  $\mathbf{C}'_j \in \mathbb{G}_q^{N \times z}$ 
  if  $\neg \text{CheckDecryptionProof}(\pi_j, pk_j, \mathbf{pk}'_j, \mathbf{e}, \mathbf{c}_j, \mathbf{C}'_j)$  then // see Alg. 9.28
     $\_ \text{return } false$ 
return } true

```

Algorithm 9.27: Checks if all  $s$  decryption proofs generated by the authorities are correct. This algorithm is an extension of Alg. 8.58 from Section 8.4

**Algorithm:** CheckDecryptionProof( $\pi, pk, \mathbf{pk}', \mathbf{e}, \mathbf{c}, \mathbf{C}'$ )

**Input:** Decryption proof  $\pi = (\mathbf{T}, \mathbf{s})$ ,  $\mathbf{T} \in \mathbb{G}_q^{(N+1) \times (z+1)}$ ,  $\mathbf{s} = (s_0, \dots, s_z) \in \mathbb{Z}_q^{z+1}$   
Encryption key share  $pk \in \mathbb{G}_q$   
Write-in encryption keys  $\mathbf{pk}' = (pk'_1, \dots, pk'_z) \in \mathbb{Z}_q^z$   
Augmented encryptions  $\mathbf{e} = (e_1, \dots, e_N)$ ,  $e_i = (a_i, b_i, \mathbf{a}'_i, b'_i) \in \mathbb{E}_z$   
Partial decryptions  $\mathbf{c} = (c_1, \dots, c_N) \in \mathbb{G}_q^N$   
Partial write-in decryptions  $\mathbf{C}' = (c'_{ij}) \in \mathbb{G}_q^{N \times z}$

$y \leftarrow (pk, \mathbf{pk}', \mathbf{e}, \mathbf{c}, \mathbf{C}')$   
 $c \leftarrow \text{GetNIZKPChallenge}(y, \mathbf{T}, \tau)$  // see Alg. 8.4  
**for**  $i = 0, \dots, N$  **do**  
    **for**  $j = 0, \dots, z$  **do**  
        **if**  $i = 0$  **then**  
            **if**  $j = 0$  **then**  
                 $t'_{ij} \leftarrow pk^c \cdot g^{s_j} \bmod p$   
            **else**  
                 $t'_{ij} \leftarrow (pk'_j)^c \cdot g^{s_j} \bmod p$   
        **else**  
            **if**  $j = 0$  **then**  
                 $t'_{ij} \leftarrow c_i^c \cdot b_i^{s_j}$   
            **else**  
                 $t'_{ij} \leftarrow (c'_{ij})^c \cdot (b'_i)^{s_j} \bmod p$   
 $\mathbf{T}' \leftarrow (t'_{ij})_{(N+1) \times (z+1)}$   
**return**  $(\mathbf{T} = \mathbf{T}')$

Algorithm 9.28: Checks the correctness of a decryption proof  $\pi$  generated by Alg. 9.26. This algorithm is an extension of Alg. 8.59 from Section 8.4.

**Algorithm:** GetDecryptions( $\mathbf{e}, \mathbf{C}, \mathbf{C}'$ )

**Input:** Encryptions  $\mathbf{e} = (e_1, \dots, e_N)$ ,  $e_i = (a_i, b_i, \mathbf{a}'_i, b'_i) \in \mathbb{E}_z$ ,  $\mathbf{a}'_i = (a'_{i,1}, \dots, a'_{i,z})$

Partial decryptions  $\mathbf{C} = (c_{ij}) \in \mathbb{G}_q^{N \times s}$

Partial write-in decryptions  $\mathbf{C}' = (c'_{ijk}) \in \mathbb{G}_q^{N \times z \times s}$

**for**  $i = 1, \dots, N$  **do**

$c_i \leftarrow \prod_{j=1}^s c_{ij} \bmod p$

$m_i \leftarrow a_i \cdot c_i^{-1} \bmod p$

**for**  $j = 1, \dots, z$  **do**

$c'_{ij} \leftarrow \prod_{k=1}^s c'_{ijk} \bmod p$

$m'_{ij} \leftarrow a'_{ij} \cdot (c'_{ij})^{-1} \bmod p$

$\mathbf{m} \leftarrow (m_1, \dots, m_N)$ ,  $\mathbf{M}' \leftarrow (m'_{ij})_{N \times z}$

**return**  $(\mathbf{m}, \mathbf{M}')$

//  $\mathbf{m} \in \mathbb{G}_q^N$ ,  $\mathbf{M}' \in \mathbb{G}_q^{N \times z}$

Algorithm 9.29: Computes the list  $\mathbf{m} = (m_1, \dots, m_N)$  of decrypted plaintext votes and the matrix  $\mathbf{M}' = (m'_{ij})_{N \times z}$  of decrypted write-ins by assembling the partial decryptions  $c_{ij}$  and  $c'_{ijk}$  obtained from  $s$  different authorities. This algorithm is an extension of Alg. 8.60 from Section 8.4.

```

Algorithm: GetWriteIns(M, V, n, Z)
Input: Encoded write-ins M =  $(m_{ij}) \in \mathbb{G}_q^{N \times z}$ 
          Votes V =  $(v_{ij}) \in \mathbb{B}^{N \times n}$ 
          Number of candidates n =  $(n_1, \dots, n_t)$ ,  $n_j \geq 2$ ,  $n = \sum_{j=1}^t n_j$ 
          Indices of write-in elections  $Z \subseteq \{1, \dots, t\}$ 
for  $i = 1, \dots, N$  do
   $j \leftarrow 0$ ,  $n' \leftarrow 0$ 
  for  $l = 1, \dots, t$  do
    if  $l \in Z$  then
      for  $k = n' + 1, \dots, n' + n_l$  do // loop for  $k = 1, \dots, n$ 
        if  $v_{ik} = 1$  then
           $j \leftarrow j + 1$ 
           $S_{ij} \leftarrow \text{GetDecodedStrings}(m_{ij}, A_W, \ell_W, c_W)$  // see Alg. 9.2
           $t_{ij} \leftarrow l$ 
       $n' \leftarrow n' + n_l$ 
  while  $j < z$  do
     $j \leftarrow j + 1$ 
     $S_{ij} \leftarrow \emptyset$ ,  $t_{ij} \leftarrow \emptyset$ 
S =  $(S_{ij})_{N \times z}$ , T =  $(t_{ij})_{N \times z}$ 
return (S, T) // S  $\in ((A_W^{\{0, \dots, \ell_W\}} \times A_W^{\{0, \dots, \ell_W\}}) \cup \{\emptyset\})^{N \times z}$ , T  $\in (Z \cup \{\emptyset\})^{N \times z}$ 

```

Algorithm 9.30: Computes the write-in string pairs  $S_{ij}$  and assigns them to the corresponding elections  $t_{ij} \in Z$ . Note that some values of the resulting matrices **S** and **T** are set to  $\emptyset$ . This is a consequence of extending the write-in encryptions to the maximal size  $z_{\max}$  in Alg. 9.18.

Part IV.  
System Specification

## 10. Security Levels and Parameters

In this chapter, we introduce three different security levels  $\lambda \in \{1, 2, 3\}$ , for which default security parameters are given. An additional security level  $\lambda = 0$  with very small parameters is introduced for testing purposes. Selecting the “right” security level is a trade-off between security, efficiency, and usability. The proposed parameters are consistent with the general constraints listed in Table 6.1 of Section 6.3.1. In Section 10.1, we define general length parameters for the hash algorithms and the mathematical groups and fields. Complete sets of recommended group and field parameters are listed in Section 10.2. We recommend that exactly these values are used in an actual implementation. In Section 11.1, we specify various alphabets and code lengths for the voting, confirmation, finalization, and verification codes.

### 10.1. Recommended Length Parameters

For each security level, an estimate of the achieved security strengths  $\sigma$  (privacy) and  $\tau$  (integrity) is shown in Table 10.1. We measure security strength in the number of bits of a space, for which an exhaustive search requires at least as many basic operations as breaking the security of the system, for example by solving related mathematical problems such as DL or DDH. Except for  $\lambda = 0$ , the values and corresponding bit lengths given in Table 10.1 are in accordance with current NIST recommendations [11, Table 2]. Today,  $\lambda = 1$  (80 bits security) is no longer considered to be sufficiently secure (DL computations for a trapdoored 1024-bit prime modulo have been reported recently [26]). Therefore, we recommend at least  $\lambda = 2$  (112 bits security), which is considered to be strong enough until at least 2030. Note that a mix of security levels can be chosen for privacy and integrity, for example  $\sigma = 128$  ( $\lambda = 3$ ) for improved privacy in combination with  $\tau = 112$  ( $\lambda = 2$ ) for minimal integrity.

Security Level $\lambda$	Security Strength $\sigma, \tau$	Hash Length $\ell (L)$	$\mathbb{G}_q \subset \mathbb{Z}_p^*$		$\mathbb{G}_{\hat{q}} \subset \mathbb{Z}_{\hat{p}}^*$		$L_M$	Crypto-period
			$\ p\ $	$\ q\ $	$\ \hat{p}\ $	$\ \hat{q}\ $		
0	4	8 (1)	12	11	12	8	2	Testing
1	80	160 (20)	1024	1023	1024	160	40	Legacy
2	112	224 (28)	2048	2047	2048	224	56	$\leq 2030$
3	128	256 (32)	3072	3071	3072	256	64	$> 2030$

Table 10.1.: Length parameters according to current NIST recommendations. The length  $L_M$  of the OT messages follows deterministically from  $\|\hat{q}\|$ , see Table 6.1.

Since the minimal hash length that covers all three security levels is 256 bits (32 bytes), we propose using SHA3-256 as general hash algorithm. We write  $H \leftarrow \text{SHA3}(B)$  for calling this

algorithm with an arbitrarily long input byte array  $B \in \mathcal{B}^*$  and assigning its return value to  $H \in \mathcal{B}^{32}$ . For  $\lambda = 3$ , the length of  $H$  is exactly  $L = 32$  bytes. For  $\lambda < 3$ , we truncate the first  $L$  bytes from  $H$  to obtain the desired hash length, i.e.,

$$\text{Hash}_L(B) = \text{Truncate}(\text{SHA3}(B), L)$$

is our general way of computing hash values for all security levels. We use it in Alg. 4.9 to compute hash values of multiple inputs.

## 10.2. Recommended Group and Field Parameters

In this section, we specify public parameters for  $\mathbb{G}_q \subset \mathbb{Z}_p^*$  and  $\mathbb{G}_{\hat{q}} \subset \mathbb{Z}_{\hat{p}}^*$  satisfying the bit lengths of the security levels  $\lambda \in \{0, 1, 2, 3\}$  of Table 10.1. To obtain parameters that are not susceptible to special-purpose attacks, and to demonstrate that no trapdoors have been put in place, we use the binary representation of Euler's number  $e = 2.71828\dots$  as a reference for selecting them. Table 10.2 shows the first 769 digits of  $e$  in hexadecimal notation, from which the necessary amount of bits (up to 3072) are taken from the fractional part. Let  $e_s \in \{2^{s-1}, \dots, 2^s - 1\}$  denote the number obtained from interpreting the  $s$  most significant bits of the fractional part of  $e$  as a non-negative integer, e.g.,  $e_4 = 0xB = 11$ ,  $e_8 = 0xB7 = 183$ ,  $e_{10} = \lfloor 0xB7E/4 \rfloor = 735$ ,  $e_{12} = 0xB7E = 2942$ , etc. We use these numbers as starting points for searching suitable primes and safe primes.

```
e = 0x2.B7E151628AED2A6ABF7158809CF4F3C762E7160F38B4DA56A784D9045190CFEF32
4E7738926CFBE5F4BF8D8D8C31D763DA06C80ABB1185EB4F7C7B5757F5958490CFD47D
7C19BB42158D9554F7B46BCED55C4D79FD5F24D6613C31C3839A2DDF8A9A276BCFBFA1
C877C56284DAB79CD4C2B3293D20E9E5EAF02AC60ACC93ED874422A52ECB238FEEE5AB
6ADD835FD1A0753D0A8F78E537D2B95BB79D8DCAEC642C1E9F23B829B5C2780BF38737
DF8BB300D01334A0D0BD8645CBFA73A6160FFE393C48CBBBCA060F0FF8EC6D31BEB5CC
EED7F2F0BB088017163BC60DF45A0ECB1BCD289B06CBBFEA21AD08E1847F3F7378D56C
ED94640D6EF0D3D37BE67008E186D1BF275B9B241DEB64749A47DFDFB96632C3EB061B
6472BBF84C26144E49C2D04C324EF10DE513D3F5114B8B5D374D93CB8879C7D52FFD72
BA0AAE7277DA7BA1B4AF1488D8E836AF14865E6C37AB6876FE690B571121382AF341AF
E94F77BCF06C83B8FF5675F0979074AD9A787BC5B9BD4B0C5937D3EDE4C3A79396215E
DA
```

Table 10.2.: Hexadecimal representation of Euler's number (first 3072 bits of fractional part).<sup>1</sup>

For each security level, we apply the following general rules. We choose the smallest safe prime  $p \in \mathbb{S}$  satisfying  $e_s \leq p < 2^s$ , where  $s = \lceil \log p \rceil$  denotes the required bit length. Similarly, for bit lengths  $s = \lceil \log \hat{p} \rceil$  and  $t = \lceil \log \hat{q} \rceil$ , we first choose the smallest prime  $\hat{q} \in \mathbb{P}$  satisfying  $e_t \leq \hat{q} < 2^t$  and then the smallest co-factor  $\hat{k} \geq 2$  satisfying  $\hat{p} = \hat{k}\hat{q} + 1 \in \mathbb{P}$  and  $e_s \leq \hat{p} < 2^s$ . For every group  $\mathbb{G}_q$ , we use  $g = 2^2 = 4$  and  $h = 3^2 = 9$  as default generators (additional independent generators can be computed with Alg. 8.3). For the groups  $\mathbb{G}_{\hat{q}}$ , we use  $\hat{g} = 2^{\hat{k}} \bmod \hat{p}$  as default generator.

<sup>1</sup>Taken from <http://www.numberworld.org/constants.html>.

The following four subsections contain tables with values  $p$ ,  $q$ ,  $k$ ,  $g$ ,  $h$ ,  $\hat{p}$ ,  $\hat{q}$ ,  $\hat{k}$ , and  $\hat{g}$  for the four security levels. We also give lists  $\mathbf{p} = (p_1, \dots, p_{60})$  of the first 60 primes in  $\mathbb{G}_q$ , which are required to encode the selected candidates  $\mathbf{s}$  as a single element  $\Gamma(\mathbf{s}) \in \mathbb{G}_q$  (see Section 5.3 and chapter 7 for more details).

### 10.2.1. Level 0 (Testing Only)

$p = 0xB93 = 2963$	$\hat{p} = 0xEED = 3821$
$q = 0x5C9 = 1481$	$\hat{q} = 0xBF = 191$
$k = 2$	$\hat{k} = 0x14 = 20$
$g = 4$	$\hat{g} = 0x656 = 1622$
$h = 9$	

Table 10.3.: Groups  $\mathbb{G}_q \subset \mathbb{Z}_p^*$  and  $\mathbb{G}_{\hat{q}} \subset \mathbb{Z}_{\hat{p}}^*$  for security level  $\lambda = 0$  with default generators  $g$ ,  $h$ , and  $\hat{g}$ , respectively (used for testing only).

$p_1 = 3$	$p_{11} = 97$	$p_{21} = 233$	$p_{31} = 307$	$p_{41} = 409$	$p_{51} = 523$
$p_2 = 13$	$p_{12} = 107$	$p_{22} = 239$	$p_{32} = 311$	$p_{42} = 419$	$p_{52} = 547$
$p_3 = 19$	$p_{13} = 109$	$p_{23} = 251$	$p_{33} = 317$	$p_{43} = 421$	$p_{53} = 557$
$p_4 = 23$	$p_{14} = 113$	$p_{24} = 257$	$p_{34} = 331$	$p_{44} = 431$	$p_{54} = 563$
$p_5 = 29$	$p_{15} = 149$	$p_{25} = 269$	$p_{35} = 347$	$p_{45} = 433$	$p_{55} = 571$
$p_6 = 37$	$p_{16} = 163$	$p_{26} = 271$	$p_{36} = 349$	$p_{46} = 439$	$p_{56} = 593$
$p_7 = 43$	$p_{17} = 173$	$p_{27} = 277$	$p_{37} = 367$	$p_{47} = 443$	$p_{57} = 599$
$p_8 = 59$	$p_{18} = 179$	$p_{28} = 281$	$p_{38} = 373$	$p_{48} = 449$	$p_{58} = 607$
$p_9 = 71$	$p_{19} = 181$	$p_{29} = 283$	$p_{39} = 383$	$p_{49} = 499$	$p_{59} = 619$
$p_{10} = 83$	$p_{20} = 229$	$p_{30} = 293$	$p_{40} = 401$	$p_{50} = 509$	$p_{60} = 641$

Table 10.4.: The first 60 prime numbers in  $\mathbb{G}_q \subset \mathbb{Z}_p^*$  for  $p$  and  $q$  as defined in Table 10.3.

## 10.2.2. Level 1

$p =$ 0xB7E151628AED2A6ABF7158809CF4F3 C762E7160F38B4DA56A784D9045190CF EF324E7738926CFBE5F4BF8D8D8C31D7 63DA06C80ABB1185EB4F7C7B5757F595 8490CFD47D7C19BB42158D9554F7B46B CED55C4D79FD5F24D6613C31C3839A2D DF8A9A276BCFBFA1C877C56284DAB79C D4C2B3293D20E9E5EAF02AC60ACC9425 93	$\hat{p} =$ 0xB7E151628AED2A6ABF7158809CF4F3 C762E7160F38B4DA56A784D9045190CF EF324E7738926CFBE5F4BF8D8D8C31D7 63DA06C80ABB1185EB4F7C7B5757F595 8490CFD47D7C19BB42158D9554F7B46B CED55C4D79FD5F24D6613C31C3839A2D DF8A9A276BCFBFA1C877C562C77CC8FB A599C5FBDA90A7EC659F50FB5FEA2922 09
$q =$ 0x5BF0A8B1457695355FB8AC404E7A79 E3B1738B079C5A6D2B53C26C8228C867 F799273B9C49367DF2FA5FC6C6C618EB B1ED0364055D88C2F5A7BE3DABABFACA C24867EA3EBE0CDDA10AC6CAAA7BDA35 E76AAE26BCFEAF926B309E18E1C1CD16 EFC54D13B5E7DFD0E43BE2B1426D5BCE 6A6159949E9074F2F578156305664A12 C9	$\hat{q} =$ 0xB7E151628AED2A6ABF7158809CF4F3 C762E7161D
$k = 2$	$\hat{k} =$ 0xFFFFFFFFFFFFFFFFFFFFFFFFFFFFFFFF FFFFFFFFFECD143303438DOAAD939DEE6 0194B8DB990AC80D6ACFBA0AA3C285C4 ADD467AA7303859CF5F2B38A8C54CC9F 95E67E76F5C2313A29D7AC442E7EE08B 437562EFC324E7CA505E33CB314E04A5 4135A4B65F031105BE082EEBA8
$g = 4$	$\hat{g} =$ 0x4ECC560DFEB7F7C6EF0F6B74F3AE8A 01DC08FF2A41F1CADB6BFEB2396942EB 5E46D5A33EAEFD1AE25AEOC812A82815 A04431D991F56FFFD108928AC16DB496 AEED72BCCB83A7259A97093FE90991E7 89F384A478B11FDE984687156832B79C 0313BF3660C28043920B0FEBBA1CFC55 331F3DA1EFA25A732D0A510CFDA84E00 EE
$h = 9$	

Table 10.5.: Groups  $\mathbb{G}_q \subset \mathbb{Z}_p^*$  and  $\mathbb{G}_{\hat{q}} \subset \mathbb{Z}_{\hat{p}}^*$  for security level  $\lambda = 1$  with default generators  $g$ ,  $h$ , and  $\hat{g}$ , respectively.

$p_1 = 3$	$p_{11} = 59$	$p_{21} = 151$	$p_{31} = 263$	$p_{41} = 353$	$p_{51} = 457$
$p_2 = 5$	$p_{12} = 79$	$p_{22} = 157$	$p_{32} = 269$	$p_{42} = 367$	$p_{52} = 463$
$p_3 = 7$	$p_{13} = 83$	$p_{23} = 179$	$p_{33} = 271$	$p_{43} = 373$	$p_{53} = 467$
$p_4 = 11$	$p_{14} = 89$	$p_{24} = 181$	$p_{34} = 277$	$p_{44} = 379$	$p_{54} = 479$
$p_5 = 13$	$p_{15} = 101$	$p_{25} = 199$	$p_{35} = 281$	$p_{45} = 383$	$p_{55} = 509$
$p_6 = 23$	$p_{16} = 103$	$p_{26} = 227$	$p_{36} = 283$	$p_{46} = 409$	$p_{56} = 523$
$p_7 = 29$	$p_{17} = 109$	$p_{27} = 229$	$p_{37} = 293$	$p_{47} = 419$	$p_{57} = 547$
$p_8 = 41$	$p_{18} = 131$	$p_{28} = 239$	$p_{38} = 317$	$p_{48} = 431$	$p_{58} = 557$
$p_9 = 43$	$p_{19} = 137$	$p_{29} = 241$	$p_{39} = 337$	$p_{49} = 443$	$p_{59} = 563$
$p_{10} = 47$	$p_{20} = 149$	$p_{30} = 251$	$p_{40} = 347$	$p_{50} = 449$	$p_{60} = 569$

Table 10.6.: The first 60 prime numbers in  $\mathbb{G}_q \subset \mathbb{Z}_p^*$  for  $p$  and  $q$  as defined in Table 10.5.

### 10.2.3. Level 2

$p = 0xB7E151628AED2A6ABF7158809CF4F3C762E7160F38B4DA56A784D9045190CFEF324E7738926CFBE5F4BF8D8D8C31D763DA06C80ABB1185EB4F7C7B5757F5958490CFD47D7C19BB42158D9554F7B46BCED55C4D79FD5F24D6613C31C3839A2DDF8A9A276BCFBFA1C877C56284DAB79CD4C2B3293D20E9E5EAF02AC60ACC93ED874422A52ECB238FEEE5AB6ADD835FD1A0753D0A8F78E537D2B95BB79D8DCAEC642C1E9F23B829B5C2780BF38737DF8BB300D01334A0D0BD8645CBFA73A6160FFE393C48CBBBCA060FOFF8EC6D31BEB5CCEE D7F2F0BB088017163BC60DF45A0ECB1BCD289B06CBBFEA21AD08E1847F3F7378D56CED94640D6EF0D3D37BE69D0063$
$q = 0x5BF0A8B1457695355FB8AC404E7A79E3B1738B079C5A6D2B53C26C8228C867F799273B9C49367DF2FA5FC6C6C618EBB1ED0364055D88C2F5A7BE3DABABFACAC24867EA3EBE0CDDA10AC6CAAA7BDA35E76AAE26BCFEAF926B309E18E1C1CD16EFC54D13B5E7DFD0E43BE2B1426D5BCE6A6159949E9074F2F5781563056649F6C3A21152976591C7F772D5B56EC1AFE8D03A9E8547BC729BE95CADDBCEC6E57632160F4F91DC14DAE13C05F9C39BEFC5D98068099A50685EC322E5FD39D30B07FF1C9E2465DDE5030787FC763698DF5AE6776BF9785D84400B8B1DE306FA2D07658DE6944D8365DFF510D68470C23F9FB9BC6AB676CA3206B77869E9BDF34E8031$
$k = 2$
$g = 4$
$h = 9$

Table 10.7.: Group  $\mathbb{G}_q \subset \mathbb{Z}_p^*$  for security level  $\lambda = 2$  with default generators  $g$  and  $h$ .

$p_1 = 3$	$p_{11} = 53$	$p_{21} = 137$	$p_{31} = 233$	$p_{41} = 331$	$p_{51} = 433$
$p_2 = 7$	$p_{12} = 61$	$p_{22} = 139$	$p_{32} = 257$	$p_{42} = 347$	$p_{52} = 449$
$p_3 = 11$	$p_{13} = 71$	$p_{23} = 149$	$p_{33} = 263$	$p_{43} = 349$	$p_{53} = 461$
$p_4 = 17$	$p_{14} = 83$	$p_{24} = 157$	$p_{34} = 271$	$p_{44} = 353$	$p_{54} = 479$
$p_5 = 19$	$p_{15} = 97$	$p_{25} = 167$	$p_{35} = 277$	$p_{45} = 373$	$p_{55} = 487$
$p_6 = 23$	$p_{16} = 101$	$p_{26} = 179$	$p_{36} = 281$	$p_{46} = 389$	$p_{56} = 547$
$p_7 = 29$	$p_{17} = 103$	$p_{27} = 181$	$p_{37} = 283$	$p_{47} = 401$	$p_{57} = 557$
$p_8 = 37$	$p_{18} = 109$	$p_{28} = 193$	$p_{38} = 311$	$p_{48} = 419$	$p_{58} = 569$
$p_9 = 41$	$p_{19} = 127$	$p_{29} = 199$	$p_{39} = 313$	$p_{49} = 421$	$p_{59} = 571$
$p_{10} = 47$	$p_{20} = 131$	$p_{30} = 229$	$p_{40} = 317$	$p_{50} = 431$	$p_{60} = 599$

Table 10.8.: The first 60 prime numbers in  $\mathbb{G}_q \subset \mathbb{Z}_p^*$  for  $p$  and  $q$  as defined in Table 10.7.

$\hat{p} = 0xB7E151628AED2A6ABF7158809CF4F3C762E7160F38B4DA56A784D9045190CFEF324E7738926CFBE5F4BF8D8D8C31D763DA06C80ABB1185EB4F7C7B5757F5958490CFD47D7C19BB42158D9554F7B46BCED55C4D79FD5F24D6613C31C3839A2DDF8A9A276BCFBFA1C877C56284DAB79CD4C2B3293D20E9E5EAF02AC60ACC93ED874422A52ECB238FEE5AB6ADD835FD1A0753D0A8F78E537D2B95BB79D8DCAEC642C1E9F23B829B5C2780BF38737DF8BB300D01334A0D0BD8645CBFA73A6160FFE393C48CBBBCA060F0FF8EC6D31BEB5CCEE D7F2F0BB088017163BC60DF45A0ECB1BCD3548E571733F4A8C724DC97F56F0AE89897D8A6B93C6F87D7494503A5D6D$
$\hat{q} = 0xB7E151628AED2A6ABF7158809CF4F3C762E7160F38B4DA56A784D991$
$\hat{k} = 0xFF3C244D2E2C2FD60A6164BC77C063F2EBBC35FD1C04CC0935158380D5FC66ECBF2D0EBBF20D83B7128970667D9A93360EF9D99BE7F831A7C2543BDD5A111009853B48C3AA11A3FDB7F5991F05A0316733D358632D2C05854286BD2B40A2FCF623CDA13C8029C5959399C45E01350E63D94F603C42EE50C5E1F254231BF6BBFB71E6C8A004EEB649A6E11D9E37AE093AB3E39CDCD2D426CF47C3E202D9A2E4A0FAB9A54465D906A94137F8EA484202E8898A440D8BEDACC7C0DEAAB473927C635AC35BCACFCFE88DD30AC$
$\hat{g} = 0x7C41B5D002301514D10155BF22BA33947C96EB398837B9E6AC1A25ABFC3F9D44FB7D943A3317771A26615814BB06E58B5531F4D81CF23B778F23A2364FFB0C28A7335AE731761FAB304975C8DB647FCCFC1E64239373F60FAD80FE12D750B3CD753B98D548A325A9A629B06E63A7FC2860D4EB1B885482B64D7177854104554363DFD70DAFDF529F9AFF072F78B7FEAA92D00DC6A7180FF49B60F84979A777919E42484A6A1C014E7F8E8CC184546CAE0557124F7F21FB2C16AC6EF4F122BB70966F9FBF03A7807AF8190CDF95DCDF0509C0FA8302681130E7B60C9E9A65BDF83940F0CCC164989B558B9724D97C524E1A2810E0BB546F83754A846000A9ADB2$

Table 10.9.: Group  $\mathbb{G}_q \subset \mathbb{Z}_p^*$  for security level  $\lambda = 2$  with default generator  $\hat{g}$ .

### 10.2.4. Level 3

$p = 0xB7E151628AED2A6ABF7158809CF4F3C762E7160F38B4DA56A784D9045190CFEF324E7738926CFBE5F4BF8D8D8C31D763DA06C80ABB1185EB4F7C7B5757F5958490CFD47D7C19BB42158D9554F7B46BCED55C4D79FD5F24D6613C31C3839A2DDF8A9A276BCFBFA1C877C56284DAB79CD4C2B3293D20E9E5EAF02AC60ACC93ED874422A52ECB238FEEE5AB6ADD835FD1A0753D0A8F78E537D2B95BB79D8DCAEC642C1E9F23B829B5C2780BF38737DF8BB300D01334A0D0BD8645CBFA73A6160FFE393C48CBBBCA060F0FF8EC6D31BEB5CCEE D7F2F0BB088017163BC60DF45A0ECB1BCD289B06CBBFEA21AD08E1847F3F7378D56CED94640D6EF0D3D37BE67008E186D1BF275B9B241DEB64749A47DFDFB96632C3EB061B6472BBF84C26144E49C2D04C324EF10DE513D3F5114B8B5D374D93CB8879C7D52FFD72BA0AAE7277DA7BA1B4AF1488D8E836AF14865E6C37AB6876FE690B571121382AF341AFE94F77BCF06C83B8FF5675F0979074AD9A787BC5B9BD4B0C5937D3EDE4C3A79396419CD7$
$q = 0x5BF0A8B1457695355FB8AC404E7A79E3B1738B079C5A6D2B53C26C8228C867F799273B9C49367DF2FA5FC6C6C618EBB1ED0364055D88C2F5A7BE3DABABFACAC24867EA3EBE0CDDA10AC6CAAA7BDA35E76AAE26BCFEAF926B309E18E1C1CD16EFC54D13B5E7DFD0E43BE2B1426D5BCE6A6159949E9074F2F5781563056649F6C3A21152976591C7F772D5B56EC1AFE8D03A9E8547BC729BE95CADDBCEC6E57632160F4F91DC14DAE13C05F9C39BEFC5D98068099A50685EC322E5FD39D30B07FF1C9E2465DDE5030787FC763698DF5AE6776BF9785D84400B8B1DE306FA2D07658DE6944D8365DFF510D68470C23F9FB9BC6AB676CA3206B77869E9BDF3380470C368DF93ADCD920EF5B23A4D23EFEFDCB31961F5830DB2395DFC26130A2724E1682619277886F289E9FA88A5C5AE9BA6C9E5C43CE3EA97FEB95D0557393BED3DD0DA578A446C741B578A432F361BD5B43B7F3485AB88909C1579A0D7F4A7BBDE783641DC7FAB3AF84BC83A56CD3C3DE2DCDEA5862C9BE9F6F261D3C9CB20CE6B$
$k = 2$
$g = 4$
$h = 9$

Table 10.10.: Group  $\mathbb{G}_q \subset \mathbb{Z}_p^*$  for security level  $\lambda = 3$  with default generators  $g$  and  $h$ .

$p_1 = 2$	$p_{11} = 89$	$p_{21} = 167$	$p_{31} = 313$	$p_{41} = 457$	$p_{51} = 577$
$p_2 = 3$	$p_{12} = 101$	$p_{22} = 173$	$p_{32} = 317$	$p_{42} = 461$	$p_{52} = 593$
$p_3 = 7$	$p_{13} = 103$	$p_{23} = 181$	$p_{33} = 331$	$p_{43} = 467$	$p_{53} = 599$
$p_4 = 11$	$p_{14} = 109$	$p_{24} = 199$	$p_{34} = 367$	$p_{44} = 479$	$p_{54} = 607$
$p_5 = 13$	$p_{15} = 113$	$p_{25} = 211$	$p_{35} = 379$	$p_{45} = 491$	$p_{55} = 619$
$p_6 = 31$	$p_{16} = 127$	$p_{26} = 229$	$p_{36} = 383$	$p_{46} = 499$	$p_{56} = 643$
$p_7 = 61$	$p_{17} = 131$	$p_{27} = 233$	$p_{37} = 397$	$p_{47} = 503$	$p_{57} = 647$
$p_8 = 73$	$p_{18} = 139$	$p_{28} = 239$	$p_{38} = 401$	$p_{48} = 547$	$p_{58} = 659$
$p_9 = 79$	$p_{19} = 151$	$p_{29} = 251$	$p_{39} = 409$	$p_{49} = 557$	$p_{59} = 677$
$p_{10} = 83$	$p_{20} = 157$	$p_{30} = 283$	$p_{40} = 449$	$p_{50} = 563$	$p_{60} = 691$

Table 10.11.: The first 60 prime numbers in  $\mathbb{G}_q \subset \mathbb{Z}_p^*$  for  $p$  and  $q$  as defined in Table 10.10.

```

 $\hat{p}$  = 0xB7E151628AED2A6ABF7158809CF4F3C762E7160F38B4DA56A784D9045190CFEF324E
7738926CFBE5F4BF8D8D8C31D763DA06C80ABB1185EB4F7C7B5757F5958490CFD47D7C
19BB42158D9554F7B46BCED55C4D79FD5F24D6613C31C3839A2DDF8A9A276BCFBFA1C8
77C56284DAB79CD4C2B3293D20E9E5EAF02AC60ACC93ED874422A52ECB238FEEE5AB6A
DD835FD1A0753D0A8F78E537D2B95BB79D8DCAEC642C1E9F23B829B5C2780BF38737DF
8BB300D01334A0D0BD8645CBFA73A6160FFE393C48CBBBCA060F0FF8EC6D31BEB5CCEE
D7F2F0BB088017163BC60DF45A0ECB1BCD289B06CBBFEA21AD08E1847F3F7378D56CED
94640D6EF0D3D37BE67008E186D1BF275B9B241DEB64749A47DFDFB96632C3EB061B64
72BBF84C26144E49C2D04C324EF10DE513D3F5114B8B5D374D93CB8879C7D52FFD72BA
0AAE7277DA7BA1B4AF1488D8E836AF14865E6C37AB6876FE690B571121382AF341AFE9
4F790F02FA1BCE9C73886B4C0ACABDC3DD14E0D8C955577C9764844038771FC25F84BB

 $\hat{q}$  = 0xB7E151628AED2A6ABF7158809CF4F3C762E7160F38B4DA56A784D9045190D05D

 $\hat{k}$  = 0xFFFFFFFFFFFFFFFFFFFFFFFFFFFFFFFFFFFFFFFFFFFFFFFFFFFFFFFFFFFFFFFF67215E
C15D7BB8A7D7B5CB2294EFCAA4C7B3C6906FC93847CD5FEFF6F1F10C1400310C2150C4
450843B67D7B0184C0A9B71708B657001B502DFAC3E8E29D3102610EB5B1D9AD470F0E
FBC232F5025A3D88C58E70D9D2097C5E4E081BBFEE2373A9B5076970B38F6865D03E16
293DBBBCA1B85E3FC5412F7262643B08A2A4CFA5EA43F5F8C9D9986B88155CEA5EC971
5322344FF714C84F18D0B19772C421923C7E2CD2A6FE1000FBFCB4BBBBACEBAAF74C38
CBC29EE75521F18B03C9816975D948F177476F6EBD8816152A0FECEA7DD6EFOAB7B6A0
99617F82337346BDFC1CA47586EADF125A9DA7C1D960DDECDE399A37D7470FEFBED940
3A4EC70A5841F41F60E3E0D40D70B1A5970EBEC446DF220714E83349462754D5C81F16
FCC5ED708EBC21C36C0F3D494E04C15E3C275C18A562BADDAA0293ADE9075FAA254E965
E73402

 $\hat{g}$  = 0x47DAD70733EFE399D1AFF4FE387250218BB88FD5F4040C31851AE1DF0985D0019950
A958710C6B935B6B3BB45C278381DC5883CC933C5B7052D3BC8C77D746E3D1FB2B7EF3
630C1014417D2F83BEAD0E1F4DFD986104CDF16C4AEC33BB5906C8149C83E6C5B8837E
12AB32E73A69C4ABEB0B014FFF1FBB3173EAD73A1404DAEDF52F62D605D37879001248
29751320FEDAA1F5B2D90FB846C7EB7815193E5C2460F93A3A5D16FB7A3DBAC9CE31B7
517D2F88D530E61D06B529A43A0806F6A931247C9166C32CC9BAA019823528D3F156B6
0ECE5DA9A6D60148661F59670AD98A1B8EAFEBBC4A68D8A5D3F29105FD33D994751A9AD
8E0EB7367D5BFE7A2F082981869FA2F177C472D1988844E4DA58170BB3DDE9DFB2E61D
C06FA5249C3200CD3BBBF24D5C257879CB23D7931ED4AD1F9FA168B38FAA3C6DB89AA9
D89BB6DB3F47BF1BE57856C12AD2FD708A932DC4C91A48E662B37C4076A5D2BE54AC80
0EC1E6A13E1FC8EB61CA52E5D7B7608483E3BC225FBC62456AB46E39DA3CF45AB11A50

```

Table 10.12.: Group  $\mathbb{G}_q \subset \mathbb{Z}_p^*$  for security level  $\lambda = 3$  with default generator  $\hat{g}$ .

# 11. Usability

For the codes printed on the voting cards and displayed to the voters on their voting device, suitable alphabets need to be fixed. Since the actual choice of an alphabet has a great impact on the system's usability, we will propose and discuss in Section 11.1 several possible alphabets that are commonly used for such purposes. Independently of the chosen alphabets, we will see that for reaching the desired security levels, very long voting and confirmation codes need to be entered by the voters. This creates a usability problem, for which we do not have an optimal solution at hand. Instead, we propose in Section 11.2 various possible workarounds, which each has its own strengths and weaknesses.

## 11.1. Alphabets and Code Lengths

In this section, we specify several alphabets and discuss—based on their properties—their benefits and weaknesses for each type of code. The main discriminating property of the codes is the way of their usage. The voting and confirmation codes need to be entered by the voters, whereas the verification and finalization codes are displayed to the voters for comparison only. Since entering codes by users is an error-prone process, it is desirable that the chance of misspellings is as small as possible. Case-insensitive codes and codes not containing homoglyphs such as '0' and 'O' are therefore preferred. We call an alphabet not containing such homoglyphs *fail-safe*.

In Table 11.1, we list some of the most common alphabets consisting of Latin letters and Arabic digits. Some of them are case-insensitive and some are fail-safe. The table also shows the entropy (measured in bits) of a single character in each alphabet. The alphabet  $A_{62}$ , for example, which consists of all 62 alphanumeric characters (digits 0–9, upper-case letters A–Z, lower-case letters a–z), does not provide case-insensitivity or fail-safety. Each character of  $A_{62}$  corresponds to  $\log 62 = 5.95$  bits of entropy. Note that the Base64 alphabet  $A_{64}$  requires two non-alphanumeric characters to reach 6 bits of entropy.

Another special case is the last alphabet in Table 11.1, which contains  $6^5 = 7776$  different English words from the new *Diceware wordlist* of the Electronic Frontier Foundation.<sup>1,2</sup> The advantage of such a large alphabet is its relatively high entropy of almost 13 bits per word. Furthermore, since human users are well-trained in entering words in a natural language, entering lists of such words is less error-prone than entering codes consisting of random characters. In case of using the Diceware wordlist, the length of the codes is measured in number of words rather than number of characters. Note that analogous Diceware wordlists of equal size are available in many different languages.

---

<sup>1</sup>See <http://world.std.com/~reinhold/diceware.html>.

<sup>2</sup>See <https://www.eff.org/deeplinks/2016/07/new-wordlists-random-passphrases>.

Name	Alphabet	Case-insensitive	Fail-safe	Bits per character
Decimal	$A_{10} = \{0, \dots, 9\}$	•	•	3.32
Hexadecimal	$A_{16} = \{0, \dots, 9, A, \dots, F\}$	•	•	4
Latin	$A_{26} = \{A, \dots, Z\}$		•	4.70
Alphanumeric	$A_{32} = \{0, \dots, 9, A, \dots, Z\} \setminus \{0, 1, I, O\}$	•	•	5
	$A_{36} = \{0, \dots, 9, A, \dots, Z\}$	•		5.17
	$A_{57} = \{0, \dots, 9, A, \dots, Z, a, \dots, z\} \setminus \{0, 1, I, O, l\}$		•	5.83
	$A_{62} = \{0, \dots, 9, A, \dots, Z, a, \dots, z\}$			5.95
Base64	$A_{64} = \{A, \dots, Z, a, \dots, z, 0, \dots, 9, =, /\}$			6
Diceware	$A_{7776} = \{\text{"abacus"}, \dots, \text{"zoom"}\}$	•	•	12.92

Table 11.1.: Common alphabets with different sizes and characteristics. Case-insensitivity and fail-safety are desirable properties to facilitate flawless user entries.

In Section 4.2, we have discussed methods for converting integers and byte arrays into strings of a given alphabet  $A = \{c_1, \dots, c_N\}$  of size  $N \geq 2$ . The conversion algorithms depend on the assumption that the characters in  $A$  are totally ordered and that a ranking function  $rank_A(c_i) = i - 1$  representing this order is available. We propose to derive the ranking function from the characters as listed in Table 11.1. In the case of  $A_{16}$ , for example, this means that the ranking function looks as follows:

$c_i$	0	1	2	3	4	5	6	7	8	9	A	B	C	D	E	F
$rank_{A_{16}}(c_i)$	0	1	2	3	4	5	6	7	8	9	10	11	12	13	14	15

All other ranking functions are defined in exactly this way. In case of  $A_{32}$  and  $A_{57}$ , the removed homoglyphs are simply skipped in the ranking, i.e., '2' becomes the first character in the order. Note that the proposed order for  $A_{64}$  is consistent with the official MIME Base64 alphabet (RFC 1421, RFC 2045).

### 11.1.1. Voting and Confirmation Codes

For the voting and confirmation codes, which are entered by the voters during vote casting, we consider the six alphabets from Table 11.1 satisfying fail-safety. For the security levels  $\lambda \in \{0, 1, 2, 3\}$  introduced in the beginning of this chapter, Table 11.2 shows the resulting code lengths for these alphabets. We propose to satisfy the constraints for corresponding upper bounds  $\hat{q}_x$  and  $\hat{q}_y$  by setting them to  $2^{2\tau-1}$ , the smallest  $2\tau$ -bit integer:

$$\hat{q}_x = \hat{q}_y = \begin{cases} 2^7, & \text{for } \lambda = 0, \\ 2^{159}, & \text{for } \lambda = 1, \\ 2^{223}, & \text{for } \lambda = 2, \\ 2^{255}, & \text{for } \lambda = 3. \end{cases}$$

By looking at the numbers in Table 11.2, we see that the necessary code lengths to achieve the desired security strength are problematical from a usability point of view. The case-insensitive Diceware alphabet  $A_{7776}$  with code lengths between 13 and 20 words seems to be one of the best choices, but it still not very practical. We will continue the discussion of this problem in Section 11.2.

Security Level $\lambda$	Security Strength $\tau$	Required bit length	$\ell_X, \ell_Y$					
			$A_{10}$	$A_{16}$	$A_{26}$	$A_{32}$	$A_{57}$	$A_{7776}$
0	4	8	3	2	2	2	2	1
1	80	160	49	40	35	32	28	13
2	112	224	68	56	48	45	39	18
3	128	256	78	64	55	52	44	20

Table 11.2.: Lengths of voting and confirmation codes for different alphabets and security levels.

### 11.1.2. Verification and Finalization Codes

According to the constraints of Table 6.1 in Section 6.3.1, the length of the verification and finalization codes are determined by the deterrence factor  $\epsilon$ , the maximal number of candidates  $n_{\max}$ , and the size of the chosen alphabet. For  $n_{\max} = 1678$  and security levels  $\lambda \in \{0, 1, 2, 3\}$ , Table 11.3 shows the resulting code lengths for different alphabets and different deterrence factors  $\epsilon = 1 - 10^{-(\lambda+2)}$ . This particular choice for  $n_{\max}$  has two reasons. First, it satisfies the use cases described in Section 2.2 with a good margin. Second, it is the highest value for which  $L_R = 3$  bytes are sufficient in security level  $\lambda = 2$ .

Security Level $\lambda$	Deterrence Factor $\epsilon$	$L_R$	$\ell_R$						$L_F$	$\ell_F$					
			$A_{10}$	$A_{16}$	$A_{26}$	$A_{36}$	$A_{62}$	$A_{64}$		$A_{10}$	$A_{16}$	$A_{26}$	$A_{36}$	$A_{62}$	$A_{64}$
0	99%	3	8	6	6	5	5	4	1	3	2	2	2	2	2
1	99.9%	3	8	6	6	5	5	4	2	5	4	4	4	3	3
2	99.99%	3	8	6	6	5	5	4	2	5	4	4	4	3	3
3	99.999%	4	10	8	7	7	6	6	3	8	6	6	5	5	4

Table 11.3.: Lengths of verification and finalization codes for different alphabets and security levels. For the maximal number of candidates, we use  $n_{\max} = 1678$  as default value.

In the light of the results of Table 11.3 for the verification codes, we conclude that the alphabet  $A_{64}$  (Base64) with verification codes of length  $\ell_R = 4$  in most cases seems to be a good compromise between security and usability. Since  $n$  verification codes are printed on the voting card and  $k$  verification codes are displayed to the voter, they should be as small as possible for usability reasons. On the other hand, since only one finalization code appears on every voting card, it would probably not matter much if they were slightly longer. Any of the proposed alphabets seems therefore appropriate. To make finalization codes look different

from verification codes, we propose to use alphabet  $A_{10}$ , i.e., to represent finalization codes as 5-digit numbers for  $\lambda \in \{1, 2\}$  or as 8-digit numbers for  $\lambda = 3$ .

## 11.2. Proposals for Improved Usability

According to current recommendations, 112 bits is the minimal security strength for cryptographic applications. In terms of group sizes, key lengths, and output length of hash algorithms, this corresponds to 224 bits. In our protocol, this means that in order to authenticate during voter casting, voters need to enter at least  $2\tau = 224$  bits of entropy twice, once for the voting code  $x$  and once for the confirmation code  $y$ . According to our calculations in the previous section, this corresponds to 39 characters from a 57-character alphabet or equivalently to 18 words from the Diceware word list. Clearly, asking voters to enter such long strings creates a huge usability problem.

Two of the most obvious approaches or improving the usability of the authentication mechanism are the following:

- Since voting and confirmation codes must only sustain attacks before or during the election period, reducing their lengths to 160 bits (80 bits security) or less could possibly be justified. The general problem is that such attacks can be conducted offline as soon as corresponding public credentials are published by the election authorities (see second step in Prot. 7.1). In offline attacks, the workload can be distributed to a large amount of CPUs, which execute the attack in parallel. While breaking the DL problem is still very expensive for 160-bit logarithms (and 1024-bit moduli), especially if multiple discrete logarithms need to be found simultaneously, we do not recommend less than 80 bits security. Note that this number is expected to increase in the future.
- Scanning a 2D barcode containing the necessary amount of bits instead of entering them over the keyboard—for example using the voter’s smartphone—may be another suitable approach, but probably not if an additional device with some special-purpose software installed is required to perform the scanning process. Latest developments in web technologies even allow to the use of built-in cameras directly from the web browser, but this will only work for machines with a built-in camera and an up-to-date web browser installed. We recommend considering this approach as an optional feature, but not yet as a general solution for everyone.

To conclude, the usability of the protocol’s authentication mechanism remains a critical open problem. For finding a more suitable solution, we see two general strategies. First, by making offline attacks dependent on values different from the private credentials, and second, by preventing offline attacks targeting directly the underlying DL problem. In both cases, the goal is to make brute-forcing 112-bit credentials the optimal solution for an attacker (in security level  $\lambda = 2$ ). The necessary bit lengths of the credentials would then be shortened to one half of the current bit lengths, i.e., 20 characters from a 57-character alphabet or equivalently to 9 words from the Diceware word list. This seems to be within the bounds of what is reasonable for the majority of voters. Table 11.4 gives an update of the values from Table 11.2 for different security levels and alphabets.

In the following two subsections, we describe multiple ways of achieving such a usability improvement. In all proposals, we only discuss the case of the voting credential  $x$  and

Security Level $\lambda$	Security Strength $\tau$	Required bit length	$\ell_X, \ell_Y$					
			$A_{10}$	$A_{16}$	$A_{26}$	$A_{32}$	$A_{57}$	$A_{7776}$
0	4	4	2	1	1	1	1	1
1	80	80	25	20	18	16	14	7
2	112	112	34	28	24	23	20	9
3	128	128	39	32	28	26	22	10

Table 11.4.: Lengths of voting and confirmation codes for different alphabets and security levels by reducing the required bit length from  $2\tau$  to  $\tau$  bits.

assume that the confirmation credential  $y$  is treated equally. The approach presented in the first subsection does not require additional communication during the protocol execution, but it is based on *bilinear mappings*, which requires rather complex mathematics. Three other approaches are presented in the second subsection, in which an additional channel from the printing authority to the bulleting board is required. We summarize the advantages and disadvantages of all approaches in Section 11.2.3.

### 11.2.1. Approach 1: Using Bilinear Mappings

This approach is highly compatible with the protocols presented in Chapter 6. It only substitutes the cryptographic methods and underlying mathematics of the authentication mechanism. It is based on a *bilinear mapping*  $\phi : G_1 \times G_2 \rightarrow H$  between groups  $(G_1, +, -, 0)$ ,  $(G_2, +, -, 0)$  and  $(H, \times, ^{-1}, 1)$  satisfying three properties:

- Bilinearity:  $\phi(x_1 + x_2, y) = \phi(x_1, y) \times \phi(x_2, y)$  holds for all values  $x_1, x_2 \in G_1$  and  $y \in G_2$ ; symmetrically,  $\phi(x, y_1 + y_2) = \phi(x, y_1) \times \phi(x, y_2)$  holds for all values  $x \in G_1$  and  $y_1, y_2 \in G_2$ ;
- Non-degeneracy:  $\phi(x, y) \neq 1$  holds for some values  $x \in G_1$  and  $y \in G_2$ ;
- Computability:  $\phi(x, y)$  can be computed efficiently for all values  $x \in G_1$  and  $y \in G_2$ .

Among other things, bilinearity implies  $\phi(ax, y) = \phi(x, y)^a$ ,  $\phi(x, by) = \phi(x, y)^b$ , and therefore  $\phi(ax, bz) = \phi(x, y)^{ab}$ . In the special case of  $G = G_1 = G_2$ , called *symmetric pairing*, this property allows to solve the DDH problem in  $G$  (but not in  $H$ ).<sup>3</sup> This seems to be a technical subtlety, but it opens the door for a special cryptographic discipline called *pairing-based cryptography*, which has numerous applications in different areas. We use it here to define an identification scheme with sufficiently short private credentials.

**Pairing-Based Identification Scheme.** Let  $q = |G|$  be the order of  $G = G_1 = G_2$  and  $g_1, g_2 \in G$  two independent generators. For generating a private credential of length  $\ell \leq \|q\|$ , a random value  $x \in \{0, \dots, 2^\ell - 1\}$  is chosen uniformly at random. The corresponding public credential is a pair  $\hat{x} = (g_1^{r_1}, g_2^{r_2})$ , where  $r_1 \in \mathbb{Z}_q$  is picked uniformly at random from the whole range of possible values and  $r_2 = r_1 + x \bmod q$  is derived from  $r_1$  and  $x$ . For such a

<sup>3</sup>For values  $x, ax, bx, cx \in G$ , deciding if  $ab = c$  is equivalent to checking  $\phi(ax, bx) = \phi(x, cx)$ .

public credential  $\hat{x} = (\hat{x}_1, \hat{x}_2) \in G^2$ , successful identification is linked to someone's ability of generating a fresh pair  $\hat{x}' = (\hat{x}'_1, \hat{x}'_2)$  satisfying

$$\phi\left(\frac{\hat{x}_1}{\hat{x}'_1}, g_2\right) = \phi\left(g_1, \frac{\hat{x}_2}{\hat{x}'_2}\right).$$

Note that for values  $r'_1 = \log_{g_1} \hat{x}'_1$  and  $r'_2 = \log_{g_2} \hat{x}'_2$ , this equation can be rewritten as

$$\phi(g_1, g_2)^{r_1 - r'_1} = \phi(g_1, g_2)^{r_2 - r'_2},$$

which implies  $r_1 - r'_1 = r_2 - r'_2$  and therefore  $r_2 - r_1 = r'_2 - r'_1 = x$ . Thus, knowing  $x$  is sufficient for generating suitable pairs  $(\hat{x}'_1, \hat{x}'_2) = (g_1^{r'_1}, g_2^{r'_2})$  satisfying the above condition, simply by selecting an arbitrary  $r'_1 \in \mathbb{Z}_q$  and computing  $r'_2 = r'_1 + x \pmod q$  (or vice versa, by selecting  $r'_2 \in \mathbb{Z}_q$  and computing  $r'_1 = r'_2 - x \pmod q$ ).

To avoid that suitable pairs  $(\hat{x}'_1, \hat{x}'_2)$  can be found without knowing  $x$ , for example by computing  $(\hat{x}'_1, \hat{x}'_2) = (\hat{x}_1, \hat{x}_2) \times (g_1^{r'_1}, g_2^{r'_2})$  for arbitrary values  $r' \in \mathbb{Z}_q$ , it is important to demonstrate the freshness of  $(\hat{x}'_1, \hat{x}'_2)$  by proving knowledge of  $r'_1$  and  $r'_2$ . Such a proof of knowledge can be constructed as a composition of two Schnorr identification proofs (see Section 5.4). In a non-interactive setting, a proof transcript

$$\pi = \text{NIZKP}[(r'_1, r'_2) : \hat{x}_1 = g_1^{r'_1} \wedge \hat{x}_2 = g_2^{r'_2}]$$

must therefore be presented along with  $\hat{x}' = (\hat{x}'_1, \hat{x}'_2)$ , where  $\pi = (t_1, t_2, s_1, s_2) \in G^2 \times \mathbb{Z}_q^2$  consists of four values. As a consequence, identifying the holder of the private credential  $x$  according to this scheme requires two steps: checking the above condition relative to  $\hat{x} = (\hat{x}_1, \hat{x}_2)$  and  $\hat{x}' = (\hat{x}'_1, \hat{x}'_2)$  and verifying the validity of  $\pi$ . Note that computing the bilinear mapping  $\phi$  is only necessary in the first verification step, but not for generating  $\hat{x}'$  and  $\pi$ .

Consider multiple private credentials  $x_1, \dots, x_s \in \mathbb{Z}_q$  with corresponding public credentials  $\hat{x}_i = (\hat{x}_{i,1}, \hat{x}_{i,2})$ . By computing the sum and the product of these values, we obtain a new valid pair

$$(x, \hat{x}) = \left(\sum_i x_i \pmod q, \prod_i \hat{x}_i\right) = \left(\sum_i x_i \pmod q, \left(\prod_i \hat{x}_{i,1}, \prod_i \hat{x}_{i,2}\right)\right)$$

of private and public credentials. This property is similar to the Schnorr identification scheme (see Section 6.4.4), in which multiple private and public credentials can be aggregated without considerably increasing the length of the private credential (roughly by  $\log s$  bits only).

**Protocol Adjustments.** The above identification scheme could be used to replace the Schnorr identification in the protocol such that the general information flow remains exactly the same. Minor protocol adjustments result from changing the underlying mathematics. First of all, to represent a public credentials  $\hat{x} = (\hat{x}_1, \hat{x}_2)$ , we require now two group elements from  $G$  instead of one group element from  $\mathbb{G}_{\hat{q}}$ . Since all known bilinear mappings operate on elliptic curves, such group elements are points consisting of two coordinates from the underlying finite field. In the case of the *Weil pairing*

$$\phi : E(\mathbb{F}_{p^k})[q] \times E(\mathbb{F}_{p^k})[q] \rightarrow \mathbb{F}_{p^k}[q],$$

which maps two elements from a  $q$ -order subgroup of an elliptic curve  $E(\mathbb{F}_{p^k})$  over an extension field  $\mathbb{F}_{p^k}$  into an element of a  $q$ -order subgroup of  $\mathbb{F}_{p^k}$ , where  $k > 1$  denotes a small *embedding factor* (typically  $k \in \{6, \dots, 12\}$ ), these coordinates are field elements of  $\mathbb{F}_{p^k}$ , which can be represented each by a  $k$ -tuple of values from  $\mathbb{F}_p$  [18]. Therefore, we need four such coordinates (i.e.,  $4k$  values from  $\mathbb{F}_p$ ) in total to represent  $\hat{x} \in E(\mathbb{F}_{p^k})[q] \times E(\mathbb{F}_{p^k})[q]$ . The same holds for the value  $\hat{x}' \in E(\mathbb{F}_{p^k})[q] \times E(\mathbb{F}_{p^k})[q]$  generated during voter identification. Similarly, for representing the generators  $g_1, g_2 \in E(\mathbb{F}_{p^k})[q]$  and the commitments included in the proof transcript  $\pi$ , we need  $2k$  values from  $\mathbb{F}_p$  in each case. Note that  $p$  and  $q$  as used in this context denote much smaller prime numbers than the ones used elsewhere in this document. To achieve  $\tau$  bits of security,  $2\tau$  bits are sufficient for both  $p$  and  $q$ , and  $\ell = \tau$  bits are sufficient for  $x$ .

As a consequence, the main protocol change for the voting client is the computation of  $\hat{x}'$  and  $\pi$  during vote casting, which requires implementing elliptic curve computations on the client side. For the election authorities, generating the shares of  $\hat{x}$  is the main change in the pre-election phase. During vote casting, the main change consists in checking the above condition relative to  $\hat{x}$  and  $\hat{x}'$  (which involves computing the bilinear map twice) and verifying the proof transcript  $\pi$ . For the printing authorities, computations relative to the private credential  $x$  remain the same.

### 11.2.2. Approach 2: Extending the Printing Authority

The appendix of the Federal Chancellery Ordinance on Electronic Voting (VEleS) explicitly allows an additional communication channel from the printing authority back to the “system” [4, Section 4.1]. In the protocol presented in this paper, using this channel has been avoided for multiple reasons, but most importantly for restricting the printing authority’s responsibility to their main task of printing the voting cards and sending them to the voters. Using this additional channel means to enlarge the trust assumptions towards the printing authority. Recall that in our adversary model, the printing authority is the only fully trustworthy party, i.e., implementing the printing authority is already a very delicate and difficult problem. Therefore, further increasing the printing authority’s responsibility should always be done as moderately as possible. Unfortunately, we have not yet found a single best solution.

Below, we propose three different protocol modifications, which all assume that the printing authority can publish data on the bulletin board prior to an election. In each of the proposed protocol modifications, we manage to reduce the length of the private voting and confirmation codes from  $2\tau$  bits to  $\tau$  bits. As discussed in Section 7.4 for the general case, we require the data sent over this channel to be digitally signed by the printing authority, and therefore that a certificate for the printing authority’s public signature key is available to everyone. Figure 11.1 shows the extended communication model.

**Approach 2a:** The first approach is based on the observation that a symmetric encryption key of length  $\tau$  is sufficient for achieving a security strength of  $\tau$  bits, for example when using AES. Therefore, instead of printing a  $2\tau$ -bit voting credential  $x_i \in \mathbb{Z}_{\hat{q}_x}$  to the voting card of voter  $i$  (see Table 6.1 and Section 11.1.1 for more details on system parameters and their bit lengths), the printing authority selects a secret symmetric encryption key  $k_i \in \mathbb{B}^\tau$

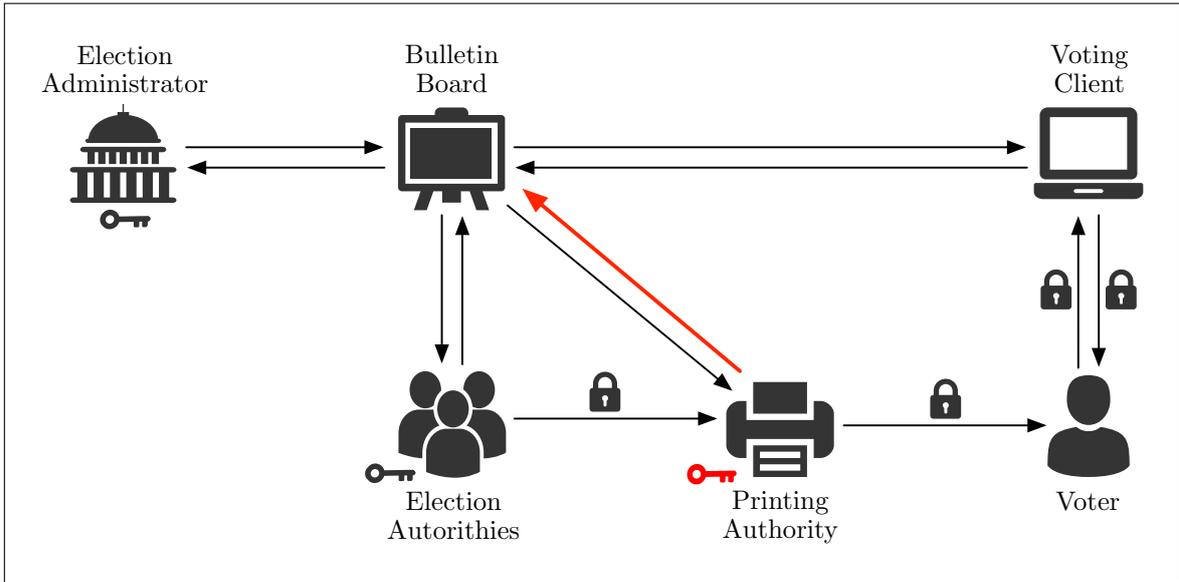


Figure 11.1.: Overview of the parties and channels in the extended communication model. Compared to Figure 6.1, it contains an additional channel from the printing authority to the bulletin board and the printing authority’s signature key.

of length  $\tau$ , prints  $k_i$  to the voting card, encrypts  $x_i$  using  $k_i$  into  $[x_i] \leftarrow \text{Enc}_{k_i}(x_i)$ , and sends the encryption  $[x_i]$  to the bulletin board. At the end of the pre-election phase, a list  $([x_1], \dots, [x_{N_E}])$  of such encrypted private voting credentials is available on the bulletin board, one for each eligible voter. During the voting process, voter  $i$  enters  $k_i$  as printed on the voting card to the voting client, which then retrieves  $[x_i]$  from the bulletin board and decrypts  $[x_i]$  into  $x_i \leftarrow \text{Dec}_{k_i}([x_i])$ . Finally,  $x_i$  is used to authenticate voter  $i$  as an eligible voter as before. Note that for solving the same usability problem in another system proposed for the Swiss context, exactly this idea has been proposed in [27, Section 6.1].

The most problematic point in this approach is to let the printing authority generate critical keying material. For this, a reliable randomness source is necessary. Otherwise, an attacker might be capable of reproducing the same keying material and thus fully break the integrity of the system without being noticed. Attributing the random generation task to the printing authority is therefore in conflict with the above-mentioned general principle of increasing its responsibility as moderately as possible.

**Approach 2b:** This approach is an adaption of the previous one. The main change to the protocol is the same, i.e., the private credential  $x_i$  is transported in encrypted form to the voting client via the bulletin board, whereas the secret decryption key is transported to the voter via the voting card. However, instead of letting the printing authority pick the secret encryption key  $k_i$  at random, we propose to derive it from the private credential  $x_i$  by applying a *key derivation function* (KDF). The idea for this is the observation that a high-entropy  $2\tau$ -bit voting credential contains enough entropy for extracting a  $\tau$ -bit secret encryption key.

We propose to use the HMAC-based standard HKDF, which is designed according to the *extract-then-expand* approach. It offers the option of adding a random salt  $s_i$  and some

contextual information  $c$  to each generated key [40, 39]. Therefore, we let the printing authority compute a secret key  $k_i \leftarrow \text{HKDF}_\tau(x_i, s_i, c)$  of length  $\tau$  bits, which is used to encrypt  $x_i$ . The random salt is published on the bulletin board along with  $[x_i]$ , and  $c$  is a string which depends on the unique election identifier  $U$ . The voting client, upon retrieving  $[x_i]$  and  $s_i$  from the bulletin board and decrypting  $[x_i]$  using  $k_i$ , can additionally check the validity of the secret key  $k_i = \text{HKDF}_\tau(x_i, s_i, c)$ . This check is very useful for detecting a cheating printing authority. Note that since this check requires knowledge of  $k_i$ , it can only be performed the voting client. If the check fails, the voting procedure must be aborted.

**Approach 2c:** In this approach, we reverse the role of the key derivation function in the previous approach. Here, the KDF is used to derive a  $2\tau$ -bit value  $x'_i = \text{HKDF}_{2\tau}(x_i, s_i, c)$  from a  $\tau$ -bit private voting credential  $x_i \in \mathbb{Z}_{\hat{q}_x}$ . This means that the constraint  $\|\hat{q}_x\| \geq 2\tau$  from Table 6.1 is relaxed into  $\|\hat{q}_x\| \geq \tau$ . Like in the general protocol, the private credentials  $x_i$  are generated by the election authorities in a distributed manner. Corresponding shares  $x_{ij}$  are transmitted to the printing authority, which then applies the KDF to the aggregated value. The main difference here is that the public voting credential  $\hat{x}_i = \hat{g}^{x'_i} \bmod \hat{p}$  is now computed by the printing authority based on  $x'_i$ . The printing authority is also responsible for publishing this value on the bulletin board, along with the random salt  $s_i$ . As in the general protocol, the voter enters  $x_i$  into the voting client, which then retrieves  $s_i$  from the bulletin board to compute  $x'_i = \text{HKDF}_{2\tau}(x_i, s_i, c)$ . Finally, the Schnorr identification is performed relative to  $\hat{x}_i$  (using  $x'_i$  instead of  $x_i$ ).

The problem with this approach so far is that the printing authority may use voting credentials different from the values  $x_i$  obtained from the election authorities. Again, this is not a problem as long as the printing authority is fully trustworthy (which is the case in our adversary model), but the potential of such undetectable protocol deviations assigns unnecessarily large responsibilities to the printing authority. This problem can be mitigated by letting the election authorities publish their shares  $x_{ij}$  of the value  $x_i$  in response to a successful identification. The correctness of  $\hat{x}_i$  and therefore the proper behavior of the printing authority can then be publicly verified for each submitted vote. The effect that  $x_i$  does no longer remain secret after submitting a vote is in contrast to the general protocol and the three approaches presented above.

### 11.2.3. Comparison of Methods

In the previous subsection, we presented four different methods to mitigate the aforementioned usability problem. In each case, the number of entropy bits for a voter to enter is reduced from  $2\tau$  to  $\tau$  bits. However, this improvement comes at a price. Since introducing an absolute scale for comparing these prices is rather difficult, we prefer to give an overview of the differences, strengths, and weaknesses of each approach rather than selecting a single winner. At the end of this section, our analysis allows us to give some general recommendations.

A first overview of the proposed methods is given in Table 11.5, which summarizes the necessary calculations in each approach and compares them to the current protocol. The overview is restricted to calculations relative to the private and public voting credentials, but exactly the same calculations are necessary to deal with corresponding confirmation

credentials. The table shows for example the similarity between Approach 1 and the current protocol, and also the similarity between Approach 2a and Approach 2b. Note that selecting and aggregating the shares  $x_{ij}$  of the private voting credential  $x_i \in \mathbb{Z}_{\hat{q}_x}$  looks identical in all four approaches, but the selected values are not equally long. In Approaches 2a and 2b, they consist of at least  $2\tau$  bits (the same as in the current protocol), whereas in Approaches 1 and 2c, they consist of  $\tau$  bits. This difference results from relaxed restrictions relative to the upper bound  $\hat{q}_x$  in two of the four cases.

Current Protocol	Approach 1	Approach 2a	Approach 2b	Approach 2c
		$x_{ij} \in_R \mathbb{Z}_{\hat{q}_x} \quad x_i \leftarrow \sum_j x_{ij}$		
–	–	$k_i \in_R \mathbb{B}^\tau$	$s_i \in_R \mathbb{B}^\tau$	$s_i \in_R \mathbb{B}^\tau$
–	–		$k_i \leftarrow \text{HKDF}_\tau(x_i, s_i, c)$	$x'_i \leftarrow \text{HKDF}_{2\tau}(x_i, s_i, c)$
–	–	$[x_i] \leftarrow \text{Enc}_{k_i}(x_i), x_i \leftarrow \text{Dec}_{k_i}([x_i])$		–
$\hat{x}_{ij} \leftarrow \hat{g}^{x_{ij}}$	$\hat{x}_{ij} \leftarrow (g_1^r, g_2^{r+x_{ij}})$	$\hat{x}_{ij} \leftarrow \hat{g}^{x_{ij}}$		$\hat{x}_i \leftarrow \hat{g}^{x'_i}$
$\hat{x}_i \leftarrow \prod_j \hat{x}_{ij}$				
–	$\hat{x}'_i \leftarrow (g_1^{r'}, g_2^{r'+x_i})$	–		–

Table 11.5.: Necessary computations in each of the four proposed methods compared to the current protocol. Only the case of the voting credentials is shown. Similar computations are necessary for the confirmation credentials.

An even more detailed overview of corresponding protocol processes is given in Table 11.6. It exposes the augmented responsibility assigned to the printing authority in Approaches 2a, 2b, and 2c. In all three cases, this involves generating random values and sending some data to the bulletin board. This is the main disadvantage in comparison to both the current protocol and Approach 1. Note that generating a random salt  $s_i$  (which is only used for making pre-computations of brute-force attacks more expensive) is much less delicate than generating a random encryption key  $k_i$ . Compared to all other approaches, this is the main disadvantage of Approach 2a, which does not allow to detect an attack against the random key generation process. Since a printing authority with augmented responsibility is more likely to attract attacks of all kinds, it is important that a corrupt printing authority could at least be detected. In Approaches 2b and 2c, corresponding tests can be implemented into the voting client or as part of the universal verification process (see explanations given in the previous subsection).

Something that is not visible in Tables 11.5 and 11.6 is the complex mathematics required to implement the bilinear mapping in Approach 1, and also the fact that the proposed identification scheme has not yet been described in a scientific publication. In other words, it is not yet an established cryptographic scheme with formally proven security properties, i.e., further research will be necessary for achieving this. These are the two main weaknesses of Approach 1.

Compared to the current protocol, a subtle weakness of all four approaches is the fact that entering the voter index  $i$  becomes mandatory. In the current protocol, entering  $i$  appears in Prot. 7.4 for obtaining the correct voting page, but the role of  $i$  as a unique identifier could in principle be taken over by the public voting credential  $\hat{x}_i$ , which can be derived from  $x_i$  alone. Unfortunately, this is no longer the case in any of the four proposed approaches. In Approach 1,  $\hat{x}_i$  is non-deterministic and can therefore not be reconstructed without knowing its randomness. In all other approaches,  $\hat{x}_i$  can be reconstructed from  $x_i$ , but knowing  $i$  is necessary for retrieving the right values  $[x_i]$  and  $s_i$  from the bulletin board, which are needed to derive  $x_i$ .<sup>4</sup>

Protocol Phase	Party	Task	Current protocol	Approach 1	Approach 2a	Approach 2b	Approach 2c
7.1	EA <sub>j</sub>	Select at random, send to PA	$x_{ij}$	$x_{ij}$	$x_{ij}$	$x_{ij}$	$x_{ij}$
		Compute and send to BB	$\hat{x}_{ij}$	$\hat{x}_{ij}$	$\hat{x}_{ij}$	$\hat{x}_{ij}$	–
		Retrieve from BB	$(\hat{x}_{ij})$	$(\hat{x}_{ij})$	$(\hat{x}_{ij})$	$(\hat{x}_{ij})$	–
		Compute	$\hat{x}_i$	$\hat{x}_i$	$\hat{x}_i$	$\hat{x}_i$	–
7.2	PA	Select at random	–	–	$k_i$	$s_i$	$s_i$
		Compute	$x_i$	$x_i$	$x_i, [x_i]$	$x_i, k_i, [x_i]$	$x_i, x'_i, \hat{x}_i$
		Send to BB	–	–	$[x_i]$	$s_i, [x_i]$	$s_i, \hat{x}_i$
		Send to V <sub>i</sub>	$i, x_i$	$i, x_i$	$i, k_i$	$i, k_i$	$i, x_i$
7.4	V <sub>i</sub>	Enter into VC <sub>i</sub>	$i, x_i$	$i, x_i$	$i, k_i$	$i, k_i$	$i, x_i$
7.5	VC <sub>i</sub>	Retrieve from BB	–	–	$[x_i]$	$s_i, [x_i]$	$s_i$
		Check integrity of	–	–	–	$k_i, x_i, s_i$	–
	EA <sub>j</sub>	Compute	$\pi$	$\hat{x}'_i, \pi$	$x_i, \pi$	$x_i, \pi$	$x'_i, \pi$
		Send to BB	$i, \pi$	$i, \hat{x}'_i, \pi$	$i, \pi$	$i, \pi$	$i, \pi$
EA <sub>j</sub>	Retrieve from BB	$i, \pi$	$i, \hat{x}'_i, \pi$	$i, \pi$	$i, \pi$	$i, \pi$	
	Check integrity of	–	$\hat{x}_i, \hat{x}'_i$	–	–	–	
EA <sub>j</sub>	Check validity of	$\pi$	$\pi$	$\pi$	$\pi$	$\pi$	
	Send to BB	–	–	–	–	$x_{ij}$	

Table 11.6.: Tasks to be executed by the election authorities (EA<sub>j</sub>), the printing authority (PA), the voters (V<sub>i</sub>), and the voting clients (VC<sub>i</sub>) in the different phases of the protocol.

A recapitulation of the above discussion and comparison is given in Table 11.7. It lists

<sup>4</sup>In case of Algorithm 2c, it is possible to derive  $\hat{x}_i$  from  $x_i$  without knowing  $i$ , but only if the random salt of the key derivation function is entirely omitted. As a general rule, we do not recommend using a KDF without a random salt, even if high-entropy input keying material and case-specific contextual information is available. On the other hand, we do not entirely exclude it as an option for achieving an optimal compromise between security and usability.

the major strengths and weaknesses for each of the four approaches. As mentioned before, it turns out that no single winner can be selected based on our analysis. However, since Approach 2a seems to be strictly less preferable than Approach 2b or 2c, we recommend excluding it from further consideration. For very different reasons, we also have reservations against Approach 1. The main problem there is the additional complexity for dealing with bilinear maps. Since implementing bilinear maps is known to be very difficult, describing corresponding algorithms in pseudocode be a challenge for this document.

Therefore, we conclude this discussion by recommending either Approach 2b or 2c as a possible compromise solution for solving the usability problem addressed in this section. The augmented responsibility assigned to the printing authority is clearly not very appealing, but also not excluded by the given VELeS regulations. Nevertheless, we propose to conduct further research relative to Approach 1, which is the only approach that does not augment the printing authority’s responsibility, and to keep it as a possibility for a future protocol update.

Approach	Strengths	Weaknesses
1	<ul style="list-style-type: none"> <li>– No new channel from printing authority to bulletin board</li> <li>– Information flow identical to current protocol</li> </ul>	<ul style="list-style-type: none"> <li>– Complex mathematics and implementation</li> <li>– Identification scheme not well studied (no publication, no formal security proofs)</li> <li>– Client- and server-side computations more expensive</li> <li>– Additional cryptographic parameters</li> </ul>
2a	<ul style="list-style-type: none"> <li>– Tasks executed by election authorities remain unchanged</li> </ul>	<ul style="list-style-type: none"> <li>– New channel from printing authority to bulletin board</li> <li>– Random keys generated by printing authority</li> <li>– Validity of secret keys can not be checked</li> </ul>
2b	<ul style="list-style-type: none"> <li>– Tasks executed by election authorities remain unchanged</li> <li>– Validity of secret key can be checked by voting client</li> </ul>	<ul style="list-style-type: none"> <li>– New channel from printing authority to bulletin board</li> <li>– Random salt generated by printing authority</li> </ul>
2c	<ul style="list-style-type: none"> <li>– Tasks executed by election authorities is simplified</li> <li>– Validity of private credentials can be publicly verified</li> </ul>	<ul style="list-style-type: none"> <li>– New channel from printing authority to bulletin board</li> <li>– Random salt generated by printing authority</li> <li>– Private credentials revealed after vote casting</li> </ul>

Table 11.7.: Recapitulation of major weaknesses and strength.

Part V.  
Conclusion

## 12. Conclusion

### 12.1. Recapitulation of Achievements

The system specification presented in this document provides a precise guideline for implementing the next-generation Internet voting system of the State of Geneva. It is designed to support the election use cases of Switzerland and to fulfill the requirements defined by the Federal Chancellery Ordinance on Electronic Voting (VEleS) to the extent of the full expansion stage. In Art. 2, the ordinance lists three general requirements for authorizing electronic voting. The first is about guaranteeing secure and trustworthy vote casting, the second is about providing an easy-to-use interface to voters, and the third is about documenting the details of all security-relevant technical and organizational procedures of such a system [5]. The content of this document is intended to lay the groundwork for a complete implementation of all three general requirements.

The core of the document is a new cryptographic voting protocol, which provides the following key properties based on state-of-the-art technology from the cryptographic literature:

- Votes are end-to-end encrypted from the voting client to the final tally. We use a verifiable re-encryption mix-net for breaking up the link between voters and their votes before performing the decryption.
- By comparing some codes, voters can verify that their vote has been recorded as intended. If the verification succeeds, they know with sufficiently high probability that their vote has reached the ballot box without any manipulation by malware or other types of attack. We realize this particular form of individual verifiability with an existing oblivious transfer protocol [31].
- Based on the public election data produced during the protocol execution, the correctness of the final election result can be verified by independent parties. We use digital signatures, commitments, and zero-knowledge proofs to ensure that all involved parties strictly comply with the protocol in every single step. In this way, we achieve a complete universal verification chain from the election setup all the way to the final tally.
- Every critical task of the protocol is performed in a distributed way by multiple election authorities, such that no single party involved in the protocol can manipulate the election result or break vote privacy. This way of distributing the trust involves the code generation during the election preparation, the authentication of the voters, the sharing of the encryption key, the mixing of the encrypted votes, and the final decryption.

By providing these properties, we have addressed all major security requirements of the legal ordinance (see Section 1.1). For adjusting the actual security level to current and future needs, all system parameters are derived from three principal security parameters. This way of parameterizing the protocol offers a great flexibility for trading off the desired level of security against the best possible usability and performance. The strict parametrization is also an important prerequisite for formal security proofs [15].

With the protocol description given in form of precise pseudo-code algorithms, we have reached the highest possible level of details for such a document. To the best of our knowledge, no other document in the literature on cryptographic voting protocols or in the practice of electronic voting systems offers such a detailed and complete protocol specification. With our effort of writing such a document, we hope to deliver a good example of how electronic voting systems could (or should) be documented. We believe that this is roughly the level of transparency that any electronic voting system should offer in terms of documentation. It enables software developers to link the written code precisely and systematically with corresponding parts of the specification. Such links are extremely useful for code reviewers and auditors of an implemented system.

## 12.2. Open Problems and Future Work

Some problems have not been directly addressed in this document or have not been solved entirely. We conclude this document by providing a list of such open problems with a short discussion of a possible solution in each case.

- *Secure Bulletin Board*: Throughout this document, we have assumed the existence of a robust append-only bulletin board, which is available to all protocol participants at all times. However, the implementation of a secure bulletin board is a very difficult problem on its own. The main challenge is to guarantee the consistency of the messages posted to the board without creating a single point of failure. There is a considerable amount of literature on this topic, but so far no consensus about the best approach has been reached [16, 23, 34, 35, 36, 41, 44, 51]. The problem in the context of this document is a little less critical, because copies of all submitted ballots are automatically kept by all election authorities. Lost, manipulated, or added ballots are therefore detected without any additional measures. Nevertheless, the robustness of the board is still critical for the proper functioning of the system.
- *Secure Printing*: The most critical component in our protocol is the printing authority (see Section 6.2). It is the only party that learns enough information to manipulate the election, for example by submitting ballots in the name of real voters. Printing sensitive information securely is known to be a difficult problem. The technical section of the VEleS ordinance accepts a solution based on organizational and procedural measures. Defining them, putting them in place, and supervising them during the printing process is a problem that needs to be addressed separately. This problem gets even more challenging, if one of the proposals of Section 11.2 for improved usability is implemented.
- *Privacy Attacks on Voting Device*: The assumption that no adversary will attack the voter's privacy on the voting device is a very strong one. The problem could be solved

by pure code voting [48], but this would have an enormous negative impact on the system's usability. Apparently the most viable solution to this problem is to distribute trusted hardware to voters, but this would have a considerable impact on the overall costs. At the moment, however, we do not see a better solution.

# Appendices

# A. Major Protocol Changes

Two major protocol revisions have been implemented so far. The first revision between Version 1.1.1 and Version 1.2 was the response to a major security problem found by Tomasz Truderung. The necessary changes affected all algorithms related to the oblivious transfer at the heart of the protocol. In Section 5.3.2, we give some details about the flaw of the earlier protocol version, but we do not give an explicit list of all the changes that were necessary to fix it. The second revision from Version 1.4.2 to Version 2.0 is the result of implementing the recommendations obtained from the external reviewers [15]. To establish maximal transparency related to the implementation of these recommendations, we document the details of this revision in Section A.1.

## A.1. From Version 1.4.2 to Version 2.0

In Section 10 of their report [15], the external reviewers provide nine explicit recommendations for improving the quality of the protocol [15]. We have taken them into account in Version 2.0 of this document. In the list given below, we describe corresponding modifications made to the protocol and to this document. To implement this revision, it was necessary to introduce some new algorithms and to modify some of the existing algorithms. As a consequence, some of the existing algorithms have been renumbered. Table A.1 gives an overview of the renumbering and the changes applied to the algorithms.

### Recommendations 10.1 and 10.2

The election authorities generate two additional NIZKPs during the pre-election phase. Relative to authority  $j$ , we call them  $\pi_j$  for the proof of knowing the share  $sk_j$  of the private key and  $\hat{\pi}_j$  for the proof of knowing the private shares of the voters' credentials. To solve notational conflicts with existing proofs, we renamed the shuffle proofs from  $\pi_j$  into  $\tilde{\pi}_j$ , with the tilde symbol indicating that a shuffle has been conducted. For keeping the notation as consistent as possible, this renaming implied a cascade of other (non-critical) renamings, mostly in the context of the shuffling algorithms. For example, shuffling a list of ciphertexts in Section 5.5 is now denoted as  $\tilde{\mathbf{e}} \leftarrow \text{Shuffle}_{pk}(\mathbf{e}, \tilde{\mathbf{r}}, \psi)$  and the proof generation as  $\tilde{\pi} \leftarrow \text{GenProof}_{pk}(\mathbf{e}, \tilde{\mathbf{e}}, \tilde{\mathbf{r}}, \psi)$ . Therefore, we added the tilde symbol everywhere in Prots. 7.7 to 7.9 and in Algs. 8.48, 8.51 and 8.53 to 8.55. In some of these algorithms, we also renamed some internal variables to improve the overall notational consistency. For improved simplicity, we removed the initial value of the commitment chain from the parameter list of Alg. 8.53.

For generating the cryptographic proof  $\pi_j$ , a new algorithm  $\text{GenKeyPairProof}(sk_j, pk_j)$  is called in Prot. 7.3 by each election authority. The proofs are submitted to the bulletin board along with the shares  $pk_j$  of the public encryption key. This implies that the signatures

General Algorithms	Pre-Election Phase	Election Phase	Post-Election Phase	Channel Security
4.1 ⇒ 4.1	7.6 ⇒ 8.6	7.17 ⇒ 8.23	7.39 ⇒ 8.45	7.54 ⇒ 8.62
4.2 ⇒ 4.2	7.7 ⇒ 8.7	7.18 ⇒ 8.24	8.46	7.55 ⇒ 8.63
4.3 ⇒ 4.3	7.8 ⇒ 8.8	7.19 ⇒ 8.25	8.47	7.56 ⇒ 8.64
4.4 ⇒ 4.4	7.9 ⇒ 8.9	7.20 ⇒ 8.26	7.40 ⇒ 8.48	7.57 ⇒ 8.65
4.5 ⇒ 4.5	7.10 ⇒ deleted	7.21 ⇒ 8.27	7.41 ⇒ 8.49	
4.6 ⇒ 4.6	7.11 ⇒ deleted	7.22 ⇒ 8.28	7.42 ⇒ 8.50	
4.7 ⇒ 4.7	8.10	7.23 ⇒ 8.29	7.43 ⇒ 8.51	
4.8 ⇒ 4.8	8.11	7.24 ⇒ 8.30	7.44 ⇒ 8.52	
4.9 ⇒ 4.9	8.12	7.25 ⇒ 8.31	7.45 ⇒ 8.53	
7.1 ⇒ 8.1	8.13	7.26 ⇒ 8.32	7.46 ⇒ 8.54	
7.2 ⇒ 8.2	8.14	7.27 ⇒ 8.33	7.47 ⇒ 8.55	
7.3 ⇒ 8.3	7.12 ⇒ 8.15	7.28 ⇒ 8.34	7.48 ⇒ 8.56	
7.4 ⇒ 8.4	7.13 ⇒ 8.16	7.29 ⇒ 8.35	7.49 ⇒ 8.57	
7.5 ⇒ 8.5	7.14 ⇒ 8.17	7.30 ⇒ 8.36	7.50 ⇒ 8.58	
	7.15 ⇒ 8.18	7.31 ⇒ 8.37	7.51 ⇒ 8.59	
	8.19	7.32 ⇒ 8.38	7.52 ⇒ 8.60	
	8.20	7.33 ⇒ 8.39	7.53 ⇒ 8.61	
	8.21	7.34 ⇒ 8.40		
	7.16 ⇒ 8.22	7.35 ⇒ 8.41		
		7.36 ⇒ 8.42		
		7.37 ⇒ 8.43		
		7.38 ⇒ 8.44		

Table A.1.: Overview of algorithm renumbering from Version 1.4.2 to Version 2.0 of this document. New algorithms are highlighted in green, algorithms with critical changes in red, algorithms with semi-critical changes (e.g., modified ranges of input or output parameters, extended functionality) in blue, and algorithms with uncritical changes (e.g., renamed or new local variables, re-ordered code lines) in gray.

$\sigma_j^{\text{key}}$  generated by the authorities during key generation now depend on  $U$ ,  $pk_j$ , and  $\pi_j$ . Additional verification steps have been added to Prots. 7.3, 7.5 and 7.9 by calling a second new algorithm  $\text{CheckKeyPairProofs}(\pi, \mathbf{pk})$ , which internally calls  $\text{CheckKeyPairProof}(\pi_j, pk_j)$  for checking the proofs  $\pi_j$  one after another.

Similarly, for generating the proof  $\hat{\pi}_j$ , a new algorithm  $\text{GenCredentialProof}(\mathbf{x}_j, \mathbf{y}_j, \hat{\mathbf{x}}_j, \hat{\mathbf{y}}_j)$  is called in Prot. 7.1 by each election authority. The proofs are submitted to the bulletin board along with the shares  $\hat{\mathbf{x}}_j$  and  $\hat{\mathbf{y}}_j$  of the public credentials. Therefore, the signatures  $\sigma_j^{\text{prep}}$  generated by the authorities during the election preparation now depend on  $U$ ,  $\hat{\mathbf{x}}_j$ ,  $\hat{\mathbf{y}}_j$ , and  $\hat{\pi}_j$ . Corresponding verification steps have been added to Prot. 7.1 by calling a second new algorithm  $\text{CheckCredentialProofs}(\hat{\pi}, \hat{\mathbf{X}}, \hat{\mathbf{Y}}, i)$ , which internally calls  $\text{CheckCredentialProof}(\hat{\pi}_j, \hat{\mathbf{x}}_j, \hat{\mathbf{y}}_j)$  for checking the proofs  $\hat{\pi}_j$  one after another.

Introducing the above proof generation and verification algorithms required some changes in the data flow of the election preparation phase. The most obvious change is the extended

list of return values in Alg. 8.6. To achieve this change, we had to adjust the internal structure of Alg. 8.6. The previous calls to Alg. 7.10 (`GenSecretVoterData`) and Alg. 7.11 (`GenPublicVoterData`) have been replaced by calls to two new internal algorithms Alg. 8.10 (`GetCodes`) and Alg. 8.11 (`GenCredentials`), and the two old internal algorithms have been removed. In our opinion, this change also improved the overall clarity of Alg. 8.6.

### **Recommendation 10.3**

The problem raised here has already been solved in Version 1.3.2 of this document.

### **Recommendation 10.4**

No protocol changes were made to address the problem that voters may not have enough discipline to check all verification codes of multiple blank votes. But we see a possibility of merging these codes into single codes, one for each possible number of blank votes. As this solution can be implemented as a usability measure on top of the voting protocol, i.e., without any changes to the current version, we have not yet made a concrete proposal. But we are planning to do so in the next version of this document.

Similarly, no protocol changes were necessary to address the point that the number of selections must be strictly smaller than the number of candidates. In Section 2.2, this special case has been excluded by definition. We added two footnotes in Sections 6.3.2 and 6.4.3 to increase the reader's awareness of this important point.

### **Recommendation 10.5**

In Section 6.3.1, we explicitly set  $p'$  to  $\hat{q}$ . In Tables 6.1 and 10.1, we removed  $p'$ , i.e.,  $L_M$  now depends on  $\hat{q}$ . We also removed  $p'$  from Table 10.3 and we skipped Tabs. 8.7, 8.11, and 8.15. Replacing  $p'$  by  $\hat{q}$  also implied corresponding changes in Algs. 8.7 to 8.9, 8.33 and 8.37. Similarly, the range of some input or output parameters changed in Algs. 8.6, 8.31, 8.34, 8.36 and 8.42.

Furthermore, following the explanation given in Recommendation 10.5, we introduced a new variable  $y^* = y + y' \bmod \hat{q}$  for improved clarity in Algs. 8.6, 8.36 and 8.38. In Alg. 8.38, this implied replacing the parameters  $y$  and  $y'$  by  $y^*$ . The explanatory text in Section 6.4.4 has been changed accordingly. To distinguish  $y^*$  from  $y$  (confirmation credential) and  $y'$  (vote validity credential), we have introduced the new term called *vote approval credential*. We use it everywhere in the updated document for both the private value  $y^*$  and the public value  $\hat{y}$ .

### **Recommendation 10.6**

The privacy issue raised in Subsection 10.6 is very delicate, because it may occur even in case of a normal protocol execution. The problem affects mainly voters with restricted eligibility rights within a counting circle. In Version 1.4.2 of the protocol, votes submitted by voters with unrestricted voting rights remain secret within the anonymity set consisting of

all members of the counting circle with unrestricted voting rights. If we assume that almost all voters have unrestricted voting rights within their own counting circle, their vote privacy is protected almost perfectly. On the other hand, as voters with restricted eligibility define their own, possibly much smaller anonymity sets, their vote privacy is strongly restricted (or even entirely broken in extreme cases).

One way of avoiding this problem is to refrain from grouping the encrypted votes into a single vote in Alg. 8.45, i.e., to input the full set of encrypted candidate selections to the mix-net. This solution, which increases the size of the mix-net input from  $N$  to  $kN$  (assuming that all  $N$  submitted ballots contain  $k$  encrypted selections), is clearly not very attractive from a performance point of view.

The countermeasure that we implemented in Version 2.0 of the protocol is not perfect, but it will at least increase the size of the anonymity set to a satisfactory degree in most cases. The idea is to augment the number of encrypted selections of voters with restricted eligibility to the size of the ballots of regular voters from their counting circle. For this, we have introduced in Section 2.2.2 the vector  $\mathbf{k}^* = (k_1^*, \dots, k_w^*)$ , which defines the default ballot size of every counting circle, and the matrix  $\mathbf{E}^* = (e_{cj}^*)_{w \times t}$ , which defines the default eligibility of the members of a given counting circle. In Alg. 8.45, we augment the  $k'_i$  encrypted selections in a ballot of voter  $i$  to  $k_{w_i}^*$  encrypted selections by attaching  $k_{w_i}^* - k'_i$  default candidates, one for every supplementary restriction in the voter's eligibility matrix. This ensures that all votes from a given counting circle decrypt into the same amount of selections. Clearly, the number of added default candidates must then be subtracted from the final election result to compensate for increasing the size of some ballots.

To implement this idea, a vector  $\mathbf{u} = \{u_1, \dots, u_n\}$  of default candidates has been added to the list of input parameters of Alg. 8.45. The election administrator defines  $\mathbf{u}$  as part of the election parameters. Accordingly, we have added  $\mathbf{u}$  into the information flow of Prots. 7.1, 7.7 and 7.8. This implied a modification of signature  $\sigma_3^{\text{param}}$  in Section 7.4. We also extended Alg. 8.45 by calling two new internal algorithms `GetDefaultEligibilityMatrix(w, w, E)` and `GetDefaultCandidates(j, n, k, u)` and by returning a matrix  $\mathbf{U}$  as an additional output. This implied further minor modifications in Prots. 7.7 and 7.8, in which  $\mathbf{U}$  is sent to the bulletin board and tested for correctness, respectively. Additional explanations about this process have been added to Sections 2.2.2 and 6.3.2 and section 7.3. A new Section 6.5 has been written to better explain the computation of the final election outcome and illustrate it with an example.

### Recommendation 10.7

In Alg. 8.7, the initialization of the set of values to exclude has been changed from  $X \leftarrow \emptyset$  to  $X \leftarrow \{0\}$ . This change is necessary to avoid the revealing of the value  $y' = A(0)$  in the very unlikely case of picking  $x = 0$ , even if the probability of this to occur is negligible.

### Recommendation 10.8

Testing the consistency of the raw election outcome (which in the updated protocol consists of matrices  $\mathbf{U}$ ,  $\mathbf{V}$ , and  $\mathbf{W}$ ) is not necessary under the assumption that at least one election authority is honest. Since performing these tests is not very expensive, the authors of [15]

argue that there is little reasons to omit them. However, we believe that the responsibility for performing such tests lies elsewhere. As suggested in [30], checking the consistency of the election data is an important test category of a verification software for offering a complete verification chain. We propose to include such tests there.

## Recommendation 10.9

The problem described here is a known chosen-ciphertext, which occurs when encryptions and signatures are used in combination. According to [37, Section 12.9], the problem can be solved by including the identifier of the signing party into the ciphertext. Note that in the context of our protocol, the identifiers of all election authorities are assumed to be publicly known for a given election event  $U$ . Therefore, it is sufficient to include  $U$  instead of the authority's identifier into the ciphertext, i.e., we have added  $U$  to the parameter list of Alg. 8.64, which now generates a triple  $c = (c_1, c_2, c_3)$  instead of a pair  $c = (c_1, c_2)$ . Corresponding changes have been made to Alg. 8.65. For improved internal consistency of these algorithms, we have changed the co-domain of the invertible mapping  $\phi$  from byte arrays to UCS strings. In the notation of Prot. 7.2, we have replaced  $[\mathbf{d}_j]$  by  $c_j$ . Furthermore, decrypting  $c_j$  now results in two values  $U'$  and  $\mathbf{d}_j$ . An additional check  $U = U'$  has been added to Prot. 7.2. If the test fails, the printing authority aborts the process. The inclusion of this test prevents the attack.

Along with the changes made to Algs. 8.64 and 8.65, we also slightly modified the signature generation and verification in Algs. 8.62 and 8.63 by adding  $U$  to the parameter list. The only reason for this change is to maintain consistency among all four algorithms used for establishing channel security.

## Other Changes

- In Section 1.2, we added a link to the sister project, in which formal definitions and security proofs have been worked out.
- In Section 12.2, we removed the remark that formal security proofs are missing and that web browser performance is a remaining open problem (due to recent results from another sister project).
- In Section 2.2.3, we added more detailed information about handling party-list elections with a special rule for invalid votes and about how to distinguish between vote abstentions and empty votes.
- In Section 3.1, we introduced new notations for selecting rows and columns in a matrix. We use them in Algs. 8.13, 8.36, 8.42, 8.54 and 8.58.

## A.2. From Version 2.0 to Version 2.1

The main added value in Version 2.1 is an entirely new chapter on integrating the support for write-ins on top of the existing protocol. Separating the existing protocol and the extension related to write-ins has two advantages. First, the basic protocol can still be analyzed and

implemented without taking into account the added complexity of the write-in extension. Second, it makes to necessary changes for supporting write-ins more visible and therefore improves the comprehensibility of this rather complex topic. To provide a clean interface between the existing protocol and the write-in extension, a few minor changes have been made to the protocol and to some algorithms. A list of all changes is given at the end of this section.

## Write-Ins

For describing our proposal for the support of write-ins, we first had to extend some of the theory sections in Part II. Some minor modifications have been made to Chapters 3 and 4. In Section 5.1, we added a new subsection on multi-recipient ElGamal encryption. We also reorganized Section 5.4 and added a description of the proof of encrypted plaintext as an additional applications of the basic preimage proof. Finally, we introduced Section 5.4.2 on OR-compositions and Section 5.4.3 on general CNF-compositions of preimage proofs.

The main description of the write-in support is provided separately in the new Chapter 9. We propose it as a protocol extension, which can be implemented on top of the basic protocol. Therefore, we tried to limit the number of changes to the existing information flow and to the current set of algorithms as far as possible. To plug the protocol extension into an existing implementation, only a few algorithm calls need to be replaced in some protocol steps. The overview of the algorithm changes in Table A.2 shows for example that Alg. 8.24 needs to be replaced by Alg. 9.9 for making the write-in extension effective. It also show that quite a few new algorithms need to be implemented.

## Other Changes

A few other changes have been made to the document and to some algorithms. In most cases, the goal of changing some algorithms was to remove notational inconsistencies or to solve conflicts with the symbols in use. Such inconsistencies or conflicts appeared along with the introduction of new algorithms related to the implementation of write-ins. We recommend implementing all these changes independently of implementing the support of write-ins.

- We restructured Part III into four chapters, including the new Chapter 9 on write-ins. The most visible change of this chapter restructuring is the new numbering of most algorithms, for example Alg. 8.x instead of Alg. 7.x.
- In Section 2.2.2, we corrected a critical mistake by replacing  $k_c^* = \sum_{j=1}^t e_{cj}^*$  by  $k_c^* = \sum_{j=1}^t e_{cj}^* k_j$ .
- In Section 3.1, we introduced the notation  $\mathbf{x}_I$  for selecting from a vector  $\mathbf{x} = (x_1, \dots, x_n)$  the values  $x_i$  with index  $i \in I$  in ascending order.
- By moving the definitions of `Truncate` and `Skip` from Section 4.1 to Section 3.1, we generalized the application of these operations from byte arrays to general sequences (including strings).
- We slightly changed the description of Alg. 4.6.

- Alg. 4.9 has been extended to enable computing the hash of the special symbol  $\emptyset$ .
- In Sections 5.4 and 5.5, the response  $s = w + cx$  in the NIZKP transcript  $\pi = (t, s)$  has been changed into  $s = w - cx$ . Verifying  $\pi$  can then be simplified from  $t = y^{-c} \cdot \phi(s)$  into  $t = y^c \cdot \phi(s)$ . When  $c$  is much smaller than the group order, this leads to non-negligible performance improvement. Note that the Schnorr signature scheme is commonly described in this way (see Section 5.6). Several algorithms are affected by this change: Algs. 8.12, 8.14, 8.19, 8.21, 8.27, 8.30, 8.38, 8.41, 8.51, 8.55, 8.57 and 8.59
- A critical typo ( $x_i$  instead of  $x_j$ ) has been corrected in Section 5.5.1.
- In Alg. 8.16, we changed the name of the local variable  $\mathbf{k}$  into  $\mathbf{k}'$  (to solve the conflict with the parameter  $\mathbf{k}$ ).
- To improve the wording consistency throughout the document, we adjusted the names of Algs. 8.19 to 8.22.
- To solve a notational conflict, we renamed the vector of voter descriptions from  $\mathbf{v} = (V_1, \dots, V_{N_E})$  to  $\mathbf{d} = (D_1, \dots, D_{N_E})$ . Affected by this change are Algs. 8.16, 8.17 and 8.23.
- We slightly extended the parameter list of Alg. 8.24. This change offers better compatibility with Alg. 9.9 in the write-in extension. Note that Prot. 7.5 is also affected by this change.
- In Algs. 8.24 to 8.26, we renamed the vector  $\mathbf{q} = (q_1, \dots, q_k)$  into  $\mathbf{m} = (m_1, \dots, m_k)$  for better notational consistency. In Alg. 8.24, we slightly changed the order of the code lines for improved clarity.
- For improved naming consistency with some new algorithms, we changed the name of Alg. 8.25 from `GetSelectedPrimes` to `GetEncodedSelections`. Furthermore, we added  $\mathbf{p}$  to the list of parameters of Alg. 8.25 instead of computing it internally. This change was necessary to avoid calling Alg. 8.1 twice in Alg. 9.9. It affects Alg. 8.24, in which Alg. 8.25 is called.
- In Algs. 8.27 and 8.30, we included the public key  $pk$  into the hash function and removed the restriction  $k > 0$ .
- In Alg. 8.31, filling up of the matrix  $\mathbf{C} = (C_{ij})_{n \times k}$  with default values  $\emptyset$  has been made more explicit. In Algs. 8.32 and 8.33, the range of the matrix entries  $C_{ij}$  has been extended to  $\mathcal{B}^{L_M} \cup \{\emptyset\}$ . In Alg. 8.32, a test  $C_{ij} \neq \emptyset$  has been added for checking the validity of the matrix entries.
- We renamed some local variables of Alg. 8.45 and simplified the initialization of the matrix  $\mathbf{U}$ .
- In Section 5.1 we slightly changed the notation of performing a re-encryption. Accordingly, we changed some local variables in Alg. 8.50.
- To solve another notational conflict in Prots. 7.8 and 7.9, we changed the symbols used for partial decryptions from  $\mathbf{b}'_j$  and  $\mathbf{B}'$  to  $\mathbf{c}_j$  and  $\mathbf{C}$ , respectively. This change affects Algs. 8.56 to 8.60.

- In Algs. 8.57 to 8.59, we changed the shape of the commitment from  $t \in \mathbb{G}_q \times \mathbb{G}_q^N$  to  $\mathbf{t} \in \mathbb{G}_q^{N+1}$ . We also changed the name of the proof from  $\pi'$  into  $\pi$ . Finally, the vector  $\mathbf{e}$  is passed to Alg. 8.4 instead of  $\mathbf{b}$ .
- In Alg. 8.55, we changed the order of some code lines and simplified the description of the final test. In the same way, the final test has been simplified in Alg. 8.59.
- In Alg. 8.61, we removed the constraint  $n_j \geq 2$ .
- In Section 10.1, we changed our recommended hash algorithm from SHA-256 to SHA3-256.

General Algorithms	Pre-Election Phase	Election Phase	Post-Election Phase	Channel Security
4.1 ⇒ 4.1	7.6 ⇒ 8.6	7.23 ⇒ 8.23	7.45 ⇒ 8.45	7.62 ⇒ 8.62
4.2 ⇒ 4.2	7.7 ⇒ 8.7	7.24 ⇒ 8.24	7.46 ⇒ 8.46	7.63 ⇒ 8.63
4.3 ⇒ 4.3	7.8 ⇒ 8.8	7.25 ⇒ 8.25	7.47 ⇒ 8.47	7.64 ⇒ 8.64
4.4 ⇒ 4.4	7.9 ⇒ 8.9	7.26 ⇒ 8.26	7.48 ⇒ 8.48	7.65 ⇒ 8.65
4.5 ⇒ 4.5	7.10 ⇒ 8.10	7.27 ⇒ 8.27	7.49 ⇒ 8.49	
4.6 ⇒ 4.6	7.11 ⇒ 8.11	7.28 ⇒ 8.28	7.50 ⇒ 8.50	
4.7 ⇒ 4.7	7.12 ⇒ 8.12	7.29 ⇒ 8.29	7.51 ⇒ 8.51	
4.8 ⇒ 4.8	7.13 ⇒ 8.13	7.30 ⇒ 8.30	7.52 ⇒ 8.52	
4.9 ⇒ 4.9	7.14 ⇒ 8.14	7.31 ⇒ 8.31	7.53 ⇒ 8.53	
7.1 ⇒ 8.1	7.15 ⇒ 8.15	7.32 ⇒ 8.32	7.54 ⇒ 8.54	
7.2 ⇒ 8.2	7.16 ⇒ 8.16	7.33 ⇒ 8.33	7.55 ⇒ 8.55	
7.3 ⇒ 8.3	7.17 ⇒ 8.17	7.34 ⇒ 8.34	7.56 ⇒ 8.56	
7.4 ⇒ 8.4	7.18 ⇒ 8.18	7.35 ⇒ 8.35	7.57 ⇒ 8.57	
7.5 ⇒ 8.5	7.19 ⇒ 8.19	7.36 ⇒ 8.36	7.58 ⇒ 8.58	
9.1	7.20 ⇒ 8.20	7.37 ⇒ 8.37	7.59 ⇒ 8.59	
9.2	7.21 ⇒ 8.21	7.38 ⇒ 8.38	7.60 ⇒ 8.60	
	7.22 ⇒ 8.22	7.39 ⇒ 8.39	7.61 ⇒ 8.61	
	9.3	7.40 ⇒ 8.40	8.45 ⇒ 9.18	
	9.4	7.41 ⇒ 8.41	8.48 ⇒ 9.19	
	9.5	7.42 ⇒ 8.42	8.50 ⇒ 9.20	
	9.6	7.43 ⇒ 8.43	8.51 ⇒ 9.21	
	9.7	7.44 ⇒ 8.44	8.54 ⇒ 9.22	
		8.23 ⇒ 9.8	8.55 ⇒ 9.23	
		8.24 ⇒ 9.9	8.56 ⇒ 9.24	
		9.10	8.57 ⇒ 9.26	
		9.11	8.58 ⇒ 9.27	
		9.12	8.59 ⇒ 9.28	
		9.13	8.60 ⇒ 9.29	
		9.14	9.30	
		8.28 ⇒ 9.15		
		9.16		
		9.17		

Table A.2.: Overview of algorithm renumbering from Version 2.0 to Version 2.1 of this document. New algorithms are highlighted in **green**, algorithms with critical changes in **red**, algorithms with semi-critical changes (e.g., modified ranges of input or output parameters, extended functionality) in **blue**, and algorithms with uncritical changes (e.g., new algorithm name, renamed or new local variables, re-ordered code lines) in **gray**. To implement the write-in protocol extension, algorithms highlighted in **orange** must be replaced by new ones from Chapter 9.

# List of Symbols

$\alpha$	Ballot
$\alpha'$	Extended ballot with write-ins
$a$	Left-hand side of encrypted vote
$\mathbf{a}$	OT query
$\mathbf{a}'$	Left-hand side of encrypted write-ins
$A_F$	Alphabet for finalization codes
$A_R$	Alphabet for verification codes
$A_W$	Alphabet for write-ins
$A_X$	Alphabet for voting codes
$A_Y$	Alphabet for confirmation codes
$\beta_j$	Reponse generated by authority $j$
$\beta_i$	Reponses for voter $i$
$b$	Right-hand side of encrypted vote
$b'$	Right-hand side of encrypted write-ins
$B$	Ballot list
$\mathbb{B}$	Boolean set
$\gamma$	Confirmation
$\Gamma$	Mapping from candidates into group elements
$\Gamma'$	Mapping from write-ins into group elements
$c$	Index over counting circle $\{1, \dots, w\}$
$c_W$	Special padding character for write-ins
$\mathbf{c}$	Vector of candidate descriptions
$\mathbf{c}_j$	Partial decryptions by authority $j$
$C$	Confirmation list
$C_i$	Candidate description
$\mathbf{C}$	Partial decryptions
$\mathbf{C}'_j$	Partial write-in decryptions by authority $j$
$\mathbf{C}'$	Partial write-in decryptions
$\delta_j$	Finalization generated by authority $j$
$\delta_i$	Finalizations for voter $i$
$d_{ij}$	Voting card data of voter $i$ generated by authority $j$
$\mathbf{d}$	Vector of voter descriptions
$\mathbf{d}_j$	Voting card data generated by authority $j$
$\mathbf{D}$	Voting card data

$D_i$	Voter description (first/last names, address, date of birth, etc.)
$\epsilon$	Deterrence factor
$e_{c,j}^s$	Default eligibility of members of counting circle $c$ in election $j$
$e_{ij}$	Eligibility of voter $i$ in election $j$
$e'$	Encrypted write-in
$\tilde{e}_j$	List of shuffled encryptions generated by authority $j$
$\tilde{\mathbf{E}}$	Matrix of shuffled encryptions
$\mathbf{E}$	Eligibility matrix
$\mathbf{E}^*$	Default eligibility matrix of counting circles
$\mathbb{E}_z$	Ciphertext space of augmented ElGamal encryptions
$FC_i$	Finalization code of voter $i$
$\hat{g}$	Generator of group $\mathbb{G}_{\hat{q}}$
$g$	Generator of group $\mathbb{G}_q$
$\mathbb{G}_q$	Multiplicative subgroup of integers modulo $p$ (of order $q = \frac{p-1}{2}$ )
$\mathbb{G}_{\hat{q}}$	Multiplicative subgroup of integers modulo $\hat{p}$ (of order $\hat{q}$ )
$h$	Generator of group $\mathbb{G}_q$
$h_i$	Generator of group $\mathbb{G}_q$
$i$	Index over candidates $\{1, \dots, n\}$ , index over voters $\{1, \dots, N_E\}$ , index over submitted ballots $\{1, \dots, N_B\}$ , index over confirmations $\{1, \dots, N_C\}$ , index over encrypted votes $\{1, \dots, N\}$
$I_j$	Set of indices of candidates of election $j$
$I'_j$	Set of indices of write-in candidates of election $j$
$j$	Index over authorities $\{1, \dots, s\}$ , index over selections $\{1, \dots, k\}$ , index over elections $\{1, \dots, t\}$
$k_c^*$	Number of selections of members of counting circle $c$
$k_F$	String length of finalization codes
$k_R$	String length of verification codes
$k_j$	Number of selections in election $j$
$k'_{ij}$	Number of selections of voter $i$ in election $j$
$k'_i$	Total number of selections of voter $i$
$\mathbf{k}$	Number of selections in each election
$\mathbf{k}^*$	Number of selections of members of counting circles
$\mathbf{k}'_i$	Number of selections of voter $i$ in each election
$\lambda$	Security level
$\ell$	Output length of hash function (bits)
$\ell_F$	Length of finalization codes (bits)
$\ell_R$	Length of verification codes (bits)
$\ell_W$	String length of write-in text field
$\ell_X$	String length of voting code
$\ell_Y$	String length of confirmation code
$l$	Auxiliary index in iterations

$L$	Output length of hash function (bytes)
$L_F$	Length of finalization codes (bytes)
$L_M$	Length of OT messages (bytes)
$L_R$	Length of verification codes (bytes)
$m$	Product of selected primes
$\mathbf{m}$	Vector of selected primes, plaintext votes after decryption
$\mathbf{M}'$	Plaintext write-ins after decryption
$n$	Number of candidates
$\mathbf{n}$	Number of candidates in each election
$N$	Number of valid votes
$N_B$	Size of ballot list $B$
$N_C$	Size of confirmation list $C$
$N_E$	Number of eligible voters
$\mathbb{N}$	Natural numbers
$\mathbb{N}^+$	Positive integers
$\pi$	Ballot or confirmation NIZKP
$\hat{\pi}_j$	Credential proof of authority $j$
$\pi_j$	Key pair proof of authority $j$
$\tilde{\pi}_j$	Shuffle proof of authority $j$
$\pi'_j$	Decryption proof of authority $j$
$\pi'$	Write-in validity NIZKP
$\boldsymbol{\pi}$	Key pair proofs
$\hat{\boldsymbol{\pi}}$	Credential proofs
$\tilde{\boldsymbol{\pi}}$	Shuffle proofs
$\boldsymbol{\pi}'$	Decryption proofs
$\hat{p}$	Prime modulus of group $\mathbb{G}_{\hat{q}}$
$p$	Prime modulus of group $\mathbb{G}_q$
$pk$	Public encryption key
$pk_j$	Share of public encryption key
$p_{ij}$	Point on polynomials of voter $i$
$pk'_i$	Public encryption key for write-ins
$\mathbf{pk}$	Shares of public encryption key
$\mathbf{pk}'$	Public encryption keys for write-ins
$P_i$	Voting page of voter $i$
$\mathbf{P}$	Matrix of points
$\mathbb{P}$	Primes numbers
$\hat{q}$	Order of group $\mathbb{G}_{\hat{q}}$ , modulus of prime field $\mathbb{Z}_{\hat{q}}$
$\hat{q}_x$	Upper bound for private voting credentials
$\hat{q}_y$	Upper bound for private confirmation credentials
$q$	Order of group $\mathbb{G}_q$
$RC_{ij}$	Verification code of voter $i$ for candidate $j$ (string)

$\mathbf{rc}_i$	Verification codes of voter $i$
$\sigma$	Security strength (privacy)
$s$	Number of authorities
$sk$	Private decryption key
$s_j$	Index of selected candidate
$sk'_i$	Private decryption key for write-ins
$\mathbf{s}$	Vector of indices of selected candidates
$\mathbf{sk}'$	Private decryption keys for write-ins
$\mathbf{s}'$	Vector of selected write-ins
$S_i$	Voting card of voter $i$
$S'_{ik}$	Write-in from election outcome matrix (a pair of strings)
$S'_i$	Selected write-in (a pair of strings)
$\mathbf{S}'$	Election outcome matrix of write-ins
$\mathbb{S}$	Safe primes
$\tau$	Security strength (integrity)
$t$	Number of elections in an election event
$T'_{ik}$	Write-in assignment to elections
$\mathbf{T}'$	Election outcome matrix of write-in assignments
$u_{cj}$	Number of default votes added for candidate $j$ in counting circle $c$
$u_i$	Default candidate indicator
$\mathbf{u}$	Vector of default candidates
$U$	Unique election event identifier
$\mathbf{U}$	Matrix of default votes added
$v$	Voter index
$v_i$	Write-in candidate indicator
$v_{ij}$	Single entry of the election result matrix
$\mathbf{v}$	Vector of write-in candidates
$\mathbf{V}$	Election result matrix
$w$	Number of counting circles
$w_{ic}$	Single entry of the counting circle matrix
$w_i$	Counting circle of voter $i$
$\mathbf{w}$	Vector of counting circles assigned to voters
$\mathbf{W}$	Counting circle matrix of raw election outcome
$\hat{x}_i$	Public voting credential of voter $i$
$x_i$	Private voting credential of voter $i$
$X_i$	Voting code of voter $i$
$\hat{y}_i$	Public vote approval credential of voter $i$
$y_i^*$	Private vote approval credential of voter $i$
$y_i$	Private confirmation credential of voter $i$
$y'_i$	Private vote validity credential of voter $i$
$Y_i$	Confirmation code of voter $i$

$z$	Total number of write-in candidates
$z_{\max}$	Maximum number of write-ins over the whole electorate
$z_{ij}$	Randomization used in OT response by authority $j$ for voter $i$
$z'_i$	Total number of write-ins of voter $i$
$Z$	Subset of election indices with write-ins permitted
$\mathbb{Z}_p^*$	Multiplicative group of integers modulo $p$
$\mathbb{Z}_{\hat{p}}^*$	Multiplicative group of integers modulo $\hat{p}$
$\mathbb{Z}_q$	Field of integers modulo $q$
$\mathbb{Z}_{\hat{q}}$	Field of integers modulo $\hat{q}$

# List of Tables

2.1. Election parameters for common types of elections. . . . .	20
4.1. Byte array representation for different integers and different output lengths. . . . .	28
6.1. List of security parameters derived from the principal security parameters. . . . .	61
6.2. List of election parameters and constraints. . . . .	63
7.1. Overview of the protocol phases and sub-phases with the involved parties. . . . .	69
7.2. Overview of the signatures generated during the protocol execution. . . . .	81
7.3. Overview of the signatures verified during the election process. . . . .	82
8.1. Overview of general algorithms for specific tasks. . . . .	84
8.2. Overview of algorithms and sub-algorithms of the pre-election phase. . . . .	87
8.3. Overview of algorithms and sub-algorithms of the election phase. . . . .	96
8.4. Overview of algorithms and sub-algorithms of the post-election phase. . . . .	107
8.5. Overview of algorithms used to establish channel security. . . . .	117
9.1. List of additional system and election parameters for handling write-ins. . . . .	122
9.2. Changes to the information flow in the extended protocol. . . . .	129
9.3. Modified and additional computations in the extended protocol. . . . .	130
9.4. Overview of pre-election phase algorithms used to implement write-ins. . . . .	133
9.5. Overview of election phase algorithms used to implement write-ins. . . . .	136
9.6. Overview of post-election phase algorithms used to implement write-ins. . . . .	145
10.1. Length parameters according to current NIST recommendations. . . . .	157
10.2. Hexadecimal representation of Euler’s number . . . . .	158
10.3. Groups and default generators for security level $\lambda = 0$ . . . . .	159
10.4. The first 60 prime numbers in $\mathbb{G}_q \subset \mathbb{Z}_p^*$ for $p$ and $q$ as defined in Table 10.3. . . . .	159
10.5. Groups and default generators for security level $\lambda = 1$ . . . . .	160

10.6. The first 60 prime numbers in $\mathbb{G}_q \subset \mathbb{Z}_p^*$ for $p$ and $q$ as defined in Table 10.5. . . . .	161
10.7. Groups and default generators for security level $\lambda = 2$ . . . . .	161
10.8. The first 60 prime numbers in $\mathbb{G}_q \subset \mathbb{Z}_p^*$ for $p$ and $q$ as defined in Table 10.7. . . . .	162
10.9. Group $\mathbb{G}_q \subset \mathbb{Z}_p^*$ for security level $\lambda = 2$ with default generator $\hat{g}$ . . . . .	162
10.10 Groups and default generators for security level $\lambda = 3$ . . . . .	163
10.11 The first 60 prime numbers in $\mathbb{G}_q \subset \mathbb{Z}_p^*$ for $p$ and $q$ as defined in Table 10.10. . . . .	163
10.12 Group $\mathbb{G}_q \subset \mathbb{Z}_p^*$ for security level $\lambda = 3$ with default generator $\hat{g}$ . . . . .	164
11.1. Common alphabets with different sizes and characteristics. . . . .	166
11.2. Lengths of voting and confirmation codes for different alphabets and security levels. . . . .	167
11.3. Lengths of verification and finalization codes for different alphabets and security levels. . . . .	167
11.4. Lengths of voting and confirmation codes for different alphabets and security levels by reducing the required bit length from $2\tau$ to $\tau$ bits. . . . .	169
11.5. Necessary computations in each of the four proposed methods compared to the current protocol. Only the case of the voting credentials is shown. Similar computations are necessary for the confirmation credentials. . . . .	174
11.6. Tasks to be executed by the election authorities ( $EA_j$ ), the printing authority (PA), the voters ( $V_i$ ), and the voting clients ( $VC_i$ ) in the different phases of the protocol. . . . .	175
11.7. Recapitulation of major weaknesses and strength. . . . .	176
A.1. Overview of algorithm renumbering from Version 1.4.2 to Version 2.0 of this document. . . . .	183
A.2. Overview of algorithm renumbering from Version 2.0 to Version 2.1 of this document. . . . .	190

# List of Protocols

5.1. Two-round $OT_n^k$ -scheme by Chu and Tzeng . . . . .	39
5.2. Two-round $OT_n^k$ -scheme with sender privacy . . . . .	41
5.3. Two-round $OT_n^k$ -scheme with sender privacy . . . . .	43
7.1. Election Preparation. . . . .	71
7.2. Printing of Voting Cards. . . . .	72
7.3. Key Generation . . . . .	72
7.4. Candidate Selection . . . . .	73
7.5. Vote Casting . . . . .	75
7.6. Vote Confirmation . . . . .	76
7.7. Mixing . . . . .	78
7.8. Decryption . . . . .	79
7.9. Tallying . . . . .	80

# List of Algorithms

4.1. MarkByteArray( $B, m, m_{\max}$ ) . . . . .	27
4.2. SetBit( $B, i, b$ ) . . . . .	28
4.3. ToByteArray( $x$ ) . . . . .	29
4.4. ToByteArray( $x, n$ ) . . . . .	29
4.5. ToInteger( $B$ ) . . . . .	29
4.6. ToString( $x, k, A$ ) . . . . .	31
4.7. ToInteger( $S, A$ ) . . . . .	31
4.8. ToString( $B, A$ ) . . . . .	32
4.9. RecHash $_L(v_1, \dots, v_k)$ . . . . .	34
8.1. GetPrimes( $n$ ) . . . . .	85
8.2. IsMember( $x$ ) . . . . .	85
8.3. GetGenerators( $n$ ) . . . . .	86
8.4. GetNIZKPChallenge( $y, t, \kappa$ ) . . . . .	86
8.5. GetNIZKPChallenges( $n, y, \kappa$ ) . . . . .	86
8.6. GenElectorateData( $\mathbf{n}, \mathbf{k}, \mathbf{E}$ ) . . . . .	88
8.7. GenPoints( $n, k$ ) . . . . .	89
8.8. GenPolynomial( $d$ ) . . . . .	89
8.9. GetYValue( $x, \mathbf{a}$ ) . . . . .	90
8.10. GetCodes( $\mathbf{p}$ ) . . . . .	90
8.11. GenCredentials( $y'$ ) . . . . .	90
8.12. GenCredentialProof( $\mathbf{x}, \mathbf{y}, \hat{\mathbf{x}}, \hat{\mathbf{y}}$ ) . . . . .	91
8.13. CheckCredentialProofs( $\hat{\pi}, \hat{\mathbf{X}}, \hat{\mathbf{Y}}, i$ ) . . . . .	91
8.14. CheckCredentialProof( $\hat{\pi}, \hat{\mathbf{x}}, \hat{\mathbf{y}}$ ) . . . . .	92
8.15. GetPublicCredentials( $\hat{\mathbf{X}}, \hat{\mathbf{Y}}$ ) . . . . .	92
8.16. GetVotingCards( $\mathbf{d}, \mathbf{w}, \mathbf{c}, \mathbf{n}, \mathbf{k}, \mathbf{E}, \mathbf{D}$ ) . . . . .	93
8.17. GetVotingCard( $v, D, w, \mathbf{c}, \mathbf{n}, \mathbf{k}, X, Y, FC, \mathbf{rc}$ ) . . . . .	93

8.18. GenKeyPair()	94
8.19. GenKeyPairProof( $sk, pk$ )	94
8.20. CheckKeyPairProofs( $\pi, \mathbf{pk}$ )	94
8.21. CheckKeyPairProof( $\pi, pk$ )	94
8.22. GetEncryptionKey( $\mathbf{pk}$ )	95
8.23. GetVotingPage( $v, \mathbf{d}, \mathbf{w}, \mathbf{c}, \mathbf{n}, \mathbf{k}, \mathbf{E}$ )	97
8.24. GenBallot( $v, X, \mathbf{s}, pk, \mathbf{n}$ )	97
8.25. GetEncodedSelections( $\mathbf{s}, \mathbf{p}$ )	98
8.26. GenQuery( $\mathbf{m}, pk$ )	98
8.27. GenBallotProof( $x, m, r, \hat{x}, \mathbf{a}, pk$ )	99
8.28. CheckBallot( $v, \alpha, pk, \mathbf{k}, \mathbf{E}, \hat{\mathbf{x}}, B$ )	99
8.29. HasBallot( $v, B$ )	100
8.30. CheckBallotProof( $\pi, \hat{x}, \mathbf{a}, pk$ )	100
8.31. GenResponse( $v, \mathbf{a}, pk, \mathbf{n}, \mathbf{k}, \mathbf{E}, \mathbf{P}$ )	101
8.32. GetPointMatrix( $\beta, \mathbf{s}, \mathbf{r}$ )	102
8.33. GetPoints( $\beta, \mathbf{s}, \mathbf{r}$ )	102
8.34. GetReturnCodes( $\mathbf{s}, \mathbf{P}_s$ )	103
8.35. CheckReturnCodes( $\mathbf{rc}, \mathbf{rc}', \mathbf{s}$ )	103
8.36. GenConfirmation( $Y, \mathbf{P}$ )	103
8.37. GetValue( $\mathbf{p}$ )	104
8.38. GenConfirmationProof( $y^*, \hat{y}$ )	104
8.39. CheckConfirmation( $v, \gamma, \hat{\mathbf{y}}, B, C$ )	105
8.40. HasConfirmation( $v, C$ )	105
8.41. CheckConfirmationProof( $\pi, \hat{y}$ )	105
8.42. GetFinalization( $v, \mathbf{P}, B$ )	106
8.43. GetFinalizationCode( $\delta$ )	106
8.44. CheckFinalizationCode( $FC, FC'$ )	106
8.45. GetEncryptions( $B, C, \mathbf{n}, \mathbf{k}, \mathbf{E}, \mathbf{u}, \mathbf{w}$ )	108
8.46. GetDefaultEligibilityMatrix( $w, \mathbf{w}, \mathbf{E}$ )	109
8.47. GetDefaultCandidates( $j, \mathbf{n}, \mathbf{k}, \mathbf{u}$ )	109
8.48. GenShuffle( $\mathbf{e}, pk$ )	110
8.49. GenPermutation( $N$ )	110

8.50. GenReEncryption( $e, pk$ )	110
8.51. GenShuffleProof( $\mathbf{e}, \tilde{\mathbf{e}}, \tilde{\mathbf{r}}, \psi, pk$ )	111
8.52. GenPermutationCommitment( $\psi, \mathbf{h}$ )	112
8.53. GenCommitmentChain( $\tilde{\mathbf{u}}$ )	112
8.54. CheckShuffleProofs( $\tilde{\pi}, \tilde{\mathbf{e}}_0, \tilde{\mathbf{E}}, pk, i$ )	112
8.55. CheckShuffleProof( $\tilde{\pi}, \mathbf{e}, \tilde{\mathbf{e}}, pk$ )	113
8.56. GetPartialDecryptions( $\mathbf{e}, sk$ )	113
8.57. GenDecryptionProof( $sk, pk, \mathbf{e}, \mathbf{c}$ )	114
8.58. CheckDecryptionProofs( $\pi, \mathbf{pk}, \mathbf{e}, \mathbf{C}$ )	114
8.59. CheckDecryptionProof( $\pi, pk, \mathbf{e}, \mathbf{c}$ )	115
8.60. GetDecryptions( $\mathbf{e}, \mathbf{C}$ )	115
8.61. GetVotes( $\mathbf{m}, \mathbf{n}, \mathbf{w}$ )	116
8.62. GenSignature( $sk, U, m$ )	118
8.63. VerifySignature( $pk, \sigma, U, m$ )	118
8.64. GenCiphertext( $pk, U, m$ )	119
8.65. GetPlaintext( $sk, e$ )	119
9.1. GetEncodedStrings( $S, A, \ell, c$ )	131
9.2. GetDecodedStrings( $y, A, \ell, c$ )	132
9.3. GenKeyPairs( $\mathbf{k}, \mathbf{E}, Z$ )	133
9.4. GenKeyPairProof( $sk, pk, sk', pk'$ )	134
9.5. CheckKeyPairProofs( $\pi, \mathbf{pk}, \mathbf{PK}'$ )	134
9.6. CheckKeyPairProof( $\pi, pk, pk'$ )	135
9.7. GetEncryptionKeys( $\mathbf{pk}, \mathbf{PK}'$ )	135
9.8. GetVotingPage( $v, \mathbf{d}, \mathbf{w}, \mathbf{c}, \mathbf{n}, \mathbf{k}, \mathbf{E}, Z, \mathbf{v}$ )	137
9.9. GenBallot( $v, X, \mathbf{s}, \mathbf{s}', pk, pk', \mathbf{n}, \mathbf{k}, \mathbf{E}, Z, \mathbf{v}$ )	138
9.10. GetEncodedWriteIns( $\mathbf{s}$ )	138
9.11. GenWriteInEncryption( $\mathbf{pk}, \mathbf{W}$ )	139
9.12. GetWriteInIndices( $v, \mathbf{n}, \mathbf{k}, \mathbf{E}, Z, \mathbf{v}$ )	139
9.13. GenWriteInProof( $pk, \mathbf{m}, \mathbf{e}, \mathbf{r}, pk', \mathbf{m}', \mathbf{e}', \mathbf{r}', \mathbf{p}, \mathbf{k}$ )	140
9.14. GenCNFProof( $\mathbf{Y}, \mathbf{r}, \mathbf{w}$ )	141
9.15. CheckBallot( $v, \alpha, pk, \mathbf{k}, \mathbf{E}, \hat{\mathbf{x}}, B$ )	142

9.16. CheckWriteInProof( $\pi, pk, \mathbf{e}, \mathbf{pk}', e', \mathbf{p}, \mathbf{k}$ ) . . . . .	143
9.17. CheckCNFProof( $\pi, \mathbf{Y}$ ) . . . . .	144
9.18. GetEncryptions( $B, C, \mathbf{n}, \mathbf{k}, \mathbf{E}, \mathbf{u}, \mathbf{w}, Z$ ) . . . . .	146
9.19. GenShuffle( $\mathbf{e}, pk, \mathbf{pk}'$ ) . . . . .	147
9.20. GenReEncryption( $e, pk, \mathbf{pk}'$ ) . . . . .	147
9.21. GenShuffleProof( $\mathbf{e}, \tilde{\mathbf{e}}, \tilde{\mathbf{r}}, \tilde{\mathbf{r}}', \psi, pk, \mathbf{pk}'$ ) . . . . .	148
9.22. CheckShuffleProofs( $\tilde{\pi}, \tilde{\mathbf{e}}_0, \tilde{\mathbf{E}}, pk, \mathbf{pi}, i$ ) . . . . .	149
9.23. CheckShuffleProof( $\tilde{\pi}, \mathbf{e}, \tilde{\mathbf{e}}, pk, \mathbf{pi}$ ) . . . . .	149
9.24. GetPartialDecryptions( $\mathbf{e}, sk, \mathbf{sk}'$ ) . . . . .	150
9.25. GetPartialDecryption( $e, sk, \mathbf{sk}'$ ) . . . . .	150
9.26. GenDecryptionProof( $sk, pk, \mathbf{sk}', \mathbf{pk}', \mathbf{e}, \mathbf{c}, \mathbf{C}'$ ) . . . . .	151
9.27. CheckDecryptionProofs( $\pi, \mathbf{pk}, \mathbf{PK}', \mathbf{e}, \mathbf{C}, \mathbf{C}'$ ) . . . . .	152
9.28. CheckDecryptionProof( $\pi, pk, \mathbf{pk}', \mathbf{e}, \mathbf{c}, \mathbf{C}'$ ) . . . . .	153
9.29. GetDecryptions( $\mathbf{e}, \mathbf{C}, \mathbf{C}'$ ) . . . . .	154
9.30. GetWriteIns( $\mathbf{M}, \mathbf{V}, \mathbf{n}, Z$ ) . . . . .	155

# Bibliography

- [1] Elliptic curve cryptography. Technical Guideline TR-03111, Bundesamt für Sicherheit in der Informationstechnik, 2012.
- [2] Digital signature standard (DSS). FIPS PUB 186-4, National Institute of Standards and Technology (NIST), 2013.
- [3] *Ergänzende Dokumentation zum dritten Bericht des Bundesrates zu Vote électronique*. Die Schweizerische Bundeskanzlei (BK), 2013.
- [4] *Technische und administrative Anforderungen an die elektronischen Stimmabgabe*. Die Schweizerische Bundeskanzlei (BK), 2013.
- [5] *Verordnung der Bundeskanzlei über die elektronische Stimmabgabe (VEleS)*. Die Schweizerische Bundeskanzlei (BK), 2013.
- [6] *Verordnung über die politischen Rechte*. SR 161.11. Der Schweizerische Bundesrat, 2013.
- [7] Information technology — security techniques – digital signatures with appendix – part 3: Discrete logarithm based mechanisms. ISO/IEC 14888-3:2016, International Organization for Standardization, 2016.
- [8] A. Ansper, S. Heiberg, H. Lipmaa, T. A. Øverland, and F. van Laenen. Security and trust for the Norwegian e-voting pilot project E-Valg 2011. In A. Jøsang, T. Maseng, and S. J. Knapskog, editors, *NordSec'09, 14th Nordic Conference on Secure IT Systems*, LNCS 5838, pages 207–222, Oslo, Norway, 2009.
- [9] Y. Aumann and Y. Lindell. Security against covert adversaries: Efficient protocols for realistic adversaries. *Journal of Cryptology*, 23(2):281–343, 2010.
- [10] E. Bangerter, E. Ghadafi, S. Krenn, A. R. Sadeghi, T. Schneider, N. P. Smart, and B. Warinschi. Initial report on unified theoretical framework of efficient ZK-POK. Initial Report D3.1, CACE, Computer Aided Cryptography Engineering, 2008.
- [11] E. Barker, W. Barker, W. Burr, W. Polk, and M. Smid. Recommendation for key management. NIST Special Publication 800-57, Part 1, Rev. 3, NIST, 2012.
- [12] M. Bellare, A. Boldyreva, K. Kurosawa, and J. Staddon. Multirecipient encryption schemes: How to save on bandwidth and computation without sacrificing security. *IEEE Transactions on Information Theory*, 53(11):3927–3943, 2007.
- [13] M. Bellare, A. Boldyreva, and J. Staddon. Randomness re-use in multi-recipient encryption schemes. In Y. Desmedt, editor, *PKC'03, 6th International Workshop on Theory and Practice in Public Key Cryptography*, LNCS 2567, pages 85–99, Miami, USA, 2003.
- [14] J. Benaloh. *Verifiable Secret-Ballot Elections*. PhD thesis, Yale University, New Haven, USA, 1987.

- [15] D. Bernhard, V. Cortier, P. Gaudry, M. Turuani, and B. Warinschi. Verifiability analysis of CHVote. 2018/1052, IACR Cryptology ePrint Archive, 2018.
- [16] J. Beuchat. Append-only web bulletin board. Master’s thesis, Bern University of Applied Sciences, Biel, Switzerland, 2012.
- [17] A. Boldyreva. Threshold signatures, multisignatures and blind signatures based on the gap-Diffie-Hellman-group signature scheme. In Y. Desmedt, editor, *PKC’03, 6th International Workshop on Theory and Practice in Public Key Cryptography*, LNCS 2567, pages 31–46, Miami, USA, 2003.
- [18] X. Boyen. A promenade through the new cryptography of bilinear pairings. In *ITW’06, IEEE Information Theory Workshop*, pages 19–23, Punta del Este, Uruguay, 2006.
- [19] D. Chaum and T. P. Pedersen. Wallet databases with observers. In E. F. Brickell, editor, *CRYPTO’92, 12th Annual International Cryptology Conference on Advances in Cryptology*, LNCS 740, pages 89–105, Santa Barbara, USA, 1992.
- [20] C. K. Chu and W. G. Tzeng. Efficient  $k$ -out-of- $n$  oblivious transfer schemes with adaptive and non-adaptive queries. In S. Vaudenay, editor, *PKC’05, 8th International Workshop on Theory and Practice in Public Key Cryptography*, LNCS 3386, pages 172–183, Les Diablerets, Switzerland, 2005.
- [21] C. K. Chu and W. G. Tzeng. Efficient  $k$ -out-of- $n$  oblivious transfer schemes. *Journal of Universal Computer Science*, 14(3):397–415, 2008.
- [22] J.-S. Coron, J. Patarin, and Y. Seurin. The random oracle model and the ideal cipher model are equivalent. In D. Wagner, editor, *CRYPTO’08, 28th Annual International Cryptology Conference*, LNCS 5157, pages 1–20, Santa Barbara, USA, 2008.
- [23] C. Culnane and S. Schneider. A peered bulletin board for robust use in verifiable voting systems. In *CSF’14, 27th Computer Security Foundations Symposium*, pages 169–183, Vienna, Austria, 2014.
- [24] T. El Gamal. A public key cryptosystem and a signature scheme based on discrete logarithms. In G. R. Blakley and D. Chaum, editors, *CRYPTO’84, Advances in Cryptology*, LNCS 196, pages 10–18, Santa Barbara, USA, 1984. Springer.
- [25] A. Fiat and A. Shamir. How to prove yourself: Practical solutions to identification and signature problems. In A. M. Odlyzko, editor, *CRYPTO’86, 6th Annual International Cryptology Conference on Advances in Cryptology*, LNCS 263, pages 186–194, Santa Barbara, USA, 1986.
- [26] J. Fried, P. Gaudry, N. Heninger, and E. Thomé. A kilobit hidden SNFS discrete logarithm computation. *IACR Cryptology ePrint Archive*, 2016/961, 2016.
- [27] D. Galindo, S. Guasch, and J. Puiggalí. Swiss online voting protocol. Technical report, Scytl Secure Electronic Voting, Barcelona, Spain, 2016.
- [28] I. S. Gebhardt Stenerud and C. Bull. When reality comes knocking – Norwegian experiences with verifiable electronic voting. In M. J. Kripp, M. Volkamer, and R. Grimm, editors, *EVOTE’12, 5th International Workshop on Electronic Voting*, number P-205 in Lecture Notes in Informatics, pages 21–33, Bregenz, Austria, 2012.

- [29] K. Gjøsteen. The Norwegian Internet voting protocol. In A. Kiayias and H. Lipmaa, editors, *VoteID'11, 3rd International Conference on E-Voting and Identity*, LNCS 7187, pages 1–18, Tallinn, Estonia, 2011.
- [30] R. Haenni, E. Dubuis, R. E. Koenig, and P. Locher. Process models for universally verifiable elections. In R. Krimmer, M. Volkamer, V. Cortier, R. Goré, M. Hapsara, U. Serdült, and D. Duenas-Cid, editors, *E-Vote-ID'18, 3rd International Joint Conference on Electronic Voting*, LNCS 11143, pages 84–99, Bregenz, Austria, 2018.
- [31] R. Haenni, R. E. Koenig, and E. Dubuis. Cast-as-intended verification in electronic elections based on oblivious transfer. In J. Barrat Robert Krimmer, Melanie Volkamer, J. Benaloh, N. Goodman, P. Ryan, O. Spycher, V. Teague, and G. Wenda, editors, *E-Vote-ID'16, 1st International Joint Conference on Electronic Voting*, LNCS 10141, pages 277–296, Bregenz, Austria, 2016.
- [32] R. Haenni, P. Locher, R. E. Koenig, and E. Dubuis. Pseudo-code algorithms for verifiable re-encryption mix-nets. In M. Brenner, K. Rohloff, J. Bonneau, A. Miller, P. Y. A. Ryan, V. Teague, A. Bracciali, M. Sala, F. Pintore, and M. Jakobsson, editors, *FC'17, 21st International Conference on Financial Cryptography*, LNCS 10323, pages 370–384, Silema, Malta, 2017.
- [33] F. Hao. Schnorr non-interactive zero-knowledge proof. RFC 8235, IETF Network Working Group, 2017.
- [34] S. Hauser and R. Haenni. A generic interface for the public bulletin board used in UniVote. In P. Parycek and N. Edelmann, editors, *CeDEM'16, 6th International Conference for E-Democracy and Open Government*, pages 49–56, Krems, Austria, 2016.
- [35] S. Hauser and R. Haenni. Implementing broadcast channels with memory for electronic voting systems. *JeDEM – eJournal of eDemocracy and Open Government*, 8(3):61–79, 2016.
- [36] J. Heather and D. Lundin. The append-only web bulletin board. In P. Degano, J. Guttman, and F. Martinelli, editors, *FAST'08, 5th International Workshop on Formal Aspects in Security and Trust*, LNCS 5491, pages 242–256, Malaga, Spain, 2008.
- [37] J. Katz and Y. Lindell. *Introduction to Modern Cryptography*. CRC Press, 2nd edition, 2015.
- [38] Donald E. Knuth. *The Art of Computer Programming*, volume 2, Seminumerical Algorithms. Addison Wesley, 3rd edition, 1997.
- [39] H. Krawczyk. Cryptographic extraction and key derivation: The HKDF scheme. In T. Rabin, editor, *CRYPTO'08, 30th Annual International Cryptology Conference*, LNCS 6223, pages 631–648, Santa Barbara, USA, 2010.
- [40] H. Krawczyk and P. Eronen. Hmac-based extract-and-expand key derivation function (hkdf). RFC 5869, IETF Network Working Group, 2000.
- [41] R. Krummenacher. Implementation of a web bulletin board for e-voting applications. Project report, Hochschule für Technik Rapperswil (HSR), Switzerland, 2010.

- [42] K. Kurosawa. Multi-recipient public-key encryption with shortened ciphertext. In D. Naccache and P. Paillier, editors, *PKC'02, 5th International Workshop on Theory and Practice in Public Key Cryptography*, LNCS 2274, pages 48–63, Paris, France, 2002.
- [43] H. Lipmaa. Verifiable homomorphic oblivious transfer and private equality test. In C. S. Lai, editor, *ASIACRYPT'03, 9th International Conference on the Theory and Application of Cryptology and Information Security*, LNCS 2894, pages 416–433, Taipei, Taiwan, 2003.
- [44] D. Lundin and J. Heather. The robust append-only web bulletin board. Technical report, University of Surrey, Guildford, U.K., 2008.
- [45] U. Maurer. Unifying zero-knowledge proofs of knowledge. In B. Preneel, editor, *AFRICACRYPT'09, 2nd International Conference on Cryptology in Africa*, LNCS 5580, pages 272–286, Gammarth, Tunisia, 2009.
- [46] U. Maurer and C. Casanova. Bericht des Bundesrates zu Vote électronique. 3. Bericht, Schweizerischer Bundesrat, 2013.
- [47] R. Oppliger. Addressing the secure platform problem for remote internet voting in Geneva. Technical report, Chancellory of the State of Geneva, 2002.
- [48] R. Oppliger. How to address the secure platform problem for remote internet voting. In *SIS'02, 5th Conference on "Sicherheit in Informationssystemen"*, pages 153–173, Vienna, Austria, 2002.
- [49] R. Oppliger. Traitement du problème de la sécurité des plates-formes pour le vote par internet à Genève. Technical report, ESECURITY Technologies, 2002.
- [50] R. Oppliger. E-voting auf unsicheren client-plattformen. *digma – Zeitschrift für Datenrecht und Informationssicherheit*, 8(2):82–85, 2008.
- [51] R. A. Peters. A secure bulletin board. Master's thesis, Department of Mathematics and Computing Science, Technische Universiteit Eindhoven, The Netherlands, 2005.
- [52] C. P. Schnorr. Efficient signature generation by smart cards. *Journal of Cryptology*, 4(3):161–174, 1991.
- [53] O. Spycher, M. Volkamer, and R. E. Koenig. Transparency and technical measures to establish trust in Norwegian Internet voting. In A. Kiayias and H. Lipmaa, editors, *VoteID'11, 3rd International Conference on E-Voting and Identity*, LNCS 7187, pages 19–35, Tallinn, Estonia, 2011.
- [54] B. Terelius and D. Wikström. Proofs of restricted shuffles. In D. J. Bernstein and T. Lange, editors, *AFRICACRYPT'10, 3rd International Conference on Cryptology in Africa*, LNCS 6055, pages 100–113, Stellenbosch, South Africa, 2010.
- [55] T. Truderung. Cast-as-intended mechanism with return codes based on PETs. In *E-Vote-ID'17, 2nd International Joint Conference on Electronic Voting*, Bregenz, Austria, 2017.
- [56] D. Wikström. A commitment-consistent proof of a shuffle. In C. Boyd and J. González Nieto, editors, *ACISP'09, 14th Australasian Conference on Information Security and Privacy*, LNCS 5594, pages 407–421, Brisbane, Australia, 2009.