My Gadget Just Cares For Me - How NINA Can Prove Security Against Combined Attacks

Siemen Dhooghe and Svetla Nikova

imec-COSIC, KU Leuven, Belgium
firstname.lastname@esat.kuleuven.be

Abstract In order to thwart Differential Power Analysis (DPA) and Differential Fault Analysis (DFA) attacks, we require the implemented algorithm to ensure correct output and sensitive variable privacy. We propose security notions to determine an algorithm's security against combined attacks consisting of both faults and probes on circuit wires. To ease verification, help create secure components, and isolate primitives in protocols, we extend our notions to capture secure compositions. We propose the NINA property which forms the link between the established Non-Interference (NI) property and our composable active security property, Non-Accumulation (NA).

To illustrate the NINA property, we prove the security of three multiplication gadgets: an error checking duplication gadget; an error correcting duplication gadget; and an error checking polynomial gadget. Our proofs illustrate that the error detecting gadgets admit to statistical ineffective faults. We also prove the error correcting gadget attains the stronger *Independent NINA* property meaning that faults do not affect its sensitive variable privacy. Lastly, we prove the combined security of a polynomial based method using the error detecting properties of Shamir's secret sharing.

Keywords: Combined Security · DPA · DFA · SIFA · Masking · Security Models

1 Introduction

Differential Fault Analysis (DFA) is an attack on a physical device which effectively breaks a cipher by using incorrect ciphertexts due to well-placed faults in the encryption procedure and was discovered by Biham and Shamir in 1997 [8]. Differential Power Analysis (DPA) is an attack which uses a cryptographic device's power consumption to launch a divide-and-conquer attack on the private key as first described by Kocher et al. in 1999 [30]. To enable key-extraction via DFA or DPA, several physical attacks can be used against the implementation, we differentiate passive, active, and combined attacks. Passive attacks observe the behaviour of a device during its process, such as observing the process time or the device's power consumption. Active attacks tamper with the device's functioning, such as inducing computational errors by fault injections. Combining passive and active attacks enables either enhanced tampering or observation of

the device's reaction to tampering. As DFA and DPA attacks form significant threats against keyed primitives there is a need for study to ensure the black-box secure primitive can run in an unprotected environment.

In order to defend against physical attacks without using expensive custom hardware such as shields and detectors it is the algorithm that needs to counteract passive, active, and combined attacks by securing it in a formal security model. Passive adversary models and their corresponding security notions have improved significantly over the last five years, largely due to the introduction of the probing adversary by Ishai et al. [29]. This adversary is capable of reading the exact values on a number of circuit wires. The minimal number of wires the adversary observes to learn a sensitive variable is defined as the order of probing security. Duc et al. showed that the noisy leakage model reduces to the probing model assuming the presence of sufficient noise and independent wire leakage, as a result an implementation's signal to noise ratio is exponentially related to its probing security order [19]. While the probing model helps to verify implementations, the time complexity is exponential in the security order which is therefore not cost effective for larger implementations such as symmetric ciphers. To streamline this verification procedure, Barthe et al. proposed a composable security definition called Strong Non-Interference (SNI) [3]. This approach views circuits as the composition of several components and forms a sufficient security condition, such that when multiple components are linked together the total circuit is probing secure. Composable security definitions allow designers to verify and optimise separate circuit components which are small enough for a brute force verification technique. This technique has been adopted in several tools to quickly verify implementations based on modular designs [4, 7, 16]. The importance of a formal security notion, such as the probing model, includes the need of assurance in high-end secure devices. To guarantee such assurance, the Common Criteria was proposed as an international standard. These criteria specify the security and assurance users can have in their sensitive devices where the strongest criterion requires a target of evaluation to have a formally verified design which is only possible with formal security notions [22].

Apart from security models, the current literature provides countermeasures against passive attacks. One example is the methodology of Ishai, Sahai and Wagner (ISW) which guarantees protection of arbitrary circuits against passive attacks using the previous discussed probing model [29]. This countermeasure led to further study to increase its security and efficiency [5–7,9,15,20,25,39]. Another methodology to secure implementations is described in Threshold Implementations by Nikova et al. [32]. By extensively using the masking scheme and cipher properties, they minimise the countermeasure's latency and randomness costs and as a result the method has been used to defend various symmetric primitives [14,26,31,33,35].

Despite having formal security notions and countermeasures against passive attacks, there are only few works which consider active and combined attacks. The first is Private Circuits II [28] which provides a countermeasure where the active adversary is modelled as one who faults a bounded number of wires per

clock cycle. By viewing faults as probes, the work naturally offers protection against a combined adversary. However, the implementation of the countermeasure and its efficiency is currently still a challenge [13]. Later on, the work of ParTI [38] proposes to encode intermediate variables with error correcting codes to detect errors. To protect against passive attacks, they apply threshold implementations on top of the encoding. The results are promising as they succeed in protecting the LED cipher on FPGA. However, they only provide argumentation for active security leaving out combined security and a formal adversary model. As efficiency is a major concern for practical applications, the work of Impeccable Circuits [1] only focuses on active attacks to find very efficient countermeasures. They consider an adversary who faults up to a given number of gates and consider compositional security, i.e., they look at the propagation of faults in their components. Previous works looked at adversaries faulting and reading separate wires, the work of CAPA [36] considers stronger adversaries. They use multiparty computation to provide provable security against combined attacks by proposing a new adversary model, the tile probe-and-fault model. This model considers an adversary who is capable of reading and faulting whole areas in the implementation thus ensuring hardware protection against combined attacks. However, due to their security model the countermeasures are heavy.

The adversaries considered in Private Circuits II and Impeccable Circuits are a good start towards formalising active and combined security but they do not yet allow for composable combined security definitions which are needed by designers. In this work, we combine the wire faulting adversary with the usual probing adversary to consider an attacker who can read and fault a given number of wires in a circuit. Similar to the proposition of Non-Interference by Barthe et al. [3], we build further on our adversary model by considering a modularised circuit and proposing sufficient security conditions (SNA and SNINA) such that modular compositions remain secure.

To show our security notions in action, we propose three SNINA secure multiplication gadgets. While two of these gadgets are based on duplicated Boolean masking, the third is based on polynomial masking and shows that our proposed security notion is not dependent on the used secret sharing scheme. Additionally, we find that error detecting multiplication gadgets are prone to statistical ineffective faults (SIFA) introduced in [18] which are the more mature version of ineffective faults introduced in [12]. These attacks aim to break the privacy of a countermeasure by injecting a fault and viewing whether the state of its output has changed. In order to thwart them, we propose an error correcting multiplication gadget based on duplicated Boolean masking. We then show that this gadget achieves an even stronger notion of combined security where faults do not affect the privacy of the scheme.

2 The Circuit Model

We introduce gadgets, private circuits, and the notion of simulability. Similar to [29], we represent computations in arithmetic circuit form, a directed acyclic

graph whose nodes are operations over a finite field \mathbb{F} and whose edges are wires. Additionally, we consider probabilistic arithmetic circuits, meaning circuits with nodes having no input and uniform random elements over \mathbb{F} as output; this randomness is independent and identically distributed and the correctness of the circuit is not dependent on it. In order to resist fault attacks, we consider nodes with no output and which can abort the computation. This abort signal works as a broadcast making all wires in the circuit read \bot when the signal is sent out. The adversary also receives this abort signal as it can see from the state of the output whether the circuit aborted or not.

A probabilistic circuit with shared inputs/outputs and, if needed, the capability to abort the computation is dubbed a gadget.

Definition 1 (Gadget). A gadget G is a probabilistic circuit with input in \mathbb{F}^{nm} (m inputs where each input is divided in n shares), uniform randomness $r \in \mathbb{F}^{\alpha}$, and a shared output in $\mathbb{F}^{nm'}$.

Additionally, we define private circuits as probabilistic circuits consisting of a gadget, where its inputs are first shared and the shared outputs are reconstructed.

Definition 2 (Private Circuit [29]). A private circuit implementing the function $f: \mathbb{F}^m \to \mathbb{F}^{m'}$ is defined by a triple $(\mathcal{I}, \mathcal{C}, \mathcal{O})$, where

- $-\mathcal{I}: \mathbb{F}^m \to \mathbb{F}^{nm}$ is a probabilistic circuit with uniform randomness, called input encoder;
- $-\mathcal{C}: \mathbb{F}^{nm} \to \mathbb{F}^{nm'}$ is a gadget with uniform randomness;
- $-\mathcal{O}: \mathbb{F}^{nm'} \to \mathbb{F}^{m'}$ is a circuit, called output decoder.

Since we will be working with composable security definitions, we typically consider that private circuits are composed of several gadgets, i.e., the output of one gadget forms the input of another.

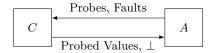


Figure 1. Interaction between a circuit C and an adversary A.

We aim to protect against passive, active or combined adversaries as those who interact with a circuit by placing probes, faults, or both respectively. The circuit responds to this adversary by setting or toggling the values on the faulted wires and returning the values on the probed wires. The state of the abort signal (true or false) is returned as well.

¹ On hardware this functionality is replaced a specialised mechanism such as a cascading gadget from [28].

In order to make simulation based proofs for the secrecy of shared variables in gadgets, we define simulability similar to the definitions proposed in [5,9]. However, we additionally consider that up to k wires in that gadget have been faulted and that the gadget can abort. Here the adversary (distinguisher) is either interacting with the actual gadget or with a simulator. This simulator is given only a part of the input and does not know the secrets of the gadget. The distinguisher's goal is to determine whether it is interacting with the simulator or with the actual gadget. A failure to do so implies that the adversary can know at most the shares given to the simulator and as a result only some inputs of the gadget.

Definition 3 (Simulability). Let $P = \{p_1, ..., p_d\}$ be a set of d probes of a gadget C with m inputs where each input is divided in n shares. Let the set of q shares of each input given to the simulator be denoted by $I = \{(i_1, j_1), ..., (i_m, j_q)\}$ $\subset \{1, ..., m\} \times \{1, ..., n\}$. Let $F = \{(f_1, e_1), ..., (f_k, e_k)\}$ be a set of k injected faults e_i (either set or add) on the wire f_i in C. Denote $C_{P,F}$ as the circuit C with probed wires as per P and injected faults as per F. Finally, let $L \in \{0, 1\}$ denote the state of the abort signal in the circuit.

We define the simulator S and distinguisher D as the following probabilistic functions.

$$S: \mathbb{F}^q \times \mathbb{F}^k \to \mathbb{F}^d \times \{0, 1\}$$
$$D: \mathbb{F}^d \times \{0, 1\} \times \mathbb{F}^k \times \mathbb{F}^{nm} \to \{0, 1\}$$

We say that the set of probes P and the state of the abort signal \bot of the faulted circuit C_F can be simulated with the set of input wires I if there exists a simulator S, such that for any distinguisher D and any inputs $a_{*,*}$, we have that

$$|\Pr[D(C_{P,F}(a_{*,*}), F, a_{*,*}) = 1] - \Pr[D(S(I,F), F, a_{*,*}) = 1]|$$

is negligible in d, where the probability is taken over the random coins in C, S and D.

3 Security Definitions

In this section we specify orders of passive, active, and combined security and expand them to composable security notions which is the focus of our work. Our motivation to propose compositional security notions is threefold.

- Efficient Verification. The probing and wire faulting security model's verification time is exponential in their security order. As a result, verifying larger circuits such as a symmetric cipher quickly becomes infeasible. To leverage this complexity constraint, composable security definitions allow for the verification of smaller blocks even for larger security orders.
- Optimised Building Blocks. Composable security notions allow designers
 to create smaller designs which allow for brute force search techniques on
 their implementation to maximise efficiency. Since a proof of composable

- security considers arbitrary security orders, these designs can be generalised to work for any security order allowing for efficient and flexible building blocks to secure arbitrary protocols.
- Compartmentalisation. Symmetric ciphers are not often used in a standalone setting. Instead they are used in a mode of operation as an encryption scheme; to generate a stream cipher for authenticated encryption; or as a compression for hash functions. A cipher secured with a non-composable notion can still be insecure as part of a protocol contrary to securing with compositional notions.

3.1 Orders of Security

Passive Security. To model passive security we consider the known probing adversary who can read the exact values of up to a threshold number of wires in a gadget. The order of passive security is the usual order of probing security.

Definition 4 (Order of passive security [29,37]). A private circuit is d^{th} -order passive secure (d^{th} -order probing secure) if every d-tuple of the gadget's intermediate variables is independent of any sensitive variable.

Active Security. We ensure protection against an adversary who is capable of faulting a given number of wires in the circuit. We note that similar adversaries have been proposed in Private Circuits II [28] and Impeccable Circuits [1]. The order of active security is determined by the number of wires in the circuit the adversary needs to fault in order to create an incorrect output. Such incorrect outputs are important as they can activate DFA attacks, thus to secure implementations we require that the private circuit either gives back a correct output or the process is aborted.

Definition 5 (Order of active security). A private circuit is k^{th} -order active secure if any set of k faults on the gadget's intermediate variables results in either abort \perp or a correct output.

Note that active security guarantees output correctness and does not consider fault attacks which target the privacy of a scheme such as ineffective faults.

Combined Security. We protect against a combined adversary who both faults and probes wires. We consider a private circuit secure if it retains both its privacy and correctness against the combined adversary. This gives us the following combined security definition.

Definition 6 (Order of combined security). A private circuit is (d, k)order combined secure if for any set of k faults and d probes on the gadget's
intermediate variables, the following holds.

- (a) Privacy: The probed d-tuple with the state of the abort signal is independent on any sensitive variable.
- (b) Correctness: The circuit either aborts \perp or gives a correct output.

The combined security model with d=0 still differs from the active security model as the combined security model considers that an adversary can use the knowledge on the state of the abort signal to derive the private circuit's internal variables. The difference between the two models thus lies in the combined security model looking at both the privacy and correctness of a circuit while active security only considers its correctness.

3.2 Composable Notions of Security

We note that the previously discussed security conditions are not composable, i.e., the composition of multiple secure gadgets can be insecure. Thus the previous security conditions should be applied to the entire implementation, instead we look at composable security notions. We note that with a composition of gadgets we mean that the output of one gadget becomes an input of another, for an example see Figure 2.

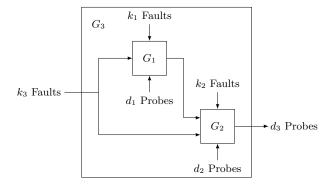


Figure 2. An example of a composition of two gadgets and the potential faults and probes on them.

Passive Security. The security notion for composable passive security has been studied by Barthe et al. [3] who defined the notion of Non-Interference (NI) using simulation based security (see Definition 3).

Definition 7 (d Non-Interferent (d-NI) [3]). A gadget G is d-NI if any set of at most $d' \leq d$ probes can be simulated with at most d' shares of each input.

Intuitively, the above model grants composable security since a probed value in a gadget can be simulated with an input share, which on its turn is the output share of a previous gadget. In case the latter gadget is also non-interferent, this output value can again be simulated with an input share. This chains until we reach the encoding function in a private circuit (Definition 2). Since the adversary can only probe d values we only need to use a secret sharing scheme of passive

threshold at least d to protect against our probing adversary. While the notion of non-interference is a good start and captures a composable security notion over the serial composition of gadgets, the notion is not sufficient to provide protection when gadgets are composed in parallel (e.g., when two gadgets share the same input). To this end Barthe et al. introduced the notion of Strong Non-Interference (SNI).

Definition 8 (d-Strong Non-Interferent (d-SNI) [3]). A gadget G is d-SNI if any set of d_1 probes on its intermediate variables and every set of d_2 probes on its output shares such that $d_1 + d_2 \leq d$, the totality of the probes can be simulated by only d_1 shares of each input.

We note that intermediate variables can also be the input or output variables of the gadget.

Active Security. Recall that we defined the order of active security as the maximal number of faulty wires such that the circuit still returns a correct output. We now make this into a composable notion, thus we look at the effect of a fault in a gadget which is part of a larger whole. Ideally an injected fault in the gadget is not propagated, i.e., the fault does not affect the output of that gadget. However, the adversary can always fault its output directly, meaning that we can never guarantee that all outputs of a faulted gadget are correct. Instead, we are interested in gadgets which do not accumulate faults. In other words, we need a fault on a single input or intermediate wire to affect only a single output of the gadget. We relax this requirement by allowing countermeasures to abort the computation (e.g., by using error detecting methods). We thus find composable active security notions which are similar in nature to the definitions of NI and SNI discussed earlier. Our first notion is Non-Accumulation (NA).

Definition 9 (k-Non-Accumulative (k-NA)). A gadget G is k-NA if for any set of $k' \leq k$ errors, the gadget either aborts or gives an output with at most k' errors.

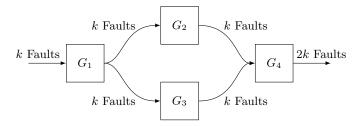


Figure 3. An example of the propagation of faults over several k-NA gadgets for which a stronger composability notion is needed.

For a gadget which is k-NA, k faults on its intermediate variables result in the gadget giving an output with at most a total of k faults. When compos-

ing gadgets, a stronger notion of non-accumulation is needed to guarantee the security of the composition. For example, consider the case given in Figure 3 where each gadget G_i is k-NA. If an adversary injects k faults in the input of G_1 , the gadget will give an output with at most k faulty shares. These faults propagate to the inputs of G_2 and G_3 which, because both gadgets are k-NA, results in a worst case scenario where G_4 gets an input with a total of 2k faulty shares. The end result is a sharing with 2k faulty shares even though only k faults were injected. To avoid such an accumulation of faults, one needs gadgets which are capable of erasing the errors from their input. The following definition of Strong Non-Accumulation (SNA) is sufficient to arbitrarily compose gadgets and be assured of their active security.

Definition 10 (k-Strong Non-Accumulative (k-SNA)). A gadget G is k-SNA if for any set of k_1 errors on each input and every set of k_2 errors on the intermediate variables, with $k_1 + k_2 \leq k$, the gadget either aborts or gives an output with at most k_2 errors.

Combined Security. We now look at composable security notions considering circuits which are both probed and faulted. First, we need to guarantee the correctness of the output of each gadget. To capture the effect of faults in compositions of gadgets, we use an argument similar as the one on active security. Thus we need that an injected fault in a gadget propagates to at most one output share. However, the adversary can now place probes and thus learn part of the computation made in the gadgets. As a result, the combined security notion needs to capture the probability of an adversary breaking the correctness of a gadget given several faults and probes. In this work we only propose countermeasures for which this probability is 100%, to give an example of a countermeasure for which this probability is lower we refer the reader to the CAPA countermeasure [36]. Apart from guaranteeing the correctness of a gadget, we also guarantee its sensitive variable privacy for which we use simulation based arguments similar to non-interference. As mentioned by Clavier et al. [12], fault injections can act as a probing tool (think of an adversary faulting away the randomness in a gadget). Thus we treat faults as probes giving extra shares to the simulator per injected fault (though we see later on that this is not always needed). Additionally, to give designer the freedom to make countermeasure more efficient we consider security with abort. To capture the effect of the abort signal potentially revealing secrets in the gadget, we require the simulator to reproduce this signal given the injected errors and some input shares. As a result, we design a composable security notion of order (d, k) such that the gadget is (d', k')-order combined security for all sets of $d' + k' \leq d$ probes and $k' \leq k$ faults. We dub our notion NINA derived from the concatenation of the names Non-Interference (NI) and Non-Accumulation (NA).

Definition 11 ((d,k**)-NINA).** A gadget G is (d,k)-NINA if for any set of $k' \le k$ errors and any set of d' probes, such that $d' + k' \le d$, the following holds.

- (a) Privacy: The probes and the abort signal can be simulated with d' + k' shares of each input and the injected errors.
- (b) Correctness: The gadget either aborts or gives an output with at most k' errors.

The notion of NINA with a high threshold sharing scheme implies the notion of combined security (see Definition 6). This follows from the simulation based security which states that the adversary can learn up to a threshold number of the gadget's inputs which, if lower than the passive threshold of the sharing scheme, gives no information on the gadget's secrets. Similarly, since the adversary can only fault up to a threshold number of outputs, a decoding gadget can detect or correct those errors given that the sharing scheme has enough redundancy in it. A formal proof of this implication is found in Appendix A.

Theorem 1. A (d,k)-NINA gadget G with input encoding \mathcal{I} and output decoding \mathcal{O} using a secret sharing scheme with passive threshold at least d and active threshold at least k is (d',k')-order combined secure for any $d'+k' \leq d$ and $k' \leq k$.

As a result, if we prove a gadget is NINA, we know it is combined secure. However, just as with non-interference, the NINA notion is not sufficient for composability. To this end we introduce "Strong NINA" (SNINA).

Definition 12 ((d, k)-SNINA). A gadget G is (d, k)-SNINA if for any set of k_1 errors on each input and k_2 intermediate errors, any set of d_1 intermediate probes, any set of d_2 probes on the output, such that $d_1 + d_2 + k_1 + k_2 \le d$ and $k_1 + k_2 \le k$, the following holds.

- (a) Privacy: The probes and the abort signal can be simulated with $d_1 + k_1 + k_2$ shares of each input and the injected errors.
- (b) Correctness: The gadget either aborts or gives an output with at most k_2 errors.

The notion of SNINA is sufficient for composability. In other words the composition of two SNINA gadgets is again SNINA (for a proof see Appendix B).

Theorem 2. The composition of two (d,k)-SNINA gadgets is (d,k)-SNINA.

The above theorem together with Theorem 1 implies that the notion of SNINA is a sufficient condition to achieve composable combined security.

Remark 1. We note that there are variants in between NINA and SNINA, these hybrid definitions (SNI-NA and NI-SNA) are given in Appendix D. While these definitions are not sufficient to guarantee arbitrary composition of gadgets, they allow for a secure countermeasure using minimal error check and refresh gadgets similar to what was done in [7].

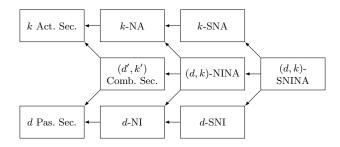


Figure 4. A short overview of security models and relations between them.

Nevertheless, we find that there is a stronger property than NINA which gives improved protection. In case we use error correcting techniques instead of error detecting ones, specialised gadgets can attain a stronger security condition where faults are no longer modelled as probes. Thus we propose a security notion where we claim an adversary can not learn anything by faulting a gadget which manifests itself in the security definition as the simulator not getting an extra input share for an injected fault. The result of this change is captured in the following definition which we dub "Independent NINA" or ININA.

Definition 13 ((d, k**)-ININA).** A gadget G is (d, k)-ININA if for any set of $k' \le k$ errors and any set of d' probes, such that $d' \le d$, the following holds.

- (a) Privacy: The probes can be simulated with d' shares of each input and the injected errors.
- (b) Correctness: The gadget gives an output with at most k' errors.

The above definition can again be made into a property which is sufficient for arbitrary compositions. This gives us the notion of "Strong Independent NINA" or SININA for short.

Definition 14 ((d, k)-SININA). A gadget G is (d, k)-SININA if for any set of k_1 errors on each input and k_2 intermediate errors, any set of d_1 intermediate probes, any set of d_2 probes on the output, such that $d_1 + d_2 \leq d$ and $k_1 + k_2 \leq k$, the following holds.

- (a) Privacy: The probes can be simulated with d_1 shares of each input and the injected errors.
- (b) Correctness: The gadget gives an output with at most k_2 errors.

4 Combined Secure Duplicated Boolean Masking

In this section we introduce a combined secure methodology for an arbitrary security order. We work over bits \mathbb{F}_2 , share values using Boolean secret sharing and encode using duplication. We first introduce the secret sharing scheme and then move on to show our methodology. In Section 7 and Appendix F we prove the security of the gadgets.

4.1 Duplicated Boolean Masking

In order to defend algorithms against side-channel attacks a sound and widely deployed approach is the masking countermeasure which was introduced at the same time by Chari et al. [11] and by Goubin and Patarin [24]. The technique splits each key-dependent variable x in the algorithm into shares x_i such that $x = \sum_i x_i$ over a finite field \mathbb{F} . In case this field is binary, this masking method is referred to as Boolean masking. If no d shares give information on the secret we say that the masking scheme has a passive threshold d.

To defend an algorithm against fault attacks the core idea is to utilise redundancy to enable detection of the injected faults. This redundancy is found in encoding intermediate variables using error detecting codes. A popular encoding method is to duplicate intermediate variables, such that, by checking whether all duplicates are equal, an algorithm can detect injected faults. If all sets k faulty shares in a share vector are detectable, we say that the encoding scheme has an active threshold k.

In our work we make use of a duplicated Boolean masking approach which shares a secret x as a vector

$$(x_{1,1},...,x_{1,k+1},x_{2,1},...,x_{d+1,k+1}),$$

such that $\sum_{i=1}^{d+1} x_{i,\ell} = x$ for all $\ell \in [k+1]$ and $x_{i,1} = \ldots = x_{i,k+1}$ for all $i \in [d+1]$. This method has a passive threshold d meaning that no d shares give information on the secret x and an active threshold k meaning that any faults on at most k shares could be detected in the share vector.

4.2 Duplicated Boolean Methodology

We recall that our secret sharing scheme has a passive threshold d, meaning that an adversary needs to view at least d+1 shares to recover the secret, and an active threshold k, thus an adversary needs to inject at least k+1 errors for the fault to be undetectable. We note that our methodology is similar to the one from Private Circuits II [28]. The pseudo-code to secret share a value is given in Algorithm 1.

Algorithm 1: Duplicated Boolean sharing a secret a

```
Input: Secret a and uniform random values r_i
Output: Duplicated Boolean shares of a
for \ell \leftarrow 1 to k+1 do
for i \leftarrow 1 to d do
a_{i,\ell} \leftarrow r_i;
end
a_{d+1,\ell} \leftarrow a + \sum_{i=1}^d a_{i,\ell};
end
```

The addition between independent shared variables is quite simple and needs only component-wise addition between the shares. Thus, the addition between the sharing of a and b, giving a sharing of c = a + b, is made by $c_{i,\ell} = a_{i,\ell} + b_{i,\ell}$. To secure operations between shares and constants we ensure that the constant is not a single point of failure, as such it also needs to be duplicated, namely each constant is replicated (k+1) times to form a (k+1) tuple which is the encoded value of the constant. The addition of a shared value a with a constant c is done by adding the duplicated constant to the duplicated first Boolean share of the variable.

$$\forall \ell \in [k+1]: \ a_{1,\ell} \leftarrow a_{1,\ell} + c_{\ell}$$

A multiplication with a constant is done by multiplying the duplicated constant to each share.

$$\forall i \in [d+1], \ \forall \ell \in [k+1]: \ a_{i,\ell} \leftarrow a_{i,\ell} \cdot c_{\ell}$$

Since the above operations are all local, they are evidently (d, k)-NINA.

While linear operations are easily implemented, the multiplication between shared and encoded variables is more difficult. We give pseudo-code of our multiplication gadget in Algorithm 2. The gadget starts by multiplying two independent share vectors of a and b to create all cross products of the form a_ib_j . These cross products are then remasked by adding unique randomness $r_{i,j}$ (which is important for the SNI property). Since we add the same randomness over all duplicated cross products $(u_{i,j,\ell} \text{ for } \ell \in [k+1])$ all these cross products should be equal each other if no fault was injected. As a result, we can error check them (which is important for the SNA property).² To detect errors in the cross products it is sufficient to compare a share to all its duplicated versions, in symbols:

$$\forall i, j \in [d+1], \ \forall \ell \in [k+1]: \ u_{i,j,1} = u_{i,j,\ell}.$$

Since we are working over bits, this translates to aborting the computation in case one of the $u_{i,j,1} + u_{i,j,\ell}$ is equal to 1. This abort operation is considered as a command causing all variables in the implementation to read \bot as explained in our circuit model in Section 2 (in Section 4.3, we describe a gadget which implements an ideal abort operation is not available). In case no error is detected, the gadget sums up all the cross products for different indices j and returns a duplicated Boolean sharing of ab. The proof that this multiplication procedure is SNINA is given in Section 7.2. From this proof we see that there is a statistical ineffective fault attack (see [18]) which breaks the privacy of the algorithm. This attack works as follows, the adversary adds a non-zero fault to one of the $a_{i,\ell}$ shares (similarly $b_{i,\ell}$ shares). In case the protocol does not abort, the adversary learns that all $b_{i,\ell} = 0$ (similarly all $a_{i,\ell} = 0$), which means the adversary learns an input secret and breaks the privacy of the gadget. The probability for this attack to succeed is equal to $1/|\mathbb{F}_2|^{d+1}$. To increase the protection against the

² Note that if an adversary injects a fault directly in one of the random values $r_{i,j}$, it would not be detected. Nevertheless, the gadget still outputs a valid duplicated Boolean sharing so it does not affect the correctness of the gadget. Nevertheless, this fault should be carefully investigated for its effects on the gadget's privacy.

innefective fault, this probability needs to be made sufficiently small which is done by increasing d or by increasing the field size $|\mathbb{F}|$. In Section 5 we look at an error correcting variant of the multiplication gadget which is not vulnerable to an ineffective fault.

Algorithm 2: Multiplying duplicated Boolean shared values

```
Input: Independent shares of a and b, and uniform random r_{i,j}
Output: Shares of ab or \bot
     for \ell \leftarrow 1 to k+1 do
           for i \leftarrow 1 to d+1 do
                u_{i,i,\ell} \leftarrow a_{i,\ell} b_{i,\ell};
                for j \leftarrow i+1 to d+1 do
                      u_{i,j,\ell} \leftarrow a_{i,\ell}b_{j,\ell} + r_{i,j};
                      u_{j,i,\ell} \leftarrow a_{j,\ell}b_{i,\ell} + r_{i,j};
                end
           end
     end
     for \ell \leftarrow 2 to k+1 do
           for i \leftarrow 1 to d+1 do
                for j \leftarrow 1 to d+1 do
                      t_{i,j,\ell} \leftarrow u_{i,j,1} + u_{i,j,\ell};
                      if t_{i,j,\ell} = 1 then return \perp;
                 end
           end
     end
     for \ell \leftarrow 1 to k+1 do
           for i \leftarrow 1 to d+1 do
                c_{i,\ell} \leftarrow \sum_{j=1}^{d+1} u_{i,j,\ell};
           end
     end
```

In Algorithm 3 we provide a method to refresh the randomness of a shared variable and check whether there are errors present on its shares. In Appendix F we prove that Algorithm 3 is SNINA. We note that this gadget can be used to transform a NINA secure operation into its SNINA variant by serially composing the NINA gadget with Algorithm 3. This follows from Theorem 3 which states that the serial composition between a NINA gadget and an SNINA gadget is again SNINA. We leave the proof of this theorem for Appendix C.

Theorem 3. The serial composition of a single input, output (d, k)-NINA gadget with a (d, k)-SNINA gadget is again (d, k)-SNINA.

Thus sometimes one can substitute SNINA gadgets with NINA ones without sacrificing security. This reduces costs as NINA secure gadgets are generally more efficient than their SNINA variants.

Algorithm 3: Refreshing and checking a duplicated Boolean sharing

```
Input: Duplicated Boolean shares of a and uniform random values r_{i,j}
Output: Refreshed and checked shares of a or \bot
     for \ell \leftarrow 2 to k+1 do
          for i \leftarrow 1 to d+1 do
               t_{i,\ell} \leftarrow a_{i,1} + a_{i,\ell};
               if t_{i,\ell} = 1 then return \perp;
          end
     end
     for \ell \leftarrow 1 to k+1 do
          for i \leftarrow 1 to d+1 do
               for j \leftarrow i+1 to d+1 do
                   a_{i,\ell} \leftarrow a_{i,\ell} + r_{i,j};
                    a_{j,\ell} \leftarrow a_{j,\ell} + r_{i,j};
               end
          end
     end
```

Together, all gadgets described in this section form a methodology to secure arbitrary circuits as each algorithm over a finite field can be described in terms of additions and multiplications.

4.3 A Cascading Gadget

In case an abort mechanism is not available, we provide a circuit which erases all data when a fault is detected. This method is similar to the cascading gadget described in [28] and thus we lend its name. We first make a variable for the abort flag, we consider \bot_ℓ for $\ell \in [k]$. A priori all \bot_ℓ are equal to zero, however, when a fault is injected we require that each bit \bot_ℓ is set to one. In case the abort flag equals all one, no k-1 faults can change each bit \bot_ℓ back to 0. The above described functionality is implemented by duplicating the error checks in Algorithms 2 and 3. For example, the error checking component (the first lines) of Algorithm 3 would be changed to the following.

```
\begin{array}{l} \text{for } m \leftarrow 1 \text{ to } k \text{ do} \\ \text{for } \ell \leftarrow 2 \text{ to } k + 1 \text{ do} \\ \text{for } i \leftarrow 1 \text{ to } d + 1 \text{ do} \\ & \perp_m \leftarrow (a_{i,1} + a_{i,\ell}) \vee \perp_m; \\ \text{end} \\ \text{end} \\ \text{end} \end{array}
```

From the above algorithm it is clear that in case one of the $a_{i,1}$ does not equal $a_{i,\ell}$ all bits \perp_m are set to one and no k-1 faults can set them all back to zero.

With the above abort flag as a global variable and its functionality as described above, we can easily describe a gadget which erases its input in case a bit \perp_m is equal to one. We give the pseudo-code of this gadget in Algorithm 4.

${\bf Algorithm~4:}~{\bf Cascading~a~duplicated~Boolean~sharing}$

```
Input: Shares of a and the abort state \perp_m for m \in [k]

Output: The shares of a or all 0

for \ell \leftarrow 1 to k+1 do

for i \leftarrow 1 to d+1 do

a_{i,\ell} \leftarrow a_{i,\ell} \prod_{m=1}^k (1+\perp_m);

end

end
```

In case Algorithm 4 is serially composed with each Algorithm 2 or Algorithm 3 in a circuit with a final error check, our duplicated Boolean masking methodology is secure against combined attacks without the need of an ideal abort command.

5 A Correcting Multiplication

In the previous section we gave a combined secure methodology based on detecting errors using duplicated Boolean shares. From its proof of security in Theorem 5 we can see that Algorithm 2 is vulnerable against a statistical ineffective fault. To avoid this vulnerability one can use an error correction method instead of an error detection one. As there is no longer an abort signal, a fault does not change the state of the output and as a result ineffective faults are now actually ineffective. Note that this comes at the increased cost of using extra shares and operations to enable error correction.

Instead of just replacing the error detection mechanisms with error correction ones, we go one step further and create an error correcting variant of Algorithm 2 which attains Strong Independent NINA security (Definition 14). Whereas Algorithm 2 was secure against d probes and k faults where the combined number of probes and faults wouldn't exceed d, our new algorithm does not require this restriction meaning that it is secure against up to d probes and k faults at the same time. In other words, an adversary faulting the new multiplication gadget can not harm the privacy of the gadget.

We introduce the error correcting multiplication gadget. We again work over bits \mathbb{F}_2 , share values using d Boolean secret shares, but now encode using 2k+1 duplicated shares (instead of k+1 shares). As such, the secret sharing scheme

Algorithm 5: Multiplying shares with error correction

```
Input: Independent shares of a and b, and uniform random r_{i,i,\ell}
Output: Shares of ab
      for \ell \leftarrow 1 to 2k + 1 do
            for i \leftarrow 1 to d+1 do
                 u_{i,i,\ell} \leftarrow a_{i,\ell}b_{i,\ell};
                 for j \leftarrow i+1 to d+1 do
                       u_{i,j,\ell} \leftarrow a_{i,\ell} b_{j,\ell};
                       u_{j,i,\ell} \leftarrow a_{j,\ell} b_{i,\ell};
                       for m \leftarrow 1 to k+1 do
                             u_{i,j,\ell} \leftarrow u_{i,j,\ell} + r_{i,j,m};
                             u_{j,i,\ell} \leftarrow u_{j,i,\ell} + r_{i,j,m};
                       end
                 end
            end
      end
      for \ell \leftarrow 1 to 2k + 1 do
            for i \leftarrow 1 to d+1 do
                 for i \leftarrow 1 to d+1 do
                        v_{i,j,\ell} \leftarrow \text{Maj}(u_{i,j,1}, ..., u_{i,j,2k+1});
            end
      end
      for \ell \leftarrow 1 to 2k + 1 do
            for i \leftarrow 1 to d+1 do
                 c_{i,\ell} \leftarrow \sum_{j=1}^{d+1} v_{i,j,\ell};
            end
      end
```

has a passive threshold d, meaning that an adversary needs to view at least d+1shares to recover the secret, and an active threshold k, thus an adversary needs to inject at least k+1 errors for the fault to be uncorrectable (note the difference with undetectability of faults). We give the pseudo-code of the multiplication gadget in Algorithm 5. The error correcting gadget works similar to the error detecting one. It starts by multiplying two independent share vectors of a and bto create all cross products. These cross products are then remasked by adding k+1 random elements $r_{i,j,\ell}$ to each of them. As a result, since each cross product is masked by k+1 random values, no set of k faults can remove all random values on a cross product. Since we add the same randomness over all duplicated cross products $(u_{i,i,\ell} \text{ for } \ell \in [2k+1])$ all these cross products still equal each other if no fault was injected. As a result, we can error correct them. An error correction on duplicated shares is done by majority voting the shares. If at least k+1 out of 2k+1 cross products were equal to zero, the result of this majority vote is zero otherwise it is equal to one. For brevity, we denote this operation "Maj", where we assume for brevity that a probing adversary can view all arguments given to

the Maj function with one probe. We stress that this error correction procedure is independently applied to each cross product, such that a single fault can only affect one corrected cross product. Our multiplication gadget again ends by summing up all the cross products for different indices j and returns a duplicated Boolean sharing of ab. The proof that this multiplication procedure is SININA is given in Theorem 6.

6 Combined Secure Polynomial Masking

Additional to the duplicated Boolean masking countermeasures, we introduce a polynomial masking based countermeasure. We note that polynomial masking has been used several times to passively protect implementations [10,17,21,23,27,34]. The benefit of this countermeasure is that the total number of shares needed to protect against d probes and k faults is now n = d + k + 1 instead of n = (d+1)(k+1) as for duplicated Boolean masking and thus, for a larger security order, the overhead for combined security will be lower compared to a duplicated Boolean countermeasure.

We first introduce Shamir's secret sharing and follow-up by proposing our multiplication gadget where we leave the privacy part of the SNINA security to Theorem 10 in Appendix G.

6.1 Shamir's Secret Sharing

Shamir's secret sharing scheme is a linear secret sharing scheme where the secret a is divided in n shares by taking a random polynomial P over a finite field \mathbb{F}_q of degree d, such that P(0) = a. We denote the n distinct non-zero points α_i as the points in which we evaluate the polynomial P, these points are public. The shares are defined as the $P(\alpha_i)$ where, to reconstruct the secret, we make use of polynomial interpolation. The scheme has privacy d, meaning that to get information on the secret we need to see least d+1 shares. We denote the λ_i as the reconstruction constants, i.e., for a sharing $(a_1, ..., a_n)$ we have that $\sum_{i=1}^n \lambda_i a_i = a$. The λ_i are public and are constructed from the α_i . We denote M as the error check matrix with $m_{i,j}$ as the element on the i^{th} row and j^{th} column in the matrix, this matrix is also constructed from the α_i . The error check matrix has the property that for each sharing $(a_1, ..., a_n)$, $M(a_1, ..., a_n)^T = (0, ..., 0)^T \in \mathbb{F}_q^k$ if all shares are correct and that $M(a_1, ..., a_n)^T \neq (0, ..., 0)^T$ if up to k shares are erroneous. Thus the matrix M can detect up to k faults in a share vector.

6.2 A Multiplication Gadget

We specify a combined secure multiplication gadget based on polynomial masking. The pseudo-code is written out in Algorithm 6. We work over the binary field \mathbb{F}_q and share a secret in n=d+k+1 shares where the sharing scheme has a passive threshold d and an active threshold k.

The multiplication gadget starts by multiplying two independent share vectors of a and b to create all cross products a_ib_i . These cross products are then remarked by adding unique randomness. This randomness is taken as points on a polynomial r(x,y) of degree d in both x and y with r(0,0)=0. Thus r(x,y) is a bivariate polynomial through zero of degree d, the generation of such a polynomial is discussed in the following subsection. Using the properties of the error check matrix M as defined in the previous subsection, we check if there are any errors present on the remasked cross products. More specifically, we check all masked cross products formed with either the same a_i or b_i share. The added randomness does not stand in the way of the error checks as the randomness forms a polynomial of degree d over each individual check. Similarly, since the cross products are hidden behind the bivariate randomness, the error checks do not reveal any secrets. In case an error is detected, i.e., either $t_{1,i,\ell} \neq 0$ or $t_{2,i,\ell} \neq 0$, we abort the computation. In case no errors were detected, we recombine the cross products with the same a_i share such that we get a polynomial masking of the multiplication ab which ends the operation of the gadget. The proof that Algorithm 6 is SNINA is left to Theorem 10 in Appendix G. We note that this gadget, similar as Algorithm 2, is vulnerable to an ineffective fault which has a $1/|\mathbb{F}_q|^{d+1}$ probability to succeed.

Algorithm 6: Multiplying shared values using polynomial masking

```
Input: Independent shares of a and b, and random bivariate shares r_{i,j} of zero Output: Polynomial shares of ab or \bot
```

```
\begin{array}{l} \text{for } i \leftarrow 1 \text{ to } n \text{ do} \\ \text{ for } j \leftarrow 1 \text{ to } n \text{ do} \\ u_{i,j} \leftarrow a_i b_j + r_{i,j}; \\ \text{ end} \\ \end{array} \begin{array}{l} \text{end} \\ \text{for } \ell \leftarrow 1 \text{ to } n \text{ do} \\ \text{ for } i \leftarrow 1 \text{ to } n \text{ do} \\ t_{1,i,\ell} \leftarrow \sum_{j=1}^n m_{\ell,j} u_{i,j}; \\ \text{ if } t_{1,i,\ell} \neq 0 \text{ then return } \bot; \\ t_{2,i,\ell} \leftarrow \sum_{j=1}^n m_{\ell,j} u_{j,i}; \\ \text{ if } t_{2,i,\ell} \neq 0 \text{ then return } \bot; \\ \text{ end} \\ \end{array} \begin{array}{l} \text{end} \\ \text{for } i \leftarrow 1 \text{ to } n \text{ do} \\ c_i \leftarrow \sum_{j=1}^n \lambda_j u_{i,j}; \\ \text{end} \end{array}
```

6.3 Secure Randomness

In this section, we discuss the secure creation of the bivariate randomness $r_{i,j}$ required for Algorithm 6.

The creation of this randomness is described in Algorithm 7. This gadget starts by taking uniform random variables $z_{k,\ell}$ which are used to represent the coefficients of a bivariate polynomial r(x,y). This polynomial is n^2 times evaluated in each tuple (α_i, α_j) . However, to make sure the gadget would be passive secure, the above described method is applied d+1 separate times as otherwise each share $r(\alpha_i, \alpha_j)$ would depend on all random values $z_{k,\ell}$. The end result, bivariate random shares, are then obtained by summing up each result of the d+1 repetitions.

Algorithm 7: Generating combined secure bivariate randomness

```
Input: Uniform random values z_{k,\ell,m}
Output: Random bivariate shares r_{i,j} through zero

for m \leftarrow 1 to d+1 do

for i \leftarrow 1 to n do

for j \leftarrow 1 to n do

r_{i,j,m} \leftarrow \sum_{k,\ell} z_{k,\ell,m} \alpha_i^{k-1} \alpha_j^{\ell-1};

end

end

for i \leftarrow 1 to n do

for j \leftarrow 1 to n do

r_{i,j} \leftarrow \sum_{m} r_{i,j,m};

end

end

end
```

Remark 2. The randomness generation is expensive as it requires $\mathcal{O}(d^3)$ field units of randomness and $\mathcal{O}(n^2d^3)$ field operations. Optimisation techniques such as polynomial evaluation via the discrete Fourier transform [17] and packed secret sharing [27] could be used to lower the cost of the countermeasure.

7 Active and Combined Security of Algorithm 2

In this section, we prove the active and combined security of the error detecting duplicated Boolean multiplication gadget (Algorithm 2) using our composable security definitions given in Section 3.2. We note that for completeness and comparison purposes, we give a proof of the correctness and the SNI security of Algorithm 2 in Appendix E.

7.1 Active Security of Algorithm 2

We prove the correctness of Algorithm 2 in the presence of active attacks using the k-SNA model.

The proof consists of showing that if any errors are present on the input of Algorithm 2, the algorithm aborts the computation and if an error is injected in one of the intermediate variables of the algorithm, the fault either affects only one output share or the algorithm aborts.

Theorem 4. Algorithm 2 is k-SNA.

Proof. Take an arbitrary k_2 faults on the intermediate variables and k_1 faults on each input such that $k_1 + k_2 \le k$. We show that Algorithm 2 either aborts or gives back a result with at most k_2 errors. We classify the internal variables in the following groups.

- $(1) \ a_{i,\ell}, b_{i,\ell}$
- (2) $r_{i,j}$
- (3) $u_{i,j,\ell}$
- $(4) t_{i,j,\ell}$
- (5) $c_{i,\ell}$

We go over all possible faults and determine whether the algorithm aborts or which outputs $c_{i,\ell}$ are affected. Recall that Algorithm 2 has a total of $(d+1)^2k$ error checks by verifying that $u_{i,j,1} = u_{i,j,\ell}$ for all $i, j \in [d+1]$ and $\ell \in [k+1]$. We distinguish the following cases.

- The adversary used no faults. Then we know from the proof of correctness (Theorem 7) that Algorithm 2 gives back a correct result.
- The adversary injected a fault in group (1). For ease we consider that a_i was faulted. We go over the following sub-cases.
 - No cross products $u_{i,j,\ell}$ are faulty. In this case all $b_{j,\ell}$ for $j \in [d+1]$ were equal to zero. As a result, the faults on the a shares are removed, the algorithm does not abort and gives back a correct output.
 - At least one $u_{i,j,\ell}$ is faulty. In this case there are k error checks performed on the faulty $u_{i,j,\ell}$. Since the adversary can only inject k-1 other faults, it can not bypass all checks and the algorithm aborts.
- The adversary injected a fault in group (2). This fault affects all $u_{i,j,\ell}$ and $u_{j,i,\ell}$ for $\ell \in [k+1]$. As a result, this fault goes undetected. However, it does not affect the correctness of the algorithm as the output is still a duplicated Boolean sharing of ab.
- The adversary injected a fault in group (3). This fault would be detected by the k error checks on $u_{i,j,\ell}$ for $\ell \in [k+1]$. As the adversary can only fault k-1 other variables, it can not bypass these checks and the error will be detected.
- The adversary injected a fault in group (4). As this value is only used to check whether an error is present on the cross products, it does not influence the output of the algorithm.

- The adversary injected a fault in group (5). In this case $c_{i,\ell}$ is faulty.

As the only faults which affect the output shares are those in group (5) and since the adversary can only inject k_2 intermediate errors, Algorithm 2 gives an output with at most k_2 erroneous output shares or it aborts. Thus we have proven that Algorithm 2 is k-SNA.

7.2 Combined Security of Algorithm 2

Now we prove the SNINA security of Algorithm 2 as defined in Section 3.2. Intuitively, the proof is a combination of the SNI and SNA security where the simulator now needs to simulate the abort signal. This simulator is given a share of each input per probe and fault injected in the gadget. Since our multiplication gadget is a duplicated version of the Ishai et al. multiplication gadget with d+1 shares, similar proofs on its passive (SNI) security already exist in the literature such as the one from [20].

We note that the following proof shows there is an attack which has a probability to violate the privacy of the gadget. This probability can be made negligible in d thus we show that Algorithm 2 is computationally secure as per Definition 3.

Theorem 5. Algorithm 2 is (d, k)-SNINA.

Proof. The proof is split in two parts. In the first part we prove that a probing and faulting adversary can not get an output with more than the injected number of errors of erroneous shares. In the second part we prove that this adversary also can not break the privacy of the scheme.

We take arbitrary inputs and injected randomness. Take arbitrary k_1 errors on each input and k_2 intermediate errors such that $k_1 + k_2 \le k$. We take d_1 arbitrary probes on the intermediate variables and d_2 probes on the output such that $d_1 + d_2 + k_1 + k_2 \le d$.

First, we prove that given the faults and probes, the algorithm does not give an output with more than k_2 erroneous outputs. From Theorem 4 we know that for any set of k_1 errors on each input and k_2 errors on the intermediate variables, the gadget does not give an output with more than k_2 erroneous shares. Thus, the information given by the probes can not help the adversary to create an incorrect output.

Second, we prove the privacy of the scheme. We classify the internal variables in the following groups.

- (1) $a_{i,\ell}, b_{i,\ell}$
- (2) $r_{i,j}$
- (3) $u_{i,j,\ell}$
- (4) $t_{i,j,\ell}$
- (5) $c_{i,\ell}$

We define two sets of indices I and J such that $|I| \leq d_1 + k_1 + k_2$, $|J| \leq d_1 + k_1 + k_2$ and such that the probed values and the abort signal can be simulated given only the knowledge of $\{a_{i,1}\}_{i\in I}$ and $\{b_{i,1}\}_{i\in J}$. The sets are constructed as follows.

- For every probe or fault as in group (1) add the corresponding i to either I
 or J.
- For every probe or fault as in groups (2), (3), (4) add i to I and j to J.
- For every probe or fault as in group (5) add i to I and for every probed $u_{i,j,\ell}$, $r_{i,j}$ or $t_{i,j,\ell}$ add j to J.

Since the adversary is allowed to make at most d_1 internal probes, k_1 faults on each input and k_2 intermediate faults, we have that $|I| \leq d_1 + k_1 + k_2$ and $|J| \leq d_1 + k_1 + k_2$. We now show how the simulator behaves for the internal observed values.

- For each observation as in group (1), since the probed input and the injected errors are given to the simulator, it can perfectly simulate this observation.
- For each observation as in group (2), we simulate $r_{i,j}$ as a uniform random variable.
- For each observation as in group (3), the simulator has access to $a_{i,1}$ and $b_{j,1}$ (a priori $a_{i,1} = a_{i,\ell}$ and $b_{j,1} = b_{j,\ell}$). In case $r_{i,j}$ was not directly probed it is simulated as a uniform random variable, otherwise it was already simulated. In case there were errors injected in the $a_{i,\ell}$, $b_{j,\ell}$, $r_{i,j}$ or $u_{i,j,\ell}$, the simulator is given these errors. As a result, the simulator can perfectly simulate the $u_{i,j,\ell}$.
- For each observation as in group (4). By definition $i \in I$ and $j \in J$. Since the simulator is given the injected faults, it knows the $a_{i,1}, b_{j,1}$ and $a_{i,\ell}, b_{j,\ell}$ used in the $u_{i,j,1}$ and $u_{i,j,\ell}$. Thus the simulation follows as in the previous step.
- For each observation as in group (5), by definition $i \in I, J$. In case the simulator knows the algorithm will abort, it simulates the value $c_{i,j,\ell}$ as \bot . Otherwise, we assign a random value to every term $u_{i,j,\ell}$ for $j \in [d+1]$. Then if one of the terms $u_{i,j,\ell}, u_{j,i,\ell}, t_{i,j,\ell}, t_{j,i,\ell}$ or $r_{i,j}$ was already probed or faulted, since by definition $i \in I$ and $j \in J$ the simulator knows $a_{i,\ell}$ and $b_{j,\ell}$ and can simulate $u_{i,j,\ell}$. Otherwise $r_{i,j}$ is not viewed or faulted by any other probe or fault and thus is perfectly simulated as a uniform random value.

We now simulate the outputs $c_{i,\ell}$ using no additional information from the inputs. Recall that faults are treated as probes. We have to take into account the following cases.

- In case the simulator knows the abort signal will be flagged, it simulates all $c_{i,\ell}$ as \perp .
- If the attacker has already observed some of the internal values, then the partial sums $u_{i,j,\ell}$ or $a_{i,\ell}b_{i,\ell}$ previously probed are already simulated. As for the remaining terms, we note that by definition of the scheme there always exists one random bit $r_{i,j}$ which does not appear in the computation of any other observed element. Therefore the simulator can assign a random and independent value to $c_{i,\ell}$ unless the $c_{i,\ell}$ was directly faulted then the simulator simulates it as the injected fault.

- If the attacker has only observed output shares, then we point out that, following Algorithm 2, each of them is composed by d random bits $r_{i,j}$ and at most one of them can enter in the computation of each other output variable $c_{j,\ell}$. Since the adversary may have previously probed at most d-1 of them, there exist one random bit $r_{i,j}$ which does not appear in the computation of any other observed value. Thus the simulator can assign a random and independent element to $c_{i,\ell}$ or as an injected fault, completing the proof.

We go through the possible faults and show we can simulate the abort signal. We note that since we treat faults as probes and since the simulator is given the location and value of the errors, it knows if the injected faults were trivial or not, i.e., if the injected faults changed the original value. This also holds for when there are multiple faults on the same variable.

- For each fault as in group (1). In case there was an injected error which differed from the original value, the simulator aborts the algorithm. For brevity, we assume $a_{i,\ell}$ was faulted. From Theorem 4 we know that the real algorithm aborts unless all $b_{j,\ell} = 0$ for $j \in [d+1]$ in which case the simulator fails to simulate the real algorithm. However, since the input shares were randomised the probability this event occurs is $1/|\mathbb{F}_2|^{d+1}$. In case more than one input share was faulty, the probability to fail the simulation is smaller than $1/|\mathbb{F}_2|^{d+1}$.
- For each fault as in group (2), the simulator does not abort. From Theorem 4 we know that in case there is an error on the $r_{i,j}$, the algorithm never aborts thus this simulation is perfect.
- For each fault as in group (3), the simulator goes over all errors on $a_{i,\ell}$, $b_{j,\ell}$, $r_{i,j}$, $u_{i,j,\ell}$ and $t_{i,j,\ell}$ and checks if the total error is non-trivial in which case the simulator aborts the algorithm. From Theorem 4 we know that in case there is an error on the $u_{i,j,\ell}$, the algorithm always aborts thus this simulation is perfect.
- For each fault as in group (4). Similar to the previous step, the simulator checks the total error on both $u_{i,j,1}$ and $u_{i,j,\ell}$. Since the simulator is given both $a_{i,1}$ and $b_{j,1}$, it can perfectly simulate whether the algorithm aborts.
- For each fault as in group (5), the simulator does not abort.

From Step 1 of the simulation of the abort signal we see that the simulation fails with a maximal probability of $1/|\mathbb{F}_2|^{d+1}$ for a fault in group (1). Since the simulator aborts in case such a fault occurs, the overall probability for the simulation to fail is $1/|\mathbb{F}_2|^{d+1}$ which can be made negligible in d.

Since $|I| \leq d_1 + k_1 + k_2$ and $|J| \leq d_1 + k_1 + k_2$ and since the abort signal and the probed variables are simulated using only the knowledge of $\{a_{i,1}\}_{i\in I}$ and $\{b_{i,1}\}_{i\in J}$, Algorithm 2 is (d,k)-SNINA.

Remark 3. We have proven in Appendix B that the composition of SNINA gadgets is again an SNINA gadget but this does not hold if there is a non-negligible probability that the simulation fails, thus when d is not taken sufficiently large. However, we note that Algorithm 2 is still composable as a failed attack causes

the protocol to abort and a successful attack breaks the privacy of the scheme. Since this is the only attack, the probability of a bad event stays the same when composed with itself or other SNINA gadgets.

8 Combined Security of Algorithm 5

Since the proof of SNA for the error correcting duplicated Boolean multiplication gadget (Algorithm 5) would be similar to the one of the error detecting case (see Theorem 4), we only discuss the privacy of the algorithm following the definition of Strong Independent NINA (Definition 14).

Theorem 6. Algorithm 5 is (d, k)-SININA.

Proof. We take arbitrary inputs and injected randomness. Take arbitrary k_1 errors on each input and k_2 intermediate errors such that $k_1 + k_2 \le k$. We take d_1 arbitrary probes on the intermediate variables and d_2 probes on the output such that $d_1 + d_2 \le d$.

We only prove the privacy of the scheme. We classify the internal variables in the following groups.

- (1) $a_{i,\ell}, b_{i,\ell}$
- (2) $r_{i,j,\ell}$
- (3) $u_{i,j,\ell,m}$
- (4) $v_{i,j,\ell}$
- (5) $c_{i,\ell}$

We define two sets of indices I and J such that $|I| \leq d_1$, $|J| \leq d_1$ and such that the probed values can be simulated given only the knowledge of $\{a_{i,1}\}_{i\in I}$ and $\{b_{i,1}\}_{i\in J}$. The sets are constructed as follows.

- For every probe as in groups (1), (5) add i to I and J.
- For every probe as in groups (3), (4) add i to I and j to J.

Since the adversary is allowed to make at most d_1 internal probes, we have that $|I| \leq d_1$ and $|J| \leq d_1$. We now show how the simulator behaves for the internal observed values.

- For each observation as in group (1), since the probed input and the injected errors are given to the simulator, it can perfectly simulate this observation.
- For each observation as in group (2), we simulate $r_{i,j,\ell}$ as a uniform random variable.
- For each observation as in group (3), the simulator has access to $a_{i,1}$ and $b_{j,1}$ (a priori $a_{i,1} = a_{i,\ell}$ and $b_{j,1} = b_{j,\ell}$). In case any of the $r_{i,j,m}$ were not directly probed they are simulated as uniform random variables, otherwise they were already simulated. In case there were errors injected in the $a_{i,\ell}$, $b_{j,\ell}$, $r_{i,j,m}$ or $u_{i,j,\ell}$, the simulator is given these errors. As a result, the simulator can perfectly simulate the $u_{i,j,\ell}$.

- For each observation as in group (4). By definition $i \in I$ and $j \in J$. Since the simulator is given the injected faults, it knows the $a_{i,1}, b_{j,1}$ and $a_{i,\ell}, b_{j,\ell}$ used in the $u_{i,j,m}$. Thus the simulation follows as in the previous step.
- For each observation as in group (5), by definition $i \in I, J$. Since each cross product $u_{i,j,\ell}$ is masked by k+1 random values, we know that the adversary could not have faulted all of them. From the error correcting properties of the Maj function, we know that the $v_{i,j,\ell}$ can not contain errors unless directly faulted. As a result, we assign a random value to every term $v_{i,j,\ell}$ for $j \in [d+1]$ unless the term or $u_{i,j,\ell}$ was previously already probed and thus can be perfectly simulated.

We now simulate probed outputs $c_{i,\ell}$ using no information from the inputs. Recall that faults are treated as probes. We have to take into account the following cases.

- If the attacker has already observed some of the internal values, then the partial sums $v_{i,j,\ell}$ or $a_{i,\ell}b_{i,\ell}$ previously probed are already simulated. As for the remaining terms, we note that by definition of the scheme there always exists one random bit $r_{i,j,m}$ which does not appear in the computation of any other observed element. Therefore the simulator can assign a random and independent value to $c_{i,\ell}$ unless the $c_{i,\ell}$ was directly faulted then the simulator simulates it as the injected fault.
- If the attacker has only observed output shares, then we point out that, following Algorithm 5, each of them is composed by d random bits $r_{i,j,m}$ and at most one of them can enter in the computation of each other output variable $c_{j,\ell}$. Since the adversary may have previously probed at most d-1 of them, there exist one random bit $r_{i,j,m}$ which does not appear in the computation of any other observed value. Thus the simulator can assign a random and independent element to $c_{i,\ell}$ or as an injected fault, completing the proof.

Since $|I| \leq d_1$ and $|J| \leq d_1$ and the probed variables are simulated using only the knowledge of $\{a_{i,1}\}_{i\in I}$ and $\{b_{i,1}\}_{i\in J}$, Algorithm 5 is (d,k)-SININA. \square

9 Conclusion

We provided security notions considering circuits with probed and/or faulted wires. We then extended the notions to active and combined composable notions similar to the extension from the probing model to the notion of Non-Interference. The first notion of Non-Accumulation (NA) addresses composable active security which states that a gadget is secure if injected faults affect only one output each. The second is the notion of composable combined security (NINA). A gadget is considered NINA if an injected fault only affects one output and a fault or probe can be simulated using only one input. We proposed three multiplication gadgets, two based on duplicated Boolean masking and one on polynomial masking. We discussed both error detection and error correcting

gadgets. We showed that error detection mechanisms are prone to ineffective faults whereas error correction comes at an increased cost but gives significantly improved protection (Independent NINA). Our security notions do not depend on the secret sharing scheme as we considered both a countermeasure based on duplicated Boolean masking and based on polynomial masking. The latter achieves security using only a linear number of shares in the combined security order compared to a quadratic number of shares for the duplication based alternatives.

Acknowledgements The authors would like to thank Thomas De Cnudde, Adrián Ranea, Vincent Rijmen, and Nigel Smart for their useful comments and ideas.

This work was supported in part by the Research Council KU Leuven: C16/15/058 and OT/13/071, by the NIST Research Grant 60NANB15D346 and the EU H2020 project FENTEC. Siemen Dhooghe is supported by a Ph.D. Fellowship from the Research Foundation - Flanders (FWO). Svetla Nikova was partially supported by the Bulgarian National Science Fund, Contract No. 12/8.

References

- Aghaie, A., Moradi, A., Rasoolzadeh, S., Schellenberg, F., Schneider, T.: Impeccable circuits. Cryptology ePrint Archive, Report 2018/203 (2018)
- Asharov, G., Lindell, Y.: A full proof of the BGW protocol for perfectly secure multiparty computation. J. Cryptology 30(1), 58–151 (2017)
- Barthe, G., Belaïd, S., Dupressoir, F., Fouque, P., Grégoire, B., Strub, P., Zucchini, R.: Strong non-interference and type-directed higher-order masking. In: Weippl, E.R., Katzenbeisser, S., Kruegel, C., Myers, A.C., Halevi, S. (eds.) Proceedings of the 2016 ACM SIGSAC Conference on Computer and Communications Security, Vienna, Austria, October 24-28, 2016. pp. 116-129. ACM (2016). https://doi.org/10.1145/2976749.2978427, https://doi.org/10.1145/2976749.2978427
- 4. Barthe, G., Belaïd, S., Fouque, P., Grégoire, B.: maskverif: a formal tool for analyzing software and hardware masked implementations. IACR Cryptology ePrint Archive 2018, 562 (2018), https://eprint.iacr.org/2018/562
- Belaïd, S., Benhamouda, F., Passelègue, A., Prouff, E., Thillard, A., Vergnaud, D.: Randomness complexity of private circuits for multiplication. In: Fischlin, M., Coron, J. (eds.) Advances in Cryptology EUROCRYPT 2016 35th Annual International Conference on the Theory and Applications of Cryptographic Techniques. Proceedings, Part II. Lecture Notes in Computer Science, vol. 9666, pp. 616–648. Springer (2016). https://doi.org/10.1007/978-3-662-49896-5_22, https://doi.org/10.1007/978-3-662-49896-5_22
- Belaïd, S., Benhamouda, F., Passelègue, A., Prouff, E., Thillard, A., Vergnaud, D.: Private multiplication over finite fields. In: Katz, J., Shacham, H. (eds.) Advances in Cryptology CRYPTO 2017 37th Annual International Cryptology Conference, Santa Barbara, CA, USA, August 20-24, 2017, Proceedings, Part III. Lecture Notes in Computer Science, vol. 10403, pp. 397–426. Springer (2017). https://doi.org/10.1007/978-3-319-63697-9_14, https://doi.org/10.1007/978-3-319-63697-9_14

- Belaïd, S., Goudarzi, D., Rivain, M.: Tight private circuits: Achieving probing security with the least refreshing. In: Peyrin, T., Galbraith, S.D. (eds.) Advances in Cryptology ASIACRYPT 2018 24th International Conference on the Theory and Application of Cryptology and Information Security, Brisbane, QLD, Australia, December 2-6, 2018, Proceedings, Part II. Lecture Notes in Computer Science, vol. 11273, pp. 343–372. Springer (2018). https://doi.org/10.1007/978-3-030-03329-3_12, https://doi.org/10.1007/978-3-030-03329-3_12
- Biham, E., Shamir, A.: Differential fault analysis of secret key cryptosystems. In: Jr., B.S.K. (ed.) Advances in Cryptology CRYPTO '97, 17th Annual International Cryptology Conference, Santa Barbara, California, USA, August 17-21, 1997, Proceedings. Lecture Notes in Computer Science, vol. 1294, pp. 513–525. Springer (1997). https://doi.org/10.1007/BFb0052259, https://doi.org/10.1007/BFb0052259
- Cassiers, G., Standaert, F.: Improved bitslice masking: from optimized noninterference to probe isolation. IACR Cryptology ePrint Archive 2018, 438 (2018), https://eprint.iacr.org/2018/438
- Castagnos, G., Renner, S., Zémor, G.: High-order masking by using coding theory and its application to AES. In: Stam, M. (ed.) Cryptography and Coding 14th IMA International Conference, IMACC 2013, Oxford, UK, December 17-19, 2013. Proceedings. Lecture Notes in Computer Science, vol. 8308, pp. 193–212. Springer (2013). https://doi.org/10.1007/978-3-642-45239-0_12, https://doi.org/10.1007/978-3-642-45239-0_12
- Chari, S., Jutla, C.S., Rao, J.R., Rohatgi, P.: Towards sound approaches to counteract power-analysis attacks. In: Wiener, M.J. (ed.) Advances in Cryptology CRYPTO '99, 19th Annual International Cryptology Conference, Santa Barbara, California, USA, August 15-19, 1999, Proceedings. Lecture Notes in Computer Science, vol. 1666, pp. 398–412. Springer (1999). https://doi.org/10.1007/3-540-48405-1_26, https://doi.org/10.1007/3-540-48405-1_26
- Clavier, C.: Secret external encodings do not prevent transient fault analysis. In: Paillier, P., Verbauwhede, I. (eds.) Cryptographic Hardware and Embedded Systems CHES 2007, 9th International Workshop, Vienna, Austria, September 10-13, 2007, Proceedings. Lecture Notes in Computer Science, vol. 4727, pp. 181–194. Springer (2007). https://doi.org/10.1007/978-3-540-74735-2_13, https://doi.org/10.1007/978-3-540-74735-2_13
- Cnudde, T.D., Nikova, S.: More efficient private circuits II through threshold implementations. In: 2016 Workshop on Fault Diagnosis and Tolerance in Cryptography, FDTC 2016, Santa Barbara, CA, USA, August 16, 2016. pp. 114–124. IEEE Computer Society (2016). https://doi.org/10.1109/FDTC.2016.15, https://doi.org/10.1109/FDTC.2016.15
- Cnudde, T.D., Reparaz, O., Bilgin, B., Nikova, S., Nikov, V., Rijmen, V.: Masking AES with d+1 shares in hardware. In: Bilgin, B., Nikova, S., Rijmen, V. (eds.) Proceedings of the ACM Workshop on Theory of Implementation Security, TIS@CCS 2016 Vienna, Austria, October, 2016. p. 43. ACM (2016). https://doi.org/10.1145/2996366.2996428, https://doi.org/10.1145/2996366.2996428
- Coron, J.: High-order conversion from boolean to arithmetic masking. In: Fischer, W., Homma, N. (eds.) Cryptographic Hardware and Embedded Systems - CHES 2017 - 19th International Conference, Taipei, Taiwan, September 25-28, 2017, Proceedings. Lecture Notes in Computer Science, vol.

- 10529, pp. 93–114. Springer (2017). https://doi.org/10.1007/978-3-319-66787-4_5, https://doi.org/10.1007/978-3-319-66787-4_5
- Coron, J.: Formal verification of side-channel countermeasures via elementary circuit transformations. In: Preneel, B., Vercauteren, F. (eds.) Applied Cryptography and Network Security 16th International Conference, ACNS 2018, Leuven, Belgium, July 2-4, 2018, Proceedings. Lecture Notes in Computer Science, vol. 10892, pp. 65–82. Springer (2018). https://doi.org/10.1007/978-3-319-93387-0_4, https://doi.org/10.1007/978-3-319-93387-0_4
- Coron, J., Prouff, E., Roche, T.: On the use of shamir's secret sharing against side-channel analysis. In: Mangard, S. (ed.) Smart Card Research and Advanced Applications 11th International Conference, CARDIS 2012, Graz, Austria, November 28-30, 2012, Revised Selected Papers. Lecture Notes in Computer Science, vol. 7771, pp. 77–90. Springer (2012). https://doi.org/10.1007/978-3-642-37288-9_6, https://doi.org/10.1007/978-3-642-37288-9_6
- 18. Dobraunig, C., Eichlseder, M., Korak, T., Mangard, S., Mendel, F., Primas, R.: SIFA: exploiting ineffective fault inductions on symmetric cryptography. IACR Trans. Cryptogr. Hardw. Embed. Syst. **2018**(3), 547–572 (2018)
- Duc, A., Dziembowski, S., Faust, S.: Unifying leakage models: From probing attacks to noisy leakage. In: Nguyen, P.Q., Oswald, E. (eds.) Advances in Cryptology -EUROCRYPT 2014 - 33rd Annual International Conference on the Theory and Applications of Cryptographic Techniques. Proceedings. Lecture Notes in Computer Science, vol. 8441, pp. 423–440. Springer (2014). https://doi.org/10.1007/978-3-642-55220-5_24, https://doi.org/10.1007/978-3-642-55220-5_24
- Faust, S., Grosso, V., Pozo, S.M.D., Paglialonga, C., Standaert, F.: Composable masking schemes in the presence of physical defaults & the robust probing model. IACR Trans. Cryptogr. Hardw. Embed. Syst. 2018(3), 89–120 (2018). https://doi.org/10.13154/tches.v2018.i3.89-120, https://doi.org/10.13154/tches.v2018.i3.89-120
- 21. Faust, S., Rabin, T., Reyzin, L., Tromer, E., Vaikuntanathan, V.: Protecting circuits from leakage: the computationally-bounded and noisy cases. In: Gilbert, H. (ed.) Advances in Cryptology EUROCRYPT 2010, 29th Annual International Conference on the Theory and Applications of Cryptographic Techniques. Proceedings. Lecture Notes in Computer Science, vol. 6110, pp. 135–156. Springer (2010). https://doi.org/10.1007/978-3-642-13190-5_7, https://doi.org/10.1007/978-3-642-13190-5_7
- 22. Gollmann, D.: Computer Security (3. ed.). Wiley (2011), http://eu.wiley.com/WileyCDA/WileyTitle/productCd-1118801326.html
- 23. Goubin, L., Martinelli, A.: Protecting AES with shamir's secret sharing scheme. In: Preneel, B., Takagi, T. (eds.) Cryptographic Hardware and Embedded Systems CHES 2011 13th International Workshop, Nara, Japan, September 28 October 1, 2011. Proceedings. Lecture Notes in Computer Science, vol. 6917, pp. 79–94. Springer (2011). https://doi.org/10.1007/978-3-642-23951-9_6, https://doi.org/10.1007/978-3-642-23951-9_6
- 24. Goubin, L., Patarin, J.: DES and differential power analysis (the "duplication" method). In: Koç, Ç.K., Paar, C. (eds.) Cryptographic Hardware and Embedded Systems, First International Workshop, CHES'99, Worcester, MA, USA, August 12-13, 1999, Proceedings. Lecture Notes in Computer Science, vol. 1717, pp. 158–172. Springer (1999). https://doi.org/10.1007/3-540-48059-5_15, https://doi.org/10.1007/3-540-48059-5_15

- 25. Groß, H., Mangard, S., Korak, T.: Domain-oriented masking: Compact masked hardware implementations with arbitrary protection order. In: Bilgin, B., Nikova, S., Rijmen, V. (eds.) Proceedings of the ACM Workshop on Theory of Implementation Security, TIS@CCS 2016 Vienna, Austria, October, 2016. p. 3. ACM (2016). https://doi.org/10.1145/2996366.2996426, https://doi.org/10.1145/2996366.2996426
- 26. Groß, H., Schaffenrath, D., Mangard, S.: Higher-order side-channel protected implementations of KECCAK. In: Kubátová, H., Novotný, M., Skavhaug, A. (eds.) Euromicro Conference on Digital System Design, DSD 2017, Vienna, Austria, August 30 Sept. 1, 2017. pp. 205–212. IEEE Computer Society (2017). https://doi.org/10.1109/DSD.2017.21
- Grosso, V., Standaert, F., Faust, S.: Masking vs. multiparty computation: how large is the gap for aes? J. Cryptographic Engineering 4(1), 47–57 (2014). https://doi.org/10.1007/s13389-014-0073-y, https://doi.org/10.1007/s13389-014-0073-y
- 28. Ishai, Y., Prabhakaran, M., Sahai, A., Wagner, D.A.: Private circuits II: keeping secrets in tamperable circuits. In: Vaudenay, S. (ed.) Advances in Cryptology EUROCRYPT 2006, 25th Annual International Conference on the Theory and Applications of Cryptographic Techniques. Proceedings. Lecture Notes in Computer Science, vol. 4004, pp. 308–327. Springer (2006). https://doi.org/10.1007/11761679_19, https://doi.org/10.1007/11761679_19
- 29. Ishai, Y., Sahai, A., Wagner, D.A.: Private circuits: Securing hardware against probing attacks. In: Boneh, D. (ed.) Advances in Cryptology CRYPTO 2003, 23rd Annual International Cryptology Conference, Santa Barbara, California, USA, August 17-21, 2003, Proceedings. Lecture Notes in Computer Science, vol. 2729, pp. 463–481. Springer (2003). https://doi.org/10.1007/978-3-540-45146-4_27, https://doi.org/10.1007/978-3-540-45146-4_27
- Kocher, P.C., Jaffe, J., Jun, B.: Differential power analysis. In: Wiener, M.J. (ed.) Advances in Cryptology CRYPTO '99, 19th Annual International Cryptology Conference, Santa Barbara, California, USA, August 15-19, 1999, Proceedings. Lecture Notes in Computer Science, vol. 1666, pp. 388–397. Springer (1999). https://doi.org/10.1007/3-540-48405-1_25, https://doi.org/10.1007/3-540-48405-1_25
- 31. Moradi, A., Poschmann, A., Ling, S., Paar, C., Wang, H.: Pushing the limits: A very compact and a threshold implementation of AES. In: Paterson, K.G. (ed.) Advances in Cryptology EUROCRYPT 2011 30th Annual International Conference on the Theory and Applications of Cryptographic Techniques. Proceedings. Lecture Notes in Computer Science, vol. 6632, pp. 69–88. Springer (2011). https://doi.org/10.1007/978-3-642-20465-4_6, https://doi.org/10.1007/978-3-642-20465-4_6
- 32. Nikova, S., Rechberger, C., Rijmen, V.: Threshold implementations against side-channel attacks and glitches. In: Ning, P., Qing, S., Li, N. (eds.) Information and Communications Security, 8th International Conference, ICICS 2006, Raleigh, NC, USA, December 4-7, 2006, Proceedings. Lecture Notes in Computer Science, vol. 4307, pp. 529–545. Springer (2006). https://doi.org/10.1007/11935308_38, https://doi.org/10.1007/11935308_38
- 33. Poschmann, A., Moradi, A., Khoo, K., Lim, C., Wang, H., Ling, S.: Side-channel resistant crypto for less than 2, 300 GE. J. Cryptology **24**(2), 322–345 (2011). https://doi.org/10.1007/s00145-010-9086-6, https://doi.org/10.1007/s00145-010-9086-6

- 34. Prouff, E., Roche, T.: Higher-order glitches free implementation of the AES using secure multi-party computation protocols. In: Preneel, B., Takagi, T. (eds.) Cryptographic Hardware and Embedded Systems CHES 2011 13th International Workshop, Nara, Japan, September 28 October 1, 2011. Proceedings. Lecture Notes in Computer Science, vol. 6917, pp. 63–78. Springer (2011). https://doi.org/10.1007/978-3-642-23951-9_5, https://doi.org/10.1007/978-3-642-23951-9_5
- Reparaz, O., Bilgin, B., Nikova, S., Gierlichs, B., Verbauwhede, I.: Consolidating masking schemes. In: Gennaro, R., Robshaw, M. (eds.) Advances in Cryptology CRYPTO 2015 35th Annual Cryptology Conference, Santa Barbara, CA, USA, August 16-20, 2015, Proceedings, Part I. Lecture Notes in Computer Science, vol. 9215, pp. 764-783. Springer (2015). https://doi.org/10.1007/978-3-662-47989-6_37, https://doi.org/10.1007/978-3-662-47989-6_37
- Reparaz, O., De Meyer, L., Bilgin, B., Arribas, V., Nikova, S., Nikov, V., Smart, N.P.: CAPA: the spirit of beaver against physical attacks. In: Shacham, H., Boldyreva, A. (eds.) Advances in Cryptology CRYPTO 2018 38th Annual International Cryptology Conference, Santa Barbara, CA, USA, August 19-23, 2018, Proceedings, Part I. Lecture Notes in Computer Science, vol. 10991, pp. 121–151. Springer (2018). https://doi.org/10.1007/978-3-319-96884-1_5, https://doi.org/10.1007/978-3-319-96884-1_5
- 37. Rivain, M., Prouff, E.: Provably secure higher-order masking of AES. In: Mangard, S., Standaert, F. (eds.) Cryptographic Hardware and Embedded Systems, CHES 2010, 12th International Workshop, Santa Barbara, CA, USA, August 17-20, 2010. Proceedings. Lecture Notes in Computer Science, vol. 6225, pp. 413–427. Springer (2010). https://doi.org/10.1007/978-3-642-15031-9-28, https://doi.org/10.1007/978-3-642-15031-9-28
- 38. Schneider, T., Moradi, A., Güneysu, T.: Parti: Towards combined hardware countermeasures against side-channeland fault-injection attacks. In: Bilgin, B., Nikova, S., Rijmen, V. (eds.) Proceedings of the ACM Workshop on Theory of Implementation Security, TIS@CCS 2016 Vienna, Austria, October, 2016. p. 39. ACM (2016). https://doi.org/10.1145/2996366.2996427, https://doi.org/10.1145/2996366.2996427
- 39. Ueno, R., Homma, N., Sugawara, Y., Nogami, Y., Aoki, T.: Highly efficient gf(2⁸) inversion circuit based on redundant GF arithmetic and its application to AES design. In: Güneysu, T., Handschuh, H. (eds.) Cryptographic Hardware and Embedded Systems CHES 2015 17th International Workshop, Saint-Malo, France, September 13-16, 2015, Proceedings. Lecture Notes in Computer Science, vol. 9293, pp. 63–80. Springer (2015). https://doi.org/10.1007/978-3-662-48324-4_4, https://doi.org/10.1007/978-3-662-48324-4_4

A Proof of Theorem 1

In this appendix we give the proof that NINA (Definition 11) implies combined security (Definition 6).

Proof. We recall that per Definition 2 an input encoding function \mathcal{I} is a probabilistic circuit which shares the input using uniform randomness and is called before the gadget G. The output decoding function \mathcal{O} gives back the decoding of its input shares or an abort signal \bot and is called on the output of G. We take

an arbitrary d', k' set of probes and faults such that $d' + k' \le d$ and $k' \le k$ and prove the correctness and privacy of G with \mathcal{I} and \mathcal{O} following Definition 11.

First, we prove that the adversary does not violate the correctness of G with $\mathcal I$ and $\mathcal O$ given the knowledge of any d' intermediate values and any set of k' faults in the intermediate values. From Definition 11 of NINA we know that G gives an output with less than k' faulty shares or an abort signal. Since $k' \leq k$, we know from our our secret sharing scheme that the output decoder $\mathcal O$ either corrects its input and gives a correct output or detects an error and aborts the computation.

Second, we prove the privacy of G with \mathcal{I} and \mathcal{O} . Since we defined simulability (Definition 3) with computational security, we consider d large enough for the probability of simulation failure for G to be negligible. From Definition 11 of NINA we know that the adversary learns at most d'+k' input shares of G from the injected probes and faults. Since $d'+k' \leq d$, the passive security threshold of the secret sharing scheme is not reached and hence no information of G's secret inputs are revealed due to the properties of \mathcal{I} . Additionally, the adversary is given the state of the abort signal of the circuit. From the definition of NINA we know that given those d'+k' input shares, we can simulate the abort signal, i.e., we can decide whether or not the abort signal was flagged. As we simulated the abort signal and the faults on the output shares, we can also simulate whether \mathcal{O} gives back a correct output or an abort. As a result, the privacy of G is proven.

B Proof of Theorem 2

In this appendix, we show that the composition of SNINA secure gadgets is again SNINA where we assume for simplicity that each gadget has one shared output.

Proof. Consider two gadgets G_1 and G_2 and their composition G_3 . We prove that G_3 is (d,k)-SNINA given that both G_1 and G_2 are (d,k)-SNINA. We assume that G_1 and G_2 share at least one wire otherwise the proof is evident. Without loss of generality we assume the output of G_2 is not an input to G_1 (thus G_1 is evaluated before or at the same time as G_2). Since we defined simulability (Definition 3) with computational security, we consider d large enough for the probability of simulation failure for G_1 and G_2 to be negligible.

Take an arbitrary set of k_1 errors on each input of G_3 , arbitrary sets of k_2 intermediate errors and d_1 probes on G_3 and an arbitrary set of d_2 probes on the output of G_3 , such that $d_1 + d_2 + k_1 + k_2 \le d$ and $k_1 + k_2 \le k$. Because G_3 is the composition of G_1 and G_2 , we divide the d_1 probes as d_3 probes on G_1 and d_4 probes on G_2 such that $d_3 + d_4 = d_1$. Similarly, we have k_3 faults on G_1 and k_4 faults on G_2 such that $k_3 + k_4 = k_2$.

We first prove the correctness of G_3 , since G_1 is instantiated with k_1 errors on each input and k_3 intermediate errors, such that $k_1 + k_3 \leq k$, and since G_1 is (d, k)-SNINA it either aborts or its output has at most $k_3 \leq k_2$ errors on it.

Now G_2 is instantiated with either k_1 or k_3 faults on each input and has k_4 intermediate faults, since G_2 is (d, k)-SNINA and $k_1 + k_4 \le k$, $k_3 + k_4 \le k$, it follows that G_2 either aborts or its output contain at most $k_4 \le k_2$ errors. Since the combined outputs of G_1 and G_2 have less than k_2 faults on them, we have proven the correctness of G_3 .

Second, we prove the privacy of G_3 . First if G_1 aborts, then we can simulate this abort signal with $d_3 + k_1 + k_3$ of G_1 's input shares and the injected errors. Recall that G_2 is instantiated with either k_1 or k_3 faults on each input and there are k_4 faults on its intermediate variables. Similarly, there are d_2 probes on G_2 's output and d_4 intermediate probes. Since G_2 is (d,k)-SNINA, the adversary learns at most $d_4 + k_4$ input shares of G_2 . Additionally, the adversary learns $\max(k1, k3)$ shares due to the faults on G_2 's inputs. Since both G_1 and G_2 are (d,k)-SNINA and less than k faults are injected, we know that each fault causes the adversary to learn at most one share of each input per fault. From this we learn that the k_3 injected faults in G_1 cause the adversary to learn k_3 input shares of G_1 and since at most k_3 faults propagate to its output, the adversary learns at most k_3 input shares of G_2 . We also see that the k_1 input faults on G_3 give the adversary knowledge of at most k_1 shares of G_1 and of G_2 , however these do not propagate from G_1 to G_2 . Finally, since the output of G_1 is either the output of G_3 or the input to G_2 and since $d_3 + d_4 + d_2 + k_1 + k_3 + k_4 \leq d$, we can simulate the probed values and the abort signals of G_1 and G_2 with at most $d_3 + d_4 + k_1 + k_3 + k_4 \le d_1 + k_1 + k_2$ shares of each input. This proves the privacy of G_3 and thus that G_3 is (d, k)-SNINA.

C Proof of Theorem 3

We show that the serial composition of a NINA and an SNINA gadget is again SNINA where we assume for simplicity that each gadget has one shared output.

Proof. For brevity, we only show the proof where G_1 is NINA and G_2 is SNINA. Assume we have two gadgets G_1 and G_2 where we call their serial composition G_3 . We prove that G_3 is (d,k)-SNINA given that G_1 is (d,k)-NINA and G_2 is (d,k)-SNINA. Since we defined simulability (Definition 3) with computational security, we consider d large enough for the probability of simulation failure for G_1 and G_2 to be negligible.

Take an arbitrary set of k_1 errors on the input of G_3 , arbitrary sets of k_2 intermediate errors and d_1 probes on G_3 and an arbitrary set of d_2 probes on the output of G_3 , such that $d_1 + d_2 + k_1 + k_2 \le d$ and $k_1 + k_2 \le k$. Because G_3 is the combination of G_1 and G_2 we divide the d_1 probes as d_3 probes on G_1 and d_4 probes on G_2 such that $d_3 + d_4 = d_1$. The same with the faults where we have k_3 faults on G_1 and k_4 faults on G_2 such that $k_3 + k_4 = k_2$. We need to prove that G_3 is correct and private.

We first prove the correctness. We know from G_1 being (d, k)-SNINA that G_1 gives an output containing at most k_3 errors or it aborts. This holds since G_1 is faulted by k_3 intermediate errors where its inputs are instantiated with k_1

faults such that $k_1 + k_3 \le k$. Now G_2 is instantiated with $k_1 + k_3$ faults on the input and k_4 intermediate faults. Since G_2 is (d, k)-SNINA and $k_1 + k_3 + k_4 \le k$, we know that G_2 gives back an output with at most $k_4 \le k_2$ errors or it aborts. This proves the correctness of G_3 .

Second, we prove the privacy of G_3 . First, if G_1 aborts, we know that we can simulate this abort signal with $d_3 + k_1 + k_3$ input shares of G_1 and the injected errors. We look at the case where G_1 does not abort. From the previous paragraph we know that G_2 is instantiated with at most $k_1 + k_3$ faults on its input and with k_4 intermediate faults where there are d_2 probes on G_2 's output and d_4 intermediate probes. Thus the simulator can simulate the probes and the abort signal of G_2 using the knowledge from $d_4 + k_1 + k_3 + k_4$ of its input values and the injected errors. Since G_1 is (d, k)-NINA and $k_1 + k_3 \leq k$, each fault causes at most one output share to be faulty and each fault causes the adversary to learn at most one input share. Thus, we have that the $k_1 + k_3$ faults on G_1 including the faulty inputs to G_2 can be simulated by $k_1 + k_3$ inputs of G_1 . Thus we can simulate the probes of G_1 and G_2 with $d_3 + d_4 + k_1 + k_3 + k_4 = d_1 + k_1 + k_2$ shares of the input of G_3 . This proves the privacy of G_3 and thus that G_3 is (d, k)-SNINA.

D Variants of the NINA Definition

We define two notions which are in between the NINA and SNINA properties, meaning that they imply NINA but are not sufficient for arbitrary compositions.

Definition 15 ((d,k) **SNI-NA**). A gadget G is (d,k) SNI-NA if for any set of d_1 probes and $k' \leq k$ errors on the intermediate variables and any set of d_2 probes on the output, such that $d_1 + d_2 + k' \leq d$, the following holds.

- (a) Privacy: The probes and the abort signal can be simulated with $d_1 + k'$ shares of each input and the injected errors.
- (b) Correctness: The protocol either aborts or gives an output with at most k' errors.

Definition 16 ((d, k) **NI-SNA**). A gadget G is (d, k) NI-SNA if for any set of k_1 errors on each input and any set of d' probes and k_2 errors on the intermediate variables, such that $d' + k_1 + k_2 \le d$ and $k_1 + k_2 \le k$, the following holds.

- (a) Privacy: The probes and the abort signal can be simulated with $d' + k_1 + k_2$ shares of each input and the injected errors.
- (b) Correctness: The protocol either aborts or gives an output with at most k_2 errors.

While these notions do not allow general composition (e.g., the arbitrary composition between SNI-NA gadget might not be SNI-NA), a careful designer might use these relaxed notions to attain better performances.

E Correctness and Passive Security of Algorithm 2

In this appendix, we prove the correctness and the passive security of the duplicated Boolean multiplication gadget (Algorithm 2), where the proofs are made using the definitions given in Section 3.2.

E.1 Correctness of Algorithm 2

We verify that multiplying two duplicated Boolean masked values following Algorithm 2 results in a duplicated Boolean sharing of the product of the two input secrets.

Theorem 7. Given correct input sharings of a and b, Algorithm 2 does not abort and the output shares c_i are duplicated Boolean shares of ab.

Proof. We first show that the algorithm does not abort. Since for all $i, j \in [d+1]$ and $\ell \in [k+1]$, $a_{i,1} = a_{i,\ell}$ and $b_{j,1} = b_{j,\ell}$, we know that $u_{i,j,1} = u_{i,j,\ell}$. Since we work over a binary field we know that $u_{i,j,1} + u_{i,j,\ell} = 0$ and thus the algorithm does not abort.

Secondly, we show that $c_{i,1}=c_{i,\ell}$ for all $i\in[d+1]$ and $\ell\in[k+1]$. From the previous paragraph we know that $u_{i,j,1}=u_{i,j,\ell}$ and that $a_{i,1}b_{j,1}=a_{i,\ell}b_{j,\ell}$ thus the sum of these is still equal.

Lastly, we show that $\sum_{i=1}^{d+1} c_{i,\ell} = ab$ for all $\ell \in [k+1]$. We know that $c_{i,1} = c_{i,\ell}$ so we show the proof for $\ell = 1$.

$$\begin{split} &\sum_{i=1}^{d+1} c_{i,1} = \sum_{i=1}^{d+1} \left(a_{i,1} b_{i,1} + \sum_{j \neq i} u_{i,j,1} \right) = \\ &\sum_{i=1}^{d+1} \left(a_{i,1} b_{i,1} + \sum_{j < i} \left(a_{i,1} b_{j,1} + r_{i,j} \right) + \sum_{j > i} \left(a_{i,1} b_{j,1} + r_{j,i} \right) \right) = \\ &\sum_{i=1}^{d+1} \left(a_{i,1} b_{i,1} + \sum_{j < i} a_{i,1} b_{j,1} + \sum_{j > i} a_{i,1} b_{j,1} \right) = \\ &\sum_{i=1}^{d+1} a_{i,1} \sum_{j=1}^{d+1} b_{j,1} = b \sum_{i=1}^{d+1} a_{i,1} = ab \end{split}$$

E.2 Passive Security of Algorithm 2

We prove that Algorithm 2 is d-SNI as defined in Section 3. We recall that the proof concerns the creation of a simulator which, given a limited set of shares, is capable of replicating the distribution of the adversary's probed values of the circuit proper. Since Algorithm 2 is given unique and independent uniform random values, it suffices to show that the adversaries probed values are uniformly distributed or directly related to the circuit's inputs.

Theorem 8. Algorithm 2 is d-SNI.

Proof. Take an arbitrary set of d_1 probes on the intermediate variables of Algorithm 2 and d_2 probes on its output such that $d_1 + d_2 \leq d$. We construct a simulator for the adversary's probed values which makes use of at most d_1 shares of the secrets a, b. We classify the internal variables in the following groups where we bundle all duplicated shares.

```
 \begin{array}{ll} (1) \ a_{i} = \{ \, a_{i,\ell} \, | \, \ell \in [k+1] \, \}, \ b_{i} = \{ \, b_{i,\ell} \, | \, \ell \in [k+1] \, \} \\ (2) \ r_{i,j} \\ (3) \ u_{i,j} = \{ \, u_{i,j,\ell} \, | \, \ell \in [k+1] \, \} \\ (4) \ c_{i} = \{ \, c_{i,\ell} \, | \, \ell \in [k+1] \, \} \\ \end{array}
```

We define two sets of indices I and J such that $|I| \leq d_1$, $|J| \leq d_1$ and the probed values can be perfectly simulated given only the knowledge of $\{a_{i,1}\}_{i\in I}$ and $\{b_{j,1}\}_{j\in J}$. The sets are constructed as follows.

- For every probe in group (1) add i to I and to J.
- For every probe in groups (2), (3) add i to I and j to J.
- For every probe in group (4) add i to I and for every probed $u_{i,j}$ or $r_{i,j}$ add j to J.

Since the adversary is allowed to make at most d_1 internal probes, we have $|I| \le d_1$ and $|J| \le d_1$. We now show how the simulator behaves for the internal observed values.

- For each observation as in group (1), by definition of I and J the simulator has access to $a_{i,1}$ and $b_{i,1}$ which are equal to $a_{i,\ell}, b_{i,\ell}$ for $\ell \in [k+1]$. Thus we can perfectly simulate the values.
- For each observation as in group (2), we simulate $r_{i,j}$ as a uniform random variable.
- For each observation as in group (3), the simulator has access to $a_{i,1}$ and $b_{j,1}$, and $r_{i,j}$ can be simulated as a uniform random variable if it was not simulated before. Since $a_{i,1}, b_{j,1}$ is equal to $a_{i,\ell}, b_{j,\ell}$ for $\ell \in [k+1]$ and all $u_{i,j,\ell}$ for $\ell \in [k+1]$ are masked with the same $r_{i,j}$, we can perfectly simulate the $u_{i,j,\ell}$ values.
- For each observation as in group (4), by definition $i \in I, J$. At first we assign a random value to every term $u_{i,j,\ell}$, with $j \in [d+1]$. Then, if one of the terms $u_{i,j,\ell}, u_{j,i,\ell}$ or $r_{i,j}$ was already been probed, since by definition $i \in J$ and $j \in J$ the simulator knows $a_{i,\ell}$ and $b_{j,\ell}$ and can simulate $u_{i,j,\ell}$. Otherwise $r_{i,j}$ is not viewed by any other probe and thus is perfectly simulated as a uniform random value.

We now simulate the outputs $c_{i,\ell}$ using no information from the inputs. We have to take into account the following cases.

- If the attacker has already observed some of the internal values, then the partial sums $u_{i,j,\ell}$ or $a_{i,\ell}b_{i,\ell}$ previously probed are already simulated. As for the remaining terms, we note that by definition of the scheme there always exists one random bit $r_{i,j}$ which does not appear in the computation of any other observed element. Therefore the simulator can assign a random and independent value to $c_{i,\ell}$.
- If the attacker has only observed output shares, then we point out that, following Algorithm 2, each of them is composed by d random bits $r_{i,j}$ and at most one of them can enter in the computation of each other output variable $c_{j,\ell}$. Since the adversary may have previously probed at most d-1 of them, there exist one random bit $r_{i,j}$ which does not appear in the computation of any other observed value. Thus the simulator can assign a random and independent element to $c_{i,\ell}$, completing the proof.

F Combined Security of Algorithm 3

For completeness we show that the refresh and error check gadget (Algorithm 3) is (d, k)-SNINA. The proof follows closely to the one from Theorem 5. We again build a simulator given limited shares which is capable of simulating the probed values and the abort signal even when faults occur and we show that each fault can only one output or abort the algorithm.

Theorem 9. Algorithm 3 is (d, k)-SNINA.

Proof. The proof is split in two parts. In the first part we prove that the adversary who is given both probes and faults can not get an output with more than the injected number of errors of erroneous shares. In the second part we prove that this adversary also can not break the privacy of the scheme.

We take arbitrary inputs and injected randomness. Take arbitrary k_1 errors on each input and k_2 intermediate errors such that $k_1 + k_2 \le k$. We take d_1 arbitrary probes on the intermediate variables and d_2 probes on the output such that $d_1 + d_2 + k_1 + k_2 \le d$.

First, we prove that given the faults and probes, the algorithm does not give an output with more than k_2 erroneous outputs. From the error checking step $a_{i,1}+a_{i,\ell}$ for $i\in [d+1]$ and $\ell\in [k+1]$. We have that all $a_{i,m}=a_{i,\ell}$ for $i\in [d+1]$ and $m,\ell\in [k+1]$. Since the adversary can inject at most k errors, any of the k_1 errors on the input would be detected and the algorithm would abort. We thus assume that $k_1=0$ and the algorithm does not abort. We distinguish two faults.

- (a) A fault on $a_{i,\ell}$ after the error check.
- (b) A fault on $r_{i,\ell}$.

A fault in group (a) only affects one output share. A fault in group (b) affects two output shares, but the output remains a duplicated Boolean sharing of a thus the fault does not affect the correctness of the algorithm. Since the adversary

can inject up to k_2 of these errors, only up to k_2 output shares can be faulty. As a result the correctness of the scheme is guaranteed following the definition of SNINA.

Second, we prove the privacy of the scheme. We classify the internal variables in the following groups.

- (1) $a_{i,\ell}$
- (2) $t_{i,\ell}$
- (3) $r_{i,j}$
- (4) $a_{i,\ell}$

We define a set of indices I such that $|I| \leq d_1 + k_1 + k_2$ and such that the probed values and the abort signal is simulated given only the knowledge of $\{a_{i,1}\}_{i\in I}$. This set is constructed by adding i to I for every probe or fault as in groups (1)-(4). Since the adversary is allowed to make at most d_1 internal probes, k_1 faults on the input and k_2 intermediate faults, we have that $|I| \leq d_1 + k_1 + k_2$. We now show that the simulator can simulate the probed values.

- For each observation as in group (1), since the probed input and the injected errors are given to the simulator, it can perfectly simulate this observation.
- For each observation as in group (2), the simulator has access to $a_{i,1}$ (a priori $a_{i,1} = a_{i,\ell}$). In case there were errors injected in $a_{i,1}$ or $a_{i,\ell}$, the simulator can perfectly simulate this as it has the injected errors.
- For each observation as in group (3), we simulate $r_{i,j}$ as a uniform random variable.
- For each observation as in group (4), by definition $i \in I$. In case the simulator knows the algorithm will abort, it simulates $a_{i,\ell}$ as \bot . We assign a random value to every term $r_{i,j}$ for $j \in [d+1]$. If one of the terms $r_{i,j}$ composing $a_{i,\ell}$ has been probed, it was already assigned a value otherwise we simulate it as a uniform random value. Since the simulator has access to the injected errors and since the creation of the $a_{i,\ell}$ is linear with respect to the $r_{i,j}$, the simulator can perfectly simulate an erroneous $a_{i,\ell}$.

We now simulate the outputs which we denote as $a'_{i,\ell}$. We have to take into account the following cases. Recall that faults are treated as probes.

- In case the simulator knows the abort signal will be flagged, it simulates all $a'_{i,\ell}$ as \perp .
- If the attacker has already observed some of the internal values, then $a_{i,\ell}$ is already given to the simulator. As for the remaining terms, we note that by definition of the scheme there always exists one random bit $r_{i,j}$ which does not appear in the computation of any other observed element. Therefore the simulator can assign a random and independent value to $a'_{i,\ell}$ unless the $a'_{i,\ell}$ was directly faulted then the simulator simulates it as the injected fault.
- If the attacker has only observed output shares we see that, following Algorithm 3, each of the $a'_{i,\ell}$ is composed by d random bits $r_{i,j}$ and at most one of them can enter in the computation of each other output variable $a'_{j,\ell}$.

Since the adversary may have previously probed at most d-1 of them, there exist one random bit $r_{i,j}$ which does not appear in the computation of any other observed value. Thus the simulator can assign a random and independent element to $a'_{i,\ell}$ or as an injected fault, completing the proof.

We then show that we can simulate the abort signal given the inputs $\{a_{i,1}\}_{i\in I}$. Since Algorithm 3 only aborts if an input is faulty and the simulator is given the faulted input, it is clear that we can simulate the abort signal.

As a result, since the probed variables are simulated using only the knowledge of $\{a_{i,1}\}_{i\in I}$ and $|I| \leq d_1 + k_1 + k_2$, Algorithm 3 is (d,k)-SNINA.

G Combined Security of Algorithm 6

We give the proof on the combined security of Algorithm 6.

We start by giving basic lemmas on Shamir's secret sharing scheme, a proof for these can be found in [2]. The first lemma states that up to d points on a random generated polynomial of degree d act as uniform random variables, thus also hiding the intercept of the polynomial.

Lemma 1. [2] For any secret $a \in \mathbb{F}_q$, any set of distinct non-zero elements $\alpha_i \in \mathbb{F}_q$, and any subset $I \subset [n]$ where $|I| = \ell \leq d$, it holds that $\{\{f(\alpha_i)\}_{i \in I}\} \equiv \{U_{\mathbb{F}_q}^{(1)}, ..., U_{\mathbb{F}_q}^{(\ell)}\}$, where f(x) is chosen uniformly at random from $\mathcal{P}^{a,d}$ and $U_{\mathbb{F}_q}^{(1)}$, ..., $U_{\mathbb{F}_q}^{(\ell)}$ are ℓ independent random variables that are uniformly distributed over \mathbb{F}_q . With $\mathcal{P}^{a,d}$, the set of all polynomials of degree d and constant term a.

The second lemma states that for a random bivariate polynomial g of degree d, up to d tuples, $\{g(x,\alpha_i),g(\alpha_i,y)\}$ act as uniform random variables, thus again hiding the intercept of the bivariate polynomial.

Lemma 2. [2] Let $\alpha_i \in \mathbb{F}_q$ be n distinct non-zero values, let $I \subset [n]$ with $|I| \leq d$, and let p_1 and p_2 be two degree-d polynomials over \mathbb{F}_q such that $p_1(\alpha_i) = p_2(\alpha_i)$ for every $i \in I$. Then

$$\left\{ \left\{ \left\{ (i, S_1(x, \alpha_i), S_1(\alpha_i, y)) \right\}_{i \in I} \right\} \equiv \left\{ \left\{ (i, S_2(x, \alpha_i), S_2(\alpha_i, y)) \right\}_{i \in I} \right\} ,$$

where $S_1(x,y)$ and $S_2(x,y)$ are degree-d bivariate polynomials arbitrarily chosen under the constraints that $S_1(0,z) = p_1(z)$ and $S_2(0,z) = p_2(z)$, respectively.

We then state a lemma which tells us if Algorithm 6 aborts when initialised with some errors on the inputs and randomness.

Lemma 3. Algorithm 6 with any set of k_1 faults on each input, a_i, b_i , and any set of k_2 faults on the randomness, $r_{i,j}$, where $k_1 + k_2 \leq k$, aborts or gives the correct output.

We omit the proof for the lemma for the sake of brevity.

We now prove that Algorithm 6 is (d, k)-SNINA as defined in Section 3.2. For brevity we only prove the privacy of the scheme and omit the proof of correctness. We note that Algorithm 6 is also vulnerable by an ineffective fault as seen in the proof.

Theorem 10. Algorithm 6 is (d, k)-SNINA.

Proof. We take arbitrary inputs and randomness and arbitrary k_1 errors on each input and k_2 intermediate errors such that $k_1 + k_2 \le k$. We take d_1 arbitrary probes on the intermediate variables and d_2 probes on the output such that $d_1 + d_2 + k_1 + k_2 \le d$.

We only prove the privacy of the scheme. We classify the internal wires in the following groups.

- (1) a_i, b_i
- (2) $u_{i,j}$
- (3) $t_{1,i,\ell}$
- $(4) t_{2,i,\ell}$
- (5) c_i

We define two sets of indices I and J such that $|I| \leq d_1 + k_1 + k_2$, $|J| \leq d_1 + k_1 + k_2$ and such that the probed values and the abort signal is simulated given only the knowledge of $\{a_i\}_{i\in I}$ and $\{b_i\}_{i\in J}$. The sets are constructed as follows.

- For every probe or fault as in groups (1), (3), (4), (5) add i to I and to J.
- For every probe or fault as in group (2) add i to I and j to J.

For every fault on the input shares add the corresponding i to either I or J. Since the adversary is allowed to make at most d_1 internal probes, k_1 faults on each input and k_2 intermediate faults, we have that $|I| \leq d_1 + k_1 + k_2$ and $|J| \leq d_1 + k_1 + k_2$.

We now show that the simulator can simulate the probed values.

- For each observation as in group (1), since $i \in I, J$ and the simulator is given the injected errors, it can perfectly simulate the probed input wires.
- For each observation as in group (2), the simulator has access to a_i and b_j where $r_{i,j}$ is simulated as a uniform random variable. In case there were errors injected in the a_i , b_j , $r_{i,j}$ or $u_{i,j}$, the simulator can perfectly simulate this as it has the injected errors.
- For each observation as in group (3), by definition $i \in I, J$. First, if one of the addends $u_{i,j}$ has already been probed, since by definition $j \in J$, we can simulate it as in the previous step. We assign a random value to every $u_{i,j}$, with $j \notin J$. Note that every added error e in the $u_{i,j}$ affects $t_{1,i,\ell}$ as either it adds an error e, ea_i or eb_i to $u_{i,j}$. Since the simulator knows the corresponding a_i , b_i and the injected errors, the variable $t_{1,i,\ell}$ can be perfectly simulated
- For each observation as in group (4), the approach is similar to that of the previous step.
- For each observation as in group (5), in case the simulator knows the protocol will abort, it simulates the value c_i as \bot . Otherwise, we assign a random value to every term $u_{i,j}$, with $j \notin J$. If one of the addends $u_{i,j}$ composing c_i has been probed, since by definition $j \in J$, we can simulate it. From the

error detecting properties of Algorithm 6, we know that the shares $u_{i,j}$ are error free. Since the simulator has access to the injected errors and since the creation of the c_i is linear with respect to the $u_{i,j}$, the simulator can perfectly simulate erroneous shares $c_{i,j}$.

We now simulate the output wires c_i . We have to take into account the following cases.

- In case the simulator knows the abort signal will be flagged, it simulates all c_i as \perp .
- In case the attacker has already observed some intermediate values of the output share c_i , then the partial sums $u_{i,j}$ previously probed or faulted were already simulated. As for the remaining terms, we note by Lemma 2 the remaining terms can be simulated as uniform random variables.
- If all partial sums composing c_i have been observed, we use the values previously simulated and add them according to the algorithm. Finally, it remains to simulate a c_i when no partial sum $u_{i,j}$ has been observed. By definition, the $r_{i,j}$ are simulated as random variables, thus c_i is simulated as a random variable.

We go through the possible faults and show the simulator can simulate the abort signal. Since we treat faults as probes and since the simulator is given the location and value of the errors, the simulator knows if the injected faults were trivial or not, i.e., if the injected faults changed the original value. This also holds for when there are multiple faults on the same wire.

- For each fault as in group (1), in case the injected error differs from the original wire value, the simulator aborts the protocol. From Algorithm 6, we see that the algorithm aborts unless all $a_i = 0$ or $b_i = 0$ in which case the simulator fails to simulate the real protocol. However, since the input shares were randomised, the probability for this to occur is $1/|\mathbb{F}_q|^{d+1}$.
- For each fault as in group (2), the simulator goes over all errors on a_i , b_j , $r_{i,j}$ and $u_{i,j}$ and checks if the total error is non-trivial in which case the simulator aborts the protocol.
- For each fault as in groups (3) or (4), in case an error on $t_{1,i,\ell}$ or $t_{2,i,\ell}$ is non-trivial the simulator aborts the protocol.
- For each fault as in group (5), the simulator does not abort.

From the first step of the simulation of the abort signal we see that the simulation fails with a probability of $1/|\mathbb{F}_q|^{d+1}$ for each fault as in group (1). Since the simulator aborts in case such a fault occurs, the overall probability for the simulation to fail is still $1/|\mathbb{F}_q|^{d+1}$ which can be made negligible in d.

Since $|I| \leq d_1 + k_1 + k_2$ and $|J| \leq d_1 + k_1 + k_2$ and since the abort signal and the probed wires are simulated using only the knowledge of $\{a_i\}_{i \in I}$ and $\{b_i\}_{i \in J}$, Algorithm 6 is (d, k)-SNINA.